



Derek Boyko Rich Burg Bob Lange Ryan Nissan Noah Wolf

# **NEWS RELEASE**

# PHILADELPHIA EAGLES 2006 SCHEDULE & RESULTS

► PRESEASON (2-3)							
Day	<u>Date</u>	<u>Opponent</u>	<u>Time</u>				
Sunday	August 6	Oakland (Canton)	L, 10-16				
Thursday	August 10	Cleveland	W, 20-7				
Thursday	August 17	at Baltimore	L, 10-20				
Friday	August 25	Pittsburgh	W, 16-7				
Friday	September 1	at NY Jets	L, 17-20				
► REGULAR	SEASON (10-6)						
Day	Date	Opponent	<u>Time</u>				
Sunday	September 10	at Houston	W, 24-10				
Sunday	September 17	NY Giants	L, 24-30 OT				
Sunday	September 24	at San Francisco	W, 38-24				
Monday	October 2	Green Bay	W, 31-9				
Sunday	October 8	Dallas	W, 38-24				
Sunday	October 15	at New Orleans	L, 24-27				
Sunday	October 22	at Tampa Bay	L, 21-23				
Sunday	October 29	Jacksonville	L, 6-13				
Sunday	November 5	BYE					
Sunday	November 12	Washington	W, 27-3				
Sunday	November 19	Tennessee	L, 13-31				
Sunday	November 26	at Indianapolis	L, 21-45				
Monday	December 4	Carolina	W, 27-24				
Sunday	December 10	at Washington	W, 21-19				
Sunday	December 17	at NY Giants	W, 36-22				
Monday	December 25	at Dallas	W, 23-7				
Sunday	December 31	Atlanta	W, 24-17				
► POSTSEA	SON						
<u>Day</u>	<u>Date</u>	<u>Opponent</u>	<u>Time</u>				
Sunday	January 7	NY Giants	4:30pm				
Divisional Pl	layoff Games		anuary 13-14				
AFC/NFC Ch	AFC/NFC Championship GamesJanuary 21						
Super Bowl 41, Miami, FL (Dolphins Stadium)February 4							
	Bowl, Honolulu, HI (	Aloha Stadium)	.February 10				
(All times Ea	ıstern Time)						

### A LOOK AT THE COACHES

### **HEAD-TO-HEAD**

Andy Reid		Tom Coughlin
87-53 (.621)	Overall Record (pct.)	98-88 (.527)
7-5	Playoff Record	4-5
8th	Year as head coach with team	3rd
8th	Year as NFL head coach	12th

### **Coaching Notables**

- ▶ Reid Has the highest win total and winning percentage of any head coach in Eagles history ... has the 3rd-highest career winning percentage of all active NFL head coaches ... among NFL coaches, is tied for the 2nd-most combined wins (82) since 2000 ... in his 15-year NFL career, his teams have reached the playoffs 12 times (16-10 record)... Reached the 50-win plateau faster than any coach in franchise history (in 81 games), Dick Vermeil did so in 88 games ... has the most playoff wins in team history (7) ... named NFL COY in 2000 and 2002.
- Coughlin A former Giants assistant on their Super Bowl XXV champion squad, returned to New York after nine seasons as the Jaguars head coach in 2004 and has led the Giants to the playoffs in each of the last two seasons.

# NFC WILD CARD GAME SUNDAY, JANUARY 7, 2007 NEW YORK GIANTS (8-8)



A T



### PHILADELPHIA EAGLES (10-6)

LINCOLN FINANCIAL FIELD - 4:30 PM

The 2006 NFC East Champion Eagles square off with a familiar rival, the New York Giants, in a NFC Wild Card contest this Sunday in Philadelphia. The Eagles enter the playoffs riding a five-game winning streak, their longest streak to end a season since 1949 when the team won eight straight and went on to win the NFL Championship. Andy Reid's Eagles have been victorious in their first matchup of each of the five postseasons the team has qualified for.

### **SERIES HIGHLIGHTS**

- ► Regular season series: The Giants lead 78-66-2
- ► Postseason series: The Giants lead 2-0
- ► Current series streak: The Eagles have won one
- ► Eagles at home vs. the Giants: 38-34-1 (38-35-1 overall)
- ► Reid vs. the Giants: 8-8 (8-9 overall)
- ► Reid at home vs. the Giants: 4-4
- Reid vs. Coughlin: 3-4
- ► **Reid at home:** 40-23 (46-25 overall)
- ► **Reid vs. the NFC:** 63-33 (70-37 overall)
- ► Reid vs. current NFC East teams: 31-17 (31-18 overall)
- ► First matchup: 10/15/33, a 56-0 Giants win in NY
- ► Last matchup: 12/17/06, a 38-22 Eagles win in NY
- ► Giants last victory: 9/17/06, a 30-24 Giants win in OT in Phi.
- ► Last postseason matchup: 1/7/o1, a 20-10 Giants win in NY in the NFC Divisional round

### TV & RADIO COVERAGE

### **TELEVISION**

FOX Sports
Play-by-Play: Joe Buck
Color Analyst: Troy Aikman
Sideline Reporter:
Pam Oliver

LOCAL RADIO WYSP-FM (94.1)

Play-by-Play: Merrill Reese Color Analyst: Mike Quick

### **NATIONAL RADIO**

Westwood One
Play-by-Play: Dave Sims
Color Analyst: Bob Trumpy
Sideline Reporter: John Dockery

SPANISH RADIO
Univision Radio
Play-by-Play:
Rafael Hernandez Brito
Color Analyst: Eduardo Martell

### **HOW THEY STACKED UP IN 2006**

HEAD-TO-HEAD						
<b>GIANTS (NFL Rank)</b>		<b>EAGLES (NFL Rank)</b>				
22.2 (11th)	Points Per Game	24.9 (6th)				
325.9 (14th)	Total Offense	381.4 (2nd)				
134.8 (7th)	Rushing Offense	124.0 (11th)				
191.1 (19th)	Passing Offense	257.4 (3rd)				
22.6 (24th)	Points Allowed Per Game	20.5 (t-15th)				
342.4 (25th)	Total Defense	328.1 (15th)				
114.4 (14th)	Rushing Defense	136.4 (26th)				
228.1 (28th)	Passing Defense	191.7 (9th)				
37.9 (t-15th)	3rd Down Offense %	42.1 (8th)				
42.9 (24th)	3rd Down Defense %	37.4 (15th)				
o (t-17th)	Turnover Ratio	+5 (9th)				

### EAGLES RECORDS SET VS. NEW YORK

### **NOTABLE EAGLES RECORDS VS. GIANTS**

- ► Most Yards receiving in a game by an Eagle 237 by Tommy McDonald (12/10/61 vs. Giants)
- ► Longest punt by an Eagle 91 yds. by Randall Cunningham (12/3/89 at Giants)
- Second longest punt by an Eagle 82 yds. by Joe Muha (10/10/48 vs. Giants)
- ► Longest punt return by an Eagle 87 yds. by Vai Sikahema (11/22/92 at Giants)
- ► Second longest punt return by an Eagle 84 yds. by Brian Westbrook (10/19/03 at Giants)
- ► Third longest punt return by an Eagle 81 yds. by Tommy McDonald (10/4/59 vs. Giants)
- ► Most fumbles lost by an Eagles opponent 6 (11/17/68 at Giants) IN A TOTAL OF 148 GAMES AGAINST THE GIANTS...
- ► The Eagles have had 9 300-yard passing performers
- ► The Eagles have had 24 100-yard rushing performers
- ► The Eagles have had 6 150-yard receiving performers

### REMARKABLE RECORDS

Since 2000, Philadelphia owns the NFL's t-2nd-best regular season record (75-37, .670). During that same time span, **Andy Reid** has racked up the t-2nd-most overall wins of any head coach (82).

NFL BEST RECORDS SINCE 2000							
Rank/Team	Record	Win Pct.					
1. Indianapolis	76-36	.679					
2. Philadelphia	75-37	.670					
2. New England	75-37	.670					
4. Pittsburgh	72-39-1	.647					
5. Denver	70-42	.625					

MOST COMBINED WINS SINCE 2000							
Coach	<u>Team</u>	<u>Wins</u>					
Bill Belichick	New England	85					
Andy Reid	Philadelphia	82					
Tony Dungy	TB/Indianapolis	82					
Bill Cowher	Pittsburgh	78					
Mike Shanahan	Denver	71					
Brian Billick	Baltimore	71					
* includes playoffs							

### LOCKED AND LOADED

With the recent signings of LG **Todd Herremans**, DE **Trent Cole**, DT **Mike Patterson** and WR **Reggie Brown** to long-term contract extensions, the Eagles continue to show their penchant for being one of the league's best franchises at locking up their young talent.

Since June, the Eagles have signed the following eight key players to contract extensions: Brown (through 2014), Cole (2013), Patterson (2016), Herremans (2013), G/T **Shawn Andrews** (2015), C **Jamaal Jackson** (2013), FS **Brian Dawkins** (2008), and P **Dirk Johnson** (2011).

### **NOTABLE CONNECTIONS**

- ► TRADING SPACES Eagles SAM LB Dhani Jones was originally a 6th round draft pick of the Giants in 2000. As a Giant, he started 30 games and tallied 269 tackles, 3 sacks and 2 INTs.
- Giants LB **Carlos Emmons** totaled 441 tackles, 5 sacks and 2 INTs in 4 seasons as an Eagle (2000-03).
- Eagles CB **William James** was a third round draft pick of the Giants in 2001 and played for the Giants until 2005.
- OH, CANADA Eagles QB Jeff Garcia was coached by Giants offensive coordinator John Hufnagel when Garcia was a QB for the Calgary Stampeders of the CFL from 1994-96.
- ► JERSEY GUY Eagles TE L.J. Smith was born in New Brunswick, NJ, and attended Highland Park HS. Smith also attended Rutgers.
- ► FORMER EAGLES Giants P Jeff Feagles played for the Eagles from 1990-1993. In that span, he led the NFL in punts downed inside the 20-yard line from 1991-1993. QB Tim Hasselbeck attended training camp with the Eagles in 2002 & 2003. In 2002, was on the Eagles practice squad for one week and then promoted to the active roster and appeared in 2 games.
- ► PHILLY AREA GUYS Giants vice president and general manager Ernie Accorsi was born in Hershey, PA. He worked as a sports writer for the Philadelphia Inquirer and in the athletic department at St. Joseph's University. Giants FB Jim Finn played collegiately at Penn.
- ► COACHES CORNER Giants head coach Tom Coughlin was the Eagles wide receivers coach from 1984 to 1985. Coughlin also coached Eagles defensive assistant/quality control coach Mike Reed at Boston College when Coughlin was the head coach and Reed was a starting CB. Giants secondary/CBs coach Peter Giunta coached TEs/WRs at Lehigh from 1988-90 and later coached DBs for the Eagles from 1991-94. Giants defensive coordinator Tim Lewis was born in Quakertown, PA. Lewis also coached with Eagles WR coach David Culley, from 1996-98, when both were coaches with the Steelers.
- ► <u>MIAMI MEN</u> Eagles DE Jerome McDougle and Giants DE William Joseph played on the same defensive line for the 2001 National Champion Miami Hurricanes. Giants TE Jeremy Shockey was also a member of that team.
- ► <u>MICHIGAN MEN</u> Giants K Jay Feely and Eagles LB **Dhani Jones** were teammates at Michigan.
- ► <u>SCARLET KNIGHTS</u> Eagles TE L.J. Smith and Giants C Shaun O'Hara were teammates at Rutgers.
- WAR EAGLES Eagles CB Rod Hood and Giants LB Reggie Torbor and WR Tim Carter were all teammates at Auburn.

### **WORST TO FIRST**

For the first time in team history, the Eagles climbed out of a last place finish in their division/conference to win it the following year. The Eagles were 6-10 in 2005 and finished in fourth place in the NFC East. The New Orleans Saints also improved from a 3-13, last place record in 2005 to finish in first place this year at 10-6. This is the fourth straight year in which two NFL teams have accomplished that feat in the same season. The only other NFC East team to go from worst to first was the 1997 New York Giants.

The turn-around was made possible as the Eagles concluded the regular season with a five-game winning streak for the first time since 1949, when they finished with eight straight victories. That year, the Eagles went on to win the NFL championship with a 14-0 win over the Los Angeles Rams.

### PLAYER HIGHLIGHTS VS. NEW YORK

### ► K David Akers

12/30/01 – kicked a GW 35-yd FG with 0:07 left in the 4th in a 24-21 win that clinched the Eagles first NFC East Division title since 1988

### ► LB Shawn Barber

9/19/99 - (with Redskins) intercepted a Kent Graham pass and returned it 70 yards for a TD

### ► WR Reggie Brown

11/20/05 – caught 3 passes for 88 yds. and a TD

### ► CB Sheldon Brown

9/12/04 - recorded 7 tackles, a sack and forced a fumble

### ► DE Trent Cole

12/17/06 – intercepted QB Eli Manning and returned it 19 yards for a TD to cap a 36-22 Eagles victory

9/17/06 - posted 2 sacks on QB Eli Manning

11/20/05 – posted 2 sacks on QB Eli Manning in his first NFL start

### ► FS Brian Dawkins

12/17/06 - Had a masterful performance, which earned him NFC defensive POW honors, with 16 tackles, an INT, 2 FFs and 2 KDs

9/17/06 - Turned in an all-around performance with 12 tackles, 3 hurries, 1 KD, and 1FF.

12/11/05 - recorded 14 tackles and an INT

10/3/99 – recorded 10 tackles and forced 2 fumbles

12/7/97 – picked off Giants QB Danny Kanell and returned the ball 64 yds. for his first TD as a pro

### ► LB Omar Gaither

12/17/06 - recorded the first sack of his NFL career

### ► SS Michael Lewis

12/11/05 - recorded 15 tackles and an INT

9/12/04 – notched a career-high 13 solo tackles

### ► WR Donté Stallworth

9/17/06 - caught 5 passes for 81 yards and a TD

9/19/05 - (with Saints) caught 8 passes for 141 yds.

### ► TE L.J. Smith

9/17/06 - caught 7 passes for 111 yards

### ► LB Jeremiah Trotter

12/30/01 - recorded 15 tackles and a sack

10/22/01 - recorded 15 tackles and a key sack on the Giants final possession to seal the Eagles win

### **MUST SEE TV**

In recent years, Eagles games have dominated the local weekly TV ratings. The following are the ratings, share and number of households, in terms of thousands, that tuned in to each game.

### **2006 LOCAL TELEVISION RANKINGS**

	Team	Rating	Share	Household in 1,000's
Week #1	@ Houston	25.1	53	735
Week #2	NY Giants	29.5	60	884
Week #3	@ San Francisco	30.1	50	969
Week #4	Green Bay	32.9	49	969
Week #5	Dallas	39.7	64	1168
Week #6	@ New Orleans	27.9	58	822
Week #7	@ Tampa Bay	30.3	58	906
Week #8	Jacksonville	32.5	59	955
Week #10	Washington	33.2	58	978
Week #11	Tennessee	28.1	53	826
Week #12	@ Indianapolis	23.5	35	692
Week #13	Carolina	29.4	43	863
Week #14	@ Washington	27.5	52	810
Week #15	@ NY Giants	32.8	55	965
Week #16	@ Dallas	26.1	58	768
Week #17	Atlanta	36.3	58	1068

### PRO BOWL PICKING

The Eagles have a proven track record for finding Pro Bowl talent. Since 1996, the Eagles have had 13 of their draft choices earn Pro Bowl selections. Those 13 players have combined to appear in 29 Pro Bowls, both numbers being the most in the NFL over that span.

During that same time span, the Eagles have had six of nine first round draft picks earn a Pro Bowl selection.

### EAGLES FIRST ROUND PICKS TO HAVE BEEN SELECTED TO THE PRO BOWL (players drafted in the first round,

1996-2004)

-770 -00.	7/	
Player (pos.)	Year Drafted	
lermane Mayberry (OG)	* 1996	
William Thomas (LT)	1998	
Donovan McNabb (QB)	1999	
Corey Simon (DT)*	2000	
Lito Sheppard (CB)	2002	
Shawn Andrews (RG)	2004	
* denotes no longer on E	agles roster	
(Maybarry on Saints ID Sir	mon on Colts NEI	

EAGLES DRAFT CHOICES						
TO HAVE BEEN SELECTED TO THE PRO BOWL						
(players drafted by the Eagles, 1996-2004)						
Player (pos.) Year Drafted Pro Bowls						
Brian Dawkins (FS)	1996	6				
Jermane Mayberry (OG)	* 1996	1				
William Thomas (LT)	1998	3				
Jeremiah Trotter (LB)	1998	4				
Allen Rossum (CB/KR)*	1998	1				
Ike Reese (LB)*	1998	1				
Donovan McNabb (QB)	1999	5				
Corey Simon (DT)*	2000	1				
Derrick Burgess (DE)*	2001	2				
Lito Sheppard (CB)	2002	2				
Michael Lewis (S)	2002	1				
Brian Westbrook (RB)	2002	1				
Shawn Andrews (RG) 2004 1 * denotes no longer on Eagles roster						
(Mayberry on Saints IR, Rossum and Resse on Falcons roster, Simon on Colts NFI, Burgess on Raiders roster)						
# - list does not include former Eagles TE Chad Lewis, who						

### MAN ... YOU'VE BEEN HERE A WHILE

signed as a rookie free agent and played in three Pro Bowls

With Allen Iverson now in Denver, the Eagles have the two longest tenured professional athletes in Philadelphia, **Brian Dawkins** (11 years) and **William Thomas** (8). In fact, they have eight of the 12 longest tenured players.

PHILADELPHIA'S	LONGEST	<b>TENURED</b>	PRO ATHLETES			
Player	<u>Team</u>	<u>Years</u>	Joined Team			
<b>Brian Dawkins</b>	Eagles	11	4/20/96			
William Thomas	Eagles	8	4/18/98			
Donovan McNabb	Eagles	7	4/17/98			
David Akers	Eagles	7	8/2/99			
Simon Gagne	Flyers	7	9/9/99			
Jon Runyan	Eagles	6	2/14/00			
Mike Bartrum	Eagles	6	4/17/00			
Pat Burrell	Phillies	6	5/24/00			
Darwin Walker	Eagles	6	9/12/00			
Jimmy Rollins	Phillies	6	9/17/00			
Correll Buckhalter	Eagles	5	4/22/01			
Samuel Dalembert	76ers	5	6/27/01			
Note - Although Jeremiah Trotter is in his 7th season with the Faales he is not						

included in the list because he left for two seasons to play in Washington. Koy Detmer would also have been listed but he was released earlier this season.

Note - Dates for Flyers and Phillies players reflect the day the player joined the major league club.

### THE STAT GEEK'S PAGE

STAT GEEK NOTE OF THE WEEK

## ADVANCED DIVISION

The Eagles have played a division rival in a playoff game six times prior to this week's matchup with the Giants. It has been pointed out that the Eagles are just 1-5 in those games with a five game losing streak. However, it's important to note that the only time the Eagles entered the game as division winners, was the one time that they won and also advanced to the Super Bowl.

	Playoff	Eagles	Division			Regular Se	eason
<u>Year</u>	Result	<u>Finish</u>	Record	<u>Opponent</u>	<u>H/A</u>	Result @ Site	Rec. vs. Opp.
1980	W	1st	6-2	Dallas	Н	W (17-10)	1-1
1981	L	2nd	4-4	NY Giants	Н	L (10-20)	1-1
1990	L	2nd	5-3	Washington	Н	W (28-14)	1-1
1992	L	2nd	6-2	Dallas	Α	L (10-20)	1-1
1995	L	2nd	7-1	Dallas	Α	L (12-34)	1-1
2000	L	2nd	5-3	NY Giants	Α	L (7-24)	0-2
2006	?	1st	5-1	NY Giants	Н	L (24-30)	1-1

It is also important to note that in 5 of the first 6 years the Eagles faced an NFC East opponent in the playoffs, an NFC East team represented the conference in the Super Bowl (the lone exception following the 1981 season).

Number of seasons that Andy Reid has coached in the NFL

### 12

Number of seasons that an Andy Reid coached team has earned a playoff berth (all except his first seasons with the Packers and Eagles (1992 and 1999), and last year in Philadelphia

### 5-0

Eagles record in first round playoff games under Andy Reid

Number of coaches to have lost a Super Bowl but later win one with the same franchise - a list **Andy Reid** is looking to join. The coaches are Hank Stram (Chiefs), Tom Landry (Cowboys), Don Shula (Dolphins), and Bill Cowher (Steelers)

### 50-20

Combined record of Andy Reid's 1999-2006 Eagles teams following the bye through the end of the regular season

Number of playoff games for Jon Runyan since 1999 - more than any other NFL player during that time

Eagles record when the defense scores

Number of players who have played in 13 or more playoff games since 2000 (including this weekends games). Four of those players are on the Eagles roster - David Akers, Brian Dawkins, Jon Runyan and William Thomas.

The other two are Corey Simon and Larry Izzo.

Number of players who have played in the four NFC Championship Games from 2001-04 for the Eagles and remain on the roster - K David Akers, LS Mike Bartrum, FS Brian Dawkins, OB Donovan McNabb, T Jon Runyan, T William Thomas, DT Darwin Walker

Number of wins in an Eagles uniform by FS Brian Dawkins (86 regular season, 7 postseason). That represents the most wins by any player in franchise history

Number of INT returns for TDs by the Eagles this season - Trent Cole (19), Sheldon Brown (70), Michael Lewis (84) and Lito Sheppard (102) have all raced to the end zone with INTs, ironically all three were vs. NFC East foes

### 1

Sack allowed by **Shawn Andrews** in 572 pass plays this season - the fewest among Eagles starting linemen (according to Stats. Inc.)

115 Number of game played by the Eagles with William Thomas and Jon Runyan as the starting offensive tackles. That includes 103 regular season and 12 postseason games since the tandem was paired together in 2000 the most by any active tackle tandem in the NFL

Pro Bowl selections by current drafted Eagles (Brian Dawkins 6, Donovan McNabb 5, Jeremiah Trotter 4, William Thomas 3, Lito Sheppard 2, Shawn Andrews 1, Michael Lewis 1, and Brian Westbrook 1)

Number of players on the Eagles roster whose Eagles career precede head coach Andy Reid's arrival in Philadelphia. Those players are: Brian Dawkins and William **Thomas.** Ieremiah Trotter was an Eagle prior to Reid's tenure but departed and returned again

### 4.7

**Brian Westbrook**'s career average per carry the highest of any running back in Eagles history

### A Nice Place to Be

Once again, the Eagles are sitting on a familiar perch - alone atop the NFC East. The Eagles have held or shared the top spot in the NFC East for 64 of the last 97 weeks of the regular season, dating back to 2001.

In 2001, the Eagles were in first place for 15 of 17 weeks, including the final 12 weeks of the season.

In 2002, the Eagles moved into a tie for first on the second week of the season and did not relinquish the spot for the remaining 16 weeks.

In 2003 after a 0-2 start, the Eagles moved into first place in week 11 and held it for the remaining 7 weeks.

In 2004 on the strength of a franchise record 7-0 start, the Eagles were atop the division for all 17 weeks.

In 2005, they held on to a share of 1st for 4 of the first 7 weeks before falling out of the race completely.

The Eagles were in first place in 2006 fro teh first five weeks of the season and recaptured the top spot again in weeks 16-17.

### **LURIE'S LANDMARKS**

Eagles Chairman **Jeffrey Lurie** is the franchise's all-time winningest owner in terms of regular season win percentage (.570).

EAGLES OWNERSHIPS							
Owners Years Playoffs Reg. Season							
Jeffrey Lurie	1995-pres.	8-7	109-82-1 (.570)				
Norman Braman	1985-94	1-4	86-72-1 (.544)				
Alexis Thompson	1941-48	2-1	38-36-5 (.513)				
James P. Clark	1949-63	2-0	87-91-6 (.489)				
Leonard Tose	1969-84	3-4	96-129-6 (.429)				
Jerry Wolman	1964-68	0-0	28-41-1 (.407)				
Bert Bell/Lud Wray	1933-40	0-0	19-65-3 (.236)				

► DIVISION DOMINANCE - In 2006, Philadelphia captured their 7th NFC East Division title since the NFL-AFL merger in 1970. The Eagles and the New England Patriots have each won their respective divisions five out of the last six years. Prior to that, the last NFL team to accomplish that feat was the Dallas Cowboys, who won five straight division titles from 1992-96.

From 2001-2004, the Eagles captured the NFC East title in four consecutive seasons for the first time in team history, becoming the first team to win the NFC East four straight years since Dallas' stint from 1992-96.

The last team to win a division 4 years in a row was Pittsburgh from 1994-97. The Eagles also became just the 8th team since the NFL went to a 16-game schedule in 1978 to win 4-or-more consecutive division titles.

- ► A SUPER EXPERIENCE With a NFC Championship and an appearance in Super Bowl 39, Lurie became just the second owner in team history to lead a team to the Super Bowl.
- POSTSEASON PROWESS Since 1995, Lurie's first full year as owner of the Eagles, no team has appeared in the postseason more than Philadelphia (eight out of 12 seasons).

From 1999-2004, the Eagles set a franchise record with five straight playoff appearances.

- OUTSTANDING OWNERSHIP With an 8-7 record in the playoffs during Lurie's tenure as owner, the Eagles have won and played in more postseason games than any ownership group in its history.
- ► 100 WINS With a win over the Houston Texans in the 2006 season opener, Jeffrey Lurie registered his 100th regular season win as owner of the Philadelphia Eagles since 1995 (his first full year of ownership).
- ► <u>A NICE RUN</u> With 59 regular season wins from 2000-04, the Eagles completed their most successful five-year stretch ever.

The Eagles won at least 12 games in 3 successive seasons. They joined 5 other squads as the only NFL teams to do so (Oak. 1967-69, Mia. 1983-85, Dal. 1992-95, SF 1996-98, and Denver 1996-98). Only Dallas has done it more than three straight.

The Eagles reached double-digit wins in five consecutive seasons (2000-04). The last team to claim that was the San Francisco 49ers, who did it for 16 straight seasons from 1983-98.

With 13 victories in 2004, the Eagles maintained or improved their win total for an NFL-record 6th straight season (joining Phi. 1939-45, Bal. 1953-59, and GB 1991-97).

### **BIG RED'S MACHINE**

One of the most successful head coaches in recent NFL history, **Andy Reid** entered the 2006 season faced with a challenge he had not seen since his second season with the Eagles, rebounding after a losing campaign. Reid took over a 3-13 club on 1/11/99, and was simply masterful leading the Eagles to a NFC Championship just six seasons later. The Philadelphia fans hoped he could work the same magic he did when he first took over the team. The first part of that equation has been solved. The Eagles captured their 5th NFC East title in six years under Reid in 2006.

Reid knew he had to gather the troops and get everybody on the right course. He began that chore at the beginning of the team's first mini-camp of 2006.

"They were on board," said Reid. "It wasn't something where I had  $\,$ 

to bang on the table or anything."

Once he felt that he had the players focused on the task at hand, he laid out his next course of action.

"Then," he said, "you kind of see how the events go and you make sure you kind of stick to your beliefs and do what got you here. I think that's maybe the O-line-

WIN PCT. AMONG ACTIVE COACHES							
Coach	W	L	Ţ	Pct.			
Joe Gibbs	162	93	0	.635			
Tony Dungy	119	70	0	.630			
Andy Reid	87	53	0	.621			
Bill Cowher	161	99	1	.619			
Mike Shanahan	139	86	0	.618			
Mike Holmgren	158	102	0	.608			
Marty Schottenheimer	205	138	1	.597			
Bill Belichick	122	83	0	.595			
Brian Billick	80	55	0	.593			
Lovie Smith	29	20	0	.592			
*minimum 20 wins							

man in (me). You simplify it and take care of the things you can control and get rid of the things you can't and move on."

During his tenure, Reid has recorded the highest win total and winning percentage in team history as well as the 3rd-highest overall percentage among any active NFL coach through the 2006 season (see chart).

Along the way he has captured 5 division titles in 6 years, including 4 consecutive division titles (2001-04), 4 trips to the NFC Championship game, the most playoff wins (7) in club history and led the team to its first Super Bowl appearance since 1980. He was named NFL coach of the year following the 2000 and 2002 seasons.

### A BIG-PLAY OFFENSE

The Eagles have registered 323 plays of 20-plus yds. since 2002, a total that ranks 2nd in the NFL.

In 2006, the Eagles led the league with 74 "Big Plays." The next highest total was 71 by St. Louis and New Orleans. In 2006,

	THE NFL'S MOST PLAYS					
OF 20	YAR	<u>DS-0</u>	R-MC	RE S	INCE	2002
<u>Team</u>	<u>'02</u>	<b>'</b> 03	<u>'04</u>	<u>'05</u>	<u>'06</u>	<u>Totals</u>
STL	65	71	74	48	71	329
PHI	65	60	67	57	74	323
KC	63	66	70	70	48	317
NO	59	53	67	57	71	307
SD	57	58	64	59	61	299

the Eagles turned in four games with 7-or-more "Big Plays," NYG, SF, GB, and TB.

### THE BIG GUY'S BIG MOMENTS

Already the franchise leader in overall career win percentage (87-53, .621), **Andy Reid** joined Greasy Neale (111) and Dick Vermeil (101) in 2005, as the only Eagles head coaches to have led the team in 100-or-more regular season games.

In the first 100 games of their Eagles coaching careers, Neale and Vermeil had posted 57 and 54 wins respectively. Reid posted 67 wins in his first 100 regular season games.

Reid is also the leader in career regular season win percentage among the three most successful coaches in franchise history.

### **REGULAR SEASON WIN PERCENTAGE**

(among Eagles coaches with 100 games)

<b>HEAD COACH</b>	YEARS	<b>REG. SEASON REC.</b>	PCT.
Andy Reid	1999-2006	80-48	.625
<b>Greasy Neale</b>	1941-50	63-43-5	.594
Dick Vermeil	1976-82	54-47	.535

REID'S CAREER NFL HIGHLIGHTS							
<u>Date</u>	Opp.	Score	W/L	Highlight			
9/12/99	Arz.	24-25	L	First game as NFL head coach			
10/10/99	Dal.	13-10	W	First win as NFL head coach			
11/26/00	at Was.	23-20	W	Clinched first winning season			
12/10/00	at Cle.	35-24	W	Clinched first playoff berth			
12/31/00	TB	21-3	W	First playoff victory			
12/15/03	at Mia.	34-27	W	50th regular season win			
12/5/04	GB	47-17	W	Passed Greasy Neale (66) for			
				most wins in franchise history			
1/23/05	Atl.	27-10	W	NFC Championship win			
2/6/05	NE	21-24	L	First Super Bowl appearance as			
				head coach			
10/2/05	at KC	37-31	W	100th regular season game			
10/23/05	SD	20-17	W	75th win (including playoffs)			
9/10/06	at Hou	24-10	W	125th game (including playoffs)			
11/12/06	vs. Was.	27-3	W	75th regular season win			

### OFFENSIVE EXPLOSION

The Eagles offense was extremely explosive in 2006 and finished the season ranked atop the NFL in numerous categories, ranking 1st in the league in three different offensive categories.

OFFENSIVE RANKINGS IN THE TOP 10				
Category	<u>Total</u>	NFL/NFC		
Yds./Play	6.2	1st/1st		
Yards/First Down Play	7.05	ıst/ıst		
Yards/Catch Avg.	13.3	ıst/ıst		
Total Yards/Game	381.4	2nd/2nd		
Percent had INT'd	1.7	3rd/2nd		
Passing Yards/Game	257.4	3rd/2nd		
Passing Yds./Att.	7.2	3rd/2nd		
Rushing Average	4.8	5th/3rd		
Points/Game	24.9	6th/3rd		
Third Down Efficiency	42.1	8th/3rd		

### THE BIG KID'S BIG SEASON

One year removed from being named as an alternate to the NFC Pro Bowl roster, a season worthy of a seven-year contract extension that will keep him in Philadelphia through 2015, Eagles RG Shawn Andrews was selected as a starter on this year's roster by his peers.



Andrews credits a more slender physique with allowing him to be more of a "mauler" this season. After the sudden death of a childhood friend who was battling weight issues, Andrews learned from what his friend went through and reported to training camp 40 pounds lighter and motivated to keep the weight off.

"I want it to be that when you talk about Shawn Andrews, it's not going to be, 'Oh, he's back up to 380 lbs. again,'" Andrews said earlier this year. "It's going to be, 'Wow, this guy is a phenom. He's [24] years old and he is kicking butt.' It's not something I can ask or tell people to do. It's something that I have to prove."

Prove it he has. After being selected with the 16th overall pick in the 2004 draft by the Eagles, Andrews was the team's opening-day starter that year but suffered a fractured fibula in his right leg in that game. The injury shelved Andrews for his entire rookie season, but since his return in 2005, he has gone on to start all 32 games for the Eagles at RG.

Prior to the 2006 season, an almost prophetic Jeremiah Trotter talked about Andrews' potential, "He'll be in Hawaii. Last year he got first alternate and he wasn't even in shape. So, the way he's working, he'll be crossing the water this year just because of the sheer ability he has and the way he can move guys."

### THE CENTURY CLUB

Not many teams in the NFL can boast the type of offensive tackle tandem the Philadelphia Eagles trot out onto the field each week. Not only are **Jon Runyan** (6-7, 330) and **William Thomas** (6-7, 335) a physically imposing tandem, but they are an extremely reliable and durable pair as well. With the completion of the 2006 season, Runyan and Thomas have started 104 games together as the Eagles offensive tackles.

### **TANDEM TIDBITS**

- ► 100 GAMES When Runyan and Thomas took their spots on the offensive line at Was. (12/10/06) they did so for the 100th time as a duo. In those 100 games, the Eagles compiled a 68-32 record (.680). The duo surpassed former Eagles Jerry Sisemore and Stan Walters (95 starts together) for most games played as a tackle combo in franchise history.
- ► <u>IRON MAN</u> Runyan has started 160 straight games (112 as a member of the Eagles), good for the 4th-longest streak among active NFL players, trailing only Brett Favre of the Packers (237), Will Shields of the Chiefs (223) and Derrick Brooks of the Buccaneers (176).

This week, Runyan prepares to play in his 17th postseason contest since 1999, the most by any player in the NFL in that span.

Said Eagles head coach Andy Reid of Runyan's streak, "Not every one of those games he has felt great. There's a toughness that comes in there and he is one of the tougher guys I have been around. He's mentally strong and the way he plays the game, it's amazing that he has been able to play all those games because he plays reckless football and he is 6'8". There's a lot of area there to hit and hurt."

► STABLE STARTER - Thomas has started all but one game he has been active for in his Eagles career. A member of the Eagles since 1998, Thomas has started 134 games for the Eagles and has only missed nine. He currently ranks 4th on the Eagles all-time list for games played by an offensive lineman.

### THE ULTIMATE WEAPON

RB **Brian Westbrook** is the Eagles "Ultimate Weapon," making plays through the air as well as on the ground. With 1,217 yards rushing and 699 yards receiving in 2006, he not only became the Eagles 7th 1,000-yd. rusher, he also became the first player to rush for 1,000 yds. and receive for 600 yds. Among the 14 1,000-yd. performances in team history, Westbrook's 5.1 yds./carry average was the best by any back to accomplish the feat.

Rec. TDs (among RB's)

Yds./catch (RB's, min. 50) 9.1

Rush avg. (min. 175 att.) 5.1

Rec. Yds. (among RB's) 699

"Brian Westbrook is arguably the best receiver as a tailback in the NFL," wrote ESPN.com NFL writer Len Pasquarelli. "His waterbug quickness in space, where opponents never quite seem to figure out how to cover him, makes him the Eagles most compelling offensive playmaker."

WES

Category
Rec. TDs

Rush avg
Rec. Yds.
Reception
Touchdon
Rushing

ere opponents never	`		,,,
e seem to figure out	Receptions (among RB's	77	3rd/3rd
to cover him, makes	Yds. From Scrim.	1,884	6th/4th
the Eagles most	Touchdowns	11	t-11th/t-4th
pelling offensive	Rushing TDs	7	t-14th/t-6th

### **2006 SEASON HIGHLIGHTS**

- Since becoming a fulltime starter in 2004, has amassed 4,664 yds. from scrimmage in just 40 games, the 6th-highest total in the NFL.
- With 9 career 100-yd. rushing games, ranks 5th in team history. His 6 in 2006 tied for the 3rdmost in a season by an Eagles RB. He was just the 3rd Eagle to rush for 6-or-more 100-yd. games in a season (Ricky Watters had 6 in '96 & Wilbert Montgomery had 6 in '78, 7 in '79 and 8 in '81).
- ► Is the only active NFL player with 15-or-more TDs both rushing and receiving (20 rushing & 18 receiving).
- Finished 2006 with 1,916 total yards from scrimmage, despite missing nearly 2 games of action. Westbrook was deactivated vs. GB (10/2/06) with knee inflammation, while he saw just one series of action in the season finale vs. Atl. (12/31/06) as the Eagles clinched the NFC

YARDS PER TOUCH		_
NFL RUNNING BACKS	(2003-20	06)
Player	<b>Touches</b>	Avg.
1. Brian Westbrook (Phi.)	938	6.0
2. Michael Pittman (TB)	725	5.6
3. Tiki Barber (NYG)	1,517	5.5
4. Larry Johnson (KC)	989	5.3
* minimum of 500 touche	S	
YARDS PER TOUCH IN	NFL (20	06)
<u>Player</u>	<b>Touches</b>	Avg.
1. Brian Westbrook (Phi.)	315	6.0
2. Frank Gore (SF)	340	5.8
2. LaDainian Tomlinson (S	SD) 386	5.8
* minimum of 250 touche	S	

**WESTBROOK'S A LEAGUE LEADER** 

**Total** 

4

NFL/NFC

1st/1st

1st/1st

t-3rd/t-2nd

3rd/3rd

KECEIVING DACKS (2005	2000)
Player	<u>Yards</u>
1. Brian Westbrook (Phi.)	2,350
2. LaDainian Tomlinson (SD)	2,044
3. Tiki Barber (NYG)	2,034
4. Michael Pittman (TB)	1,693
5. Edgerrin James (Arz.)	1,329
Player	<u>TDs</u>
1. Brian Westbrook (Phi.)	18
2. LaDainian Tomlinson (SD)	10
3. Justin Griffith (Atl.)	9
<u>Player</u> R	ecepts.
1. LaDainian Tomlinson (SD)	260
2. Brian Westbrook (Phi.)	248
3. Tiki Barber (NYG)	233
4. Michael Pittman (TB)	199
5. Edgerrin James (Arz.)	184

THE NFL'S TOP

DECEIVING BACKS (2003-2004)

East division title with a Cowboys loss during the 1st quarter. He was 90 yards shy of tying Wilbert Montgomery's team record of 2,006 yds. in 1979. Montgomery did play in all 16 games that year.

### **B-WEST BY THE NUMBERS**

EAGLES CAREER LEA AMONG RUNNING B	EAGLES TOP SEASON TOTALS BY RUNNING BACKS			
Player (year, touches)	Yd./Touch	Player (year, game)	Sc	rim. Yds./Gm.
1. Timmy Brown (1960-67, 1081)	6.5	1. Wilbert Montgomer	y (1981, 1	5) 128.2
2. Brian Westbrook (2002-06, 96	3) 5.9	2. Brian Westbrook (2	006, 14)	127.7
3. Keith Byars (1986-92, 1121)	5.5	3. Wilbert Montgomer	y (1979, 1	16) 125.4
4. Wilbert Montgomery (1977-84,	1731) 5.2	4. Timmy Brown (1965	, 13)	118.7
5. Tom Woodeshick (1963-71, 956	5.0	5. Brian Westbrook (20	004, 13)	116.5
*minimum of 750 touches		Player (year, touches)	<u>Y</u>	ds. Per Touch
Player (years)	Scr. Yds.	1. Timmy Brown (1965	, 208)	7.4
1. Wilbert Montgomery (1977-84)	8,985	2. Brian Westbrook (20	004, 250)	6.1
3. Duce Staley (1997-2003)	7,305	3. Brian Westbrook (20	006, 315)	6.0
5. Timmy Brown (1960-67)	7,049	*minimum of 200 toucl	hes	
2. Steve Van Buren (1944-51)	6,383	Player (years)		Yds./Rush
4. Keith Byars (1986-92)	6,204	1. Brian Westbrook (20	006)	5.1
6. Brian Westbrook (2002-06)	5,888	2. Wilbert Montgomer	y (1981)	4.9
Player (years)	Yds./Rush	3. Wilbert Montgomer	y (1978)	4.7
1. Brian Westbrook (2002-06)	4.7	3. Steve Van Buren (19	48)	4.7
2. Charlie Garner (1994-98)	4.6	*minimum of 175 rushe	25	
3. Wilbert Montgomery (1977-84)	4.5	Player (year)	Yd	s. From Scrim.
4. Steve Van Buren (1944-51)	4.4	1. Wilbert Montgomer	y (1979)	2,006
4. Timmy Brown (1960-67)	4.4	2. Wilbert Montgomer	y (1981)	1,923
*minimum of 750 touches		3. Brian Westbrook (20	006)	1,916
Player (years)	Rush. Yds.	4. Ricky Watters (1996	)	1,855
1. Wilbert Montgomery (1977-84)	2,447	Player (year)		Recepts.
2. Steve Van Buren (1944-51)	5,860	1. Keith Byars (1990)		81
3. Duce Staley (1997-2003)	4,807	2. Brian Westbrook (20	006)	77
4. Ricky Watters (1995-97)	3,794	3. Herschel Walker (19	93)	75
5. Timmy Brown (1960-67)	3,703	4. Brian Westbrook (20	004)	73
6. Brian Westbrook (2002-06)	3,452	Player (year)		Rec. TDs
Player (years)	Yd./Cat.	1. Timmy Brown (1962	)	6
1. Timmy Brown (1960-67)	14.5	1. Brian Westbrook (20	004)	6
2. Brian Westbrook (2002-06)	9.5	3. Timmy Brown (1964	)	5
2. Keith Byars (1986-92)	9.5	3. Skippy Giancanelli (	1953)	5
Player (years)	Rec. TDs	3. Wilbert Montgomer	y (1979)	5
1. Timmy Brown (1960-67)	26	6. Brian Westbrook (20		4
2. Brian Westbrook (2002-06)	18	6. Brian Westbrook (20		4
3. Keith Byars (1986-92)	13	6. Brian Westbrook (20		4
Player (years)	Recepts.	four others tied at 4		
1. Keith Byars (1986-92)	371	ADDITIONAL SEASON 1		
2. Duce Staley (1997-2003)	275	Category	<u>Total</u>	Eagles Rank
3. Wilbert Montgomery (1977-84)		Receiving Yards	699	6th
4. Brian Westbrook (2002-06)	257	Rushing Yards	1217	7th
Player (years)	Rec. Yds.	Receiving Yds./Game	46.6	8th
1. Keith Byars (1986-92)	3,532	Scrimmage TDs	11	t-8th
2. Timmy Brown (1960-67)	3,346			
3. Duce Staley (1997-2003)	2,498	OTHER CARE		
4. Wilbert Montgomery (1977-84)		AMONG A	LL EAG	<u>LES</u>
5. Brian Westbrook (2002-06)	2,436	Category	<u>Total</u>	Eagles Rank
Player (years)	<u>Total TDs</u>	Scrimmage Yards	5888	9th
1. Steve Van Buren (1944-51)	77	Total Touchdowns	40	10th
2. Timmy Brown (1960-67)	62			
3. Wilbert Montgomery (1977-84)				
4. Brian Westbrook (2002-06)	40			
ADDITIONAL CAREER RANKINGS	Foolog Doul			
	Eagles Rank			
Rushing Touchdowns 20	t-6th			
Rushing attempts 736 Touches 993	8th			
Touches 993	8th			

### **WESTBROOK VS. THE NEW YORK GIANTS**

RB **Brian Westbrook** is currently 5-2 as a starter against the New York Giants. His game-by-game stats versus the Giants are listed below.

### **WESTBROOK GAME-BY-GAME PASSING VS. NY GIANTS**

(games listed below are each of Westbrook's starts)

		R	USHII	NG			REC	EIVING	<u> </u>		<u>Scrim</u>
<u>Date</u>	<u>Att</u>	<u>Yds</u>	Avg	Lg	<u>TD</u>	<u>No</u>	<u>Yds</u>	Avg	Lg	<u>TD</u>	Yds.
10/19/03 @	15	67	4.5	18	1	3	11	3.7	6	0	78
11/16/03	9	48	5.3	23	1	5	60	12	29t	2	108
9/12/04	17	119	7	50	0	3	42	14	22	0	161
11/28/04 @	18	74	4.1	12	1	5	53	10.6	34t	1	127
11/20/05 @	16	66	4.1	19	0	4	57	14.3	32	0	131
9/17/06	19	68	3.6	13	1	7	56	8	11	0	124
12/17/06 @	19	97	5.1	28t	2	5	40	8	14	0	137
TOTALS	113	539	4.8	50	6	32	319	10.1	34t	3	858

### WESTBROOK'S TOP GAMES VS. THE GIANTS

Has posted 10 total TDs and 1011 combined net yards in his last 7 games against the Giants

12/17/06 - compiled 137 yards of offense and 2 TDs

9/17/06 - compiled 124 yards of offense and a TD

9/12/04 - posted his first career 100-yd. rushing game (17-119)

11/16/03 – posted 108 yds. of total offense on 14 touches (7.7 avg.) and three TDs (2 rus., 1 rec.)

10/19/03 – scored the game-winning TD as he returned a punt 84 yds. with 1:34 remaining in the contest. The return was the 2nd longest in team history to Vai Sikahema's 87 yarder, also at Giants Stadium

### LITTLE JOHN PLAYS BIG

If you didn't already know, L.J. Smith's first name actually stands for "Little John." It's not necessarily a fitting name for a man that stands 6-foot-3 and weighs almost 260-pounds.

L.J. 3 NOTABLE KANKINGS IN 2000					
Category	<u>Total</u>	NFL/NFC			
Yds./Catch	12.2	7th/4th			
(among TE's min. 45 r	ecept	s.)			
Rec. TDs (among TE's)	5	t-7th/t-5th			
Receptions (among TE's)	50	10th/5th			
Rec. Yds. (among TE's)	611	12th/6th			

LL'S NOTABLE DANKINGS IN 2006

### **SMITH'S 2006 HIGHLIGHTS**

- Caught eight passes of 20-yards-or-more in 2006
- ► Hauled in a career-long 65-yd. recpt. from QB Jeff Garcia at Dal. (12/25/06).
- Converted his first-career two-point conversion on a pass from QB Jeff Garcia, giving the Eagles a 29-22 lead at NYG (12/17/06).
- Posted the 2nd-highest receiving total (111 yds.) of his career vs. NYG (9/17/06). It was the 2nd 100-yd. game of his career. Of his 7 catches, 3 were for 20 yards or more.

### A DYNAMIC DUO

The Eagles starting wide receiver combination of **Donté Stallworth** (19.1) and **Reggie Brown** (17.7) ranked 1st and 6th, respectively, in yards per catch average among players with at least 35 receptions.

NFL YARDS PER CATCH LEADERS					
<u>Player</u>	Yds./Catch	Recepts.			
1. Donté Stallworth (Phi.	) 19.1	38			
2. Bryant Johnson (Ari.)	18.5	40			
3. Joe Horn (NO)	18.4	37			
4. Antonio Bryant (SF)	18.3	40			
5. Nate Washington (Pit.)	) 17.8	35			
6. Reggie Brown (Phi.) (minimum of 35 reception.	<b>17.7</b> s)	46			

### **GARCIA'S GUIDANCE**

QB **Jeff Garcia** was a more than sufficient replacement for injured QB **Donovan McNabb** down the stretch in 2006. In seven games (6 starts), he threw 10 TD passes and only two INTs. Most importantly, he led the Eagles to a 5-1 record and an NFC East division championship.

"You really see his veteran experience come into play," said Eagles head coach Andy Reid. "When you lose a quarterback like Donovan that's not always the case. But in Jeff you've got somebody who steps up and grabs everybody and shakes them a little and says, 'Let's go, we're going to be all right,' and pushes them ahead."

In his first three starts, Garcia posted a 100-plus passer rating (121.0, 105.9, and 115.1), becoming the first Eagles QB, since the NFL merger in 1970, to do so and the first player in the NFL since the Jets Chad Pennington did it in his first four starts in 2002. In all, 7 QBs have accomplished that feat since 1970.

In the second half of the 2006 season, Garcia had the 3rd-best QB rating in the NFL (96.3) and the 2nd-best in the NFC, trailing only Saints QB Drew Brees. In that same span, Garcia threw the least INTS (2) of any QB in the league.

### **GARCIA'S 2006 HIGHLIGHTS**

- ► Accounted for 281 yards of offense, 238 passing and 43 rushing (his most on the ground as an Eagle).
- ► Led the offense on an 8-play, 80-yd. fourth quarter TD drive, culminating in a 19-yd. TD strike to WR Reggie Brown that put the Eagles up for good at NYG (12/17/06). Garcia completed 4 of 4 passes for 63 yards on the drive.
- ► Had a career-best streak of 164 pass attempts without an INT snapped at NYG (12/17/06).
- Passed for 300 yds. for the first time since 10/17/04 vs. Cin. (with Cle.) as he completed 21 of 39 passes for 312 yds. and 3 TDs. In doing so, became the first Eagles QB other than McNabb to throw for 300 yds. since Bobby Hoying in 1997.
- ► In his first NFL start since 12/18/05 vs. Cin. as a member of the Lions, was 19 of 23 passing for 140 yards and 3 TDs. His 82.6% completion percentage was the best of his career.

### SPREADING THE WEALTH

The Eagles offense was not only an explosive offense in 2006, it was also an equal-opportunity offense.

For just the second time in franchise history the Eagles had four receivers with more than 600 receiving yards. The only other time it had occurred was in 1990.

SPREADING IT AROUND						
Diama	2006					
Player	Rec. Yards	Recepts.				
Reggie Brown	816	46				
Donté Stallwort	th 725	38				
Brian Westbroo	k 699	77				
L.J. Smith	611	50				
	1990					
<u>Player</u>	Rec. Yards	Recepts.				
Keith Byars	819	81				
Fred Barnett	721	36				
Keith Jackson	670	50				
Calvin Williams	602	37				

### NOT YOUR REGG-ULAR WORK ETHIC

Now that WR Reggie Brown has settled into his starting role in the Eagles offense, the NFL community is getting a chance to see the hard-nosed work ethic that the Eagles organization saw when they decided to select him in the 2nd round of the 2005 draft with the 35th overall pick. Brown made a living in 2006 picking up the tough yards, converting first downs and outracing defenders with a no-quit style of play.

"He's a real smart kid," said head coach Andy Reid. "He'll work as hard or harder than anybody on this team at what he does. He's hard to tire out. When Jon Gruden had him at the Senior Bowl, that was the thing he told me, 'You can't wear this guy out. He just keeps rolling.' And that's how he is. He just pushes and pushes every play." "I've always been obsessed with working out," said Brown. "I always felt the extra work would do nothing but make me better...When I work out, I work out hard. That's why I like working out alone. There are no distractions.

"I think what makes him a good receiver," said offensive coordinator Marty Mornhinweg. "and what will make him even better as he

BROWN'S NOTABLE RANKINGS IN 2006					
Category	<u>Total</u>	NFL/NFC			
Yds./Catch (min. 35 recept.)	17.7	6th/6th			
Receiving TDs	8	t-10th/t-5th			
Scoring/TDs	9	t-17th/t-9th			

matures in the NFL, is his gut instinct."

### **BROWN'S 2006 HIGHLIGHTS**

- ► Tied a career-high with a 60-yd. recept. at Was. (12/10/06).
- ► Caught 15 passes of 20-or-more yds. and 6 of 40-or-more.
- ► Posted a career high 121 yds. (6 recepts.) at NO (10/15/06). Hauled in a 60-yd. TD pass from McNabb, racing the final 40 yds. while evading multiple Saints defenders for the score. Also pitched in his first career rushing TD. With the two scores became the first Eagles receiver since James Thrash (11/17/02) to record a receiving and a rushing TD in the same game. His 2 TDs also matched a career high for total TDs in a game.
- ► Posted 4 catches for 79 yds., including a 40-yd. flea flicker TD pass in the 4th qtr. from McNabb vs. Dal. (10/8/06).
- ► Notched 5 receptions for 106 yards at SF (9/24/06), the first 100yard receiving day of his career.

### DONTÉ'S EN FUEGO

WR **Donté Stallworth** made a significant impact in the Eagles offense in 2006, utilizing his game-breaking speed and knack for finding the open holes in the defense. Stallworth caught 38 passes for 725 yds. and 5 TDs on the season. He also had 14 receptions of 20-or-more yds. and 4 of 40-or-more.

"People talk about that second gear," said FS Brian Dawkins, "he has that third gear that you can get to and fourth gear if he ever needs to. He definitely has that home run hitting ability at any given time once he is on the field."

### STALLWORTH'S 2006 HIGHLIGHTS

- ► Led NFL in yds./catch average (19.1) among players with at least 35 receptions.
- Registered his 3rd 100-yd. game of the season as he hauled in 4 passes for 111 vds. from Jeff Garcia including a 30-vd. TD and another 51 yarder (vs. Car. 12/4/06).
- Hauled in 6 passes for 139 yds., including an electrifying 84-yd TD vs. Was. (11/12/06). The play was a career long and was the 3rdlongest pass play for the Eagles in 2006.
- ► Stallworth began his Eagles career in the season opener with a 6catch, 141-yd, 1 TD outing at Hou. (9/10/06). His yardage total was the most by an Eagles receiver in his debut with the team and all 6 of his receptions were for 1st downs.

### **GREEN AKERS**

Arguably the best kicker in the game today, David Akers rebounded in 2006 after enduring the most trying season of his career the year before, which was marred by injury. With a team-leading 102 points this year, Akers has extended his streak of seven consecutive seasons leading the Eagles in scoring, a team record. Only Bobby Walston (9) has led an Eagles team in scoring more times

than Akers. In those seven seasons. Akers exceeded the 100-point mark on six occasions. more than any other Eagles player, including five straight seasons from 2000-04. No other Eagle has reached the 100-point plateau more than twice. Akers' only sub-100-point season came in 2005 when he missed four games with a hamstring injury.

### **SEASON HIGHLIGHT**

► Nailed a game-winning 25-yd. FG vs. (12/4/06) with 3:13 remaining in the game. Also tallied 9 points.

### WHERE AKERS RANKS IN EAGLES HISTORY

### **Most Points**

881 Bobby Walston (1951-62) 789 David Akers (1999-pres.)

### **Most Field Goals**

173 David Akers (1999-pres.)

### Most PATs

365 Bobby Walston (1951-62) 270 David Akers (1999-pres.)

### AKERS POSTSEASON STATS THAT MATTER THIS WEEK

	FG/FGA	PCT.	LG
Akers playoff total	17/21	81.0	46
Akers vs. Giants	1/2	50.0	28
Akers vs. NFC East	1/2	50.0	28
Akers at LFF	7/8	87.5	41
Akers at home	11/14	78.6	41
Akers on grass	11/12	91.7	46
Akers outdoors	16/20	80.0	46
*postseasn stats only			

### **AKERS REGULAR SEASON STATS**

Akers vs. Giants Akers at LFF Akers at home Akers vs. NFC Akers vs. NFC East Akers on grass Akers outdoors Akers in January *regular season stats or	FG/FGA 15/26 37/44 94/110 133/163 60/75 88/110 163/196 5/8	PCT. 57.7 84.1 85.5 81.6 80.0 80.0 83.2 62.5	<u>LG</u> 50 57 57 52 52 57 57 49
*regular season stats or	ıty		

### **AKERS' CAREER ACHIEVEMENTS**

- ► Currently ranks t-8th in the NFL all-time with a 81.6 career field goal percentage (173 of 212 atts.)
- ► With 10 50-yd.-plus field goals, holds the team record (Tony Franklin is 2nd with 5)
- ► Owns 3 of the 6 longest FGs in team history (57, 53, 52) and set the club record for consecutive PATs made with 153 (2001-04)
- ► Has nailed 11 game-tying or game-winning FGs with under 5:00 left
- ► Has posted the top 5 consecutive field goal streaks in team history including a string of 17 straight in 2001

### EAGLES POSTSEASON RECORD BOOK

### Most Points, Career 79 Akers (12 games)

### Most Points, Game

- 16 Gary Anderson (12/30/95 vs. Lions) NFC-WC
- 15 Akers (1/19/02 at Bears) NFC-D

### Most Field Goals, Game

- Akers (1/19/02 at Bears) NFC-D
- Luis Zendejas (12/31/88 at Bears) NFC-D

### Most Field Goals, Career 17 Akers (12 games)

### Most PATs, career 28 Akers (12 games)

### **Longest Field Goals**

- Akers (1/27/02 at Rams) NFC-CG
- Akers (1/19/02 at Bears) NFC-D
- Luis Zendejas (12/31/88 at Bears) NFC-D
- Tony Franklin (12/29/79 at Buccaneers) NFC-D
- Akers (1/18/04 vs. Panthers) NFC-CG

### THE SECRETARY OF DEFENSE

After starting the season on a tear, the Eagles defensive unit hit a tough stretch in the middle of 2006. Defensive coordinator Jim Johnson dug into his bag of tricks and rejuvenated his squad late in the season. A major reason the Eagles finished the season with a five-game win streak, was the resurgence of the defensive unit.

<b>DEFENSIVE RANKINGS IN THE TOP 10</b>					
Category Passes Defensed*	Total 124	NFL/NFC 1st/1st			
Yards Lost on Sacks	300	4th/2nd			
Forced Fumbles	18	5th/3rd			
Sacks	40	t-8th/4th			
Interceptions	19	t-8th/4th			
Passing Yards All. 191.7 9th/4th					
Turnover Ratio	+5	9th/4th			
*stat according to NFLGS	SIS.com				

### **IOHNSON'S DEFENSIVE TURNAROUND**

(some key stats that improved over the final five games)

<u>Category</u> <u>Fir</u>	rst 11 games	Final 5 games	<b>Difference</b>
Average Pts. Allowed	23.9	17.8	-6.1 pts.
Average Yds. Rushing	139.5	129.6	-9.9 yds./g
Average Take Aways	1.55	2.4	+.85
Average Defensive TDs	.27 (3)	.4 (2)	+.13

#### POINTS ALLOWED BY THE EAGLES DEFENSE **UNDER JIM JOHNSON** (128 regular season games) **Points Allowed** Games (% of total games) W/L (pct.) 17 or less 62-9 (.873) 71 (55.5) 18-24 29 (22.7) 14-14 (.500) 25-or-more 28 (21.9) 6-22 (.214)

HOW JOHNSON'S DEFENSE RANKS SINCE 2000					
<u>Statistic</u>		NFL rank			
3rd down efficiency	33.8% (532/1571)	2nd			
Red zone TD efficiency	44.1% (136/308)	2nd			
Sacks	305	3rd			
Fewest points allowed	1,957 (17.4 per game)	3rd			
Passer rating	74.9	7th			
Take-aways	212 (114 INT, 98 fumble)	t-8th			

### **KEEPING THINGS POSITIVE**

Since Andy Reid took over the reigns of the the Eagles in 1999, the Eagles currently rank 2nd in the NFL and 1st in the NFC with a +40 cumulative turnover ratio. Since Reid's first season in Philadelphia, the Eagles are 46-11 in games that they have had a +1 ratio or better and 30-4 in games with a +2 ratio or better.

TURNOVER RATIO NFL (1999-pres.)	TURNOVER RATIO NFC (1999-pres.)
+58 Kansas City +41 NY Jets <b>+40 Philadelphia</b> +36 Jacksonville +35 Baltimore +35 New England +35 Tampa Bay	+40 Philadelphia +35 Tampa Bay +11 Seattle +10 Carolina +1 Washington

### ONE HALL OF A PLAYER

It seemed fitting that on the eve of his 11th season in the NFL, in the small Ohio town made famous by the Hall of Fame dedicated to the greats of professional football, on a field adjacent to that mecca, the team announced that FS Brian **Dawkins** will remain an Eagle for at least another



three seasons. Just months later his peers selected him as a starter in his 6th Pro Bowl, his 3rd straight. It will be in Philadelphia that he will continue to prepare his resume, so that one day he will

THE LONGEST TENURED PRO ATHLETE IN PHILADELPHIA Plaver **Year of Service Brian Dawkins** 11th

WHERE DAWKINS RANKS

IN EAGLES HISTORY

FS Bill Bradley (1969-76)

32 FS Brian Dawkins (1996-pres.)

536 Bill Bradley (34, 1969-76) **489 Brian Dawkins** 

CB Herman Edwards (1977-85)

34 CB Eric Allen (1988-94)

Most INT Return Yards

Most INTs

33

join the proud brotherhood of Hall of Famers in Canton.

Many have credited Dawkins with revolutionizing the safety position. Defensive coordinator Jim Johnson has been able to deploy him as a devastating blitzer, a significant force against the toughest of running teams and as one of the best pass defenders to ever roam a secondary as a safety.

tor Jim Johnson using him as a versatile wind-up toy, Dawkins was a catalyst for the makeover of the safety position," said ESPN.com writer Len Pasquarelli. "For years, he was the face of change, the man

(32, 1996-pres.) "With creative defensive coordina-**Most Games Played** Harold Carmichael (1971-83) Chuck Bednarik (1949-62) 159 Randy Logan (1973-83) Brian Dawkins (1996-pres.) 157 157

who most represented the redefinition of a position that had waned

in significance around the NFL."

One great example of how frustrating Dawkins can be for opposing offenses is the number of total interceptions and forced fumbles he has tallied in his career.

With a combined 64 "disruptive plays" (interceptions and forced fumbles), Dawkins has tallied more than any other Eagle since 1982 (when the Eagles began keeping forced fumbles as an official stat).

► Finished 2006 ranked 2nd on the team's all-time list for career INT return yds. (489) and 4th in career INTs (32).

2006 SEASON HIGHLIGHTS

# **Guy Morriss (1973-83) EAGLES DISRUPTIVE PLAYS**

SINCE 1982						
Player	<u>FFs</u>	<u>INTs</u>	<u>Total</u>			
<b>Brian Dawkins (FS)</b>	32	32	64			
Wes Hopkins (FS)	19	30	49			
Troy Vincent (CB)	13	28	41			
Seth Joyner (LB)	22	17	39			
Eric Allen (CB)	4	34	38			

### **RECORD BOOK** Most Games Played, Career

**EAGLES POSTSEASON** 

13 Brian Dawkins

### Most Interceptions, Career Herman Edwards (7 games)

Brian Dawkins (13 games)

### Most Yards INT Return, Career 77 Damon Moore (5 games) 75 Brian Dawkins (13 games)

- ► Has already played in 157 regular season games as an Eagle, a total that ranks him t-4th on the team's all-time list and 2nd among DB's. He has also played in a franchise record 13 postseason contests.
- ► Owns the team record for combined wins as a player (84 regular season; 7 postseason).
- ► Had a masterful performance as he contributed 16 tackles (tying a career-high), an INT, 2 KDs, and forced 2 crucial fumbles at NYG (12/17/06), earning NFC defensive POW honors. His 2nd gtr. INT of OB Eli Manning resulted in a TD and gave the Eagles a 14-7 lead.

### THE LITO SHUFFLE

Although CB **Lito Sheppard** missed three games in 2006 due to a sprained ankle, he provided the Eagles defense with a spark on several occasions. Enough of a spark, that he was selected to his 2nd Pro Bowl in just his 5th year in the league. In 2006 he ranked tied for 7th in the NFL with 6 INTs and was 2nd in the league in INT return yards (157). He



also moved his way up the Eagles all-time list for INT return yards and currently ranks 4th (435). Sheppard has now returned three INTs for TDs tying Joe Scarpati for 2nd on the Eagles all-time list.

### 2006 SEASON HIGHLIGHTS

- His 102-yard INT for a TD against Dallas (10/8/06 - QB Drew Bledsoe) was the longest play in the NFL during the 2006 season.
- ► Set a career-high for INTs in a season, 6, with his 4th quarter INT of Cowboys QB Tony Romo at Dal. (12/25/o6). His six INTs are the most by an Eagle in a season since Troy Vincent had seven in 1999.
- ► Had 3 INTs against Dallas in 2006.
- Hauled in a game-saving INT in the endzone (QB Jake Delhomme) vs. Car. (12/4/06).
- Tied a career high with 2 INTs vs. Dal. (10/8/06), and along the way set an NFL record, becoming the first player in league history with 2 100-yd. INT returns.

# WHERE SHEPPARD RANKS IN EAGLES HISTORY

### **Most INT Return Yards**

536 Bill Bradley (34, 1969-76) 489 Brian Dawkins

- (32, 1996-pres.)
- 482 Eric Allen (34, 1988-94)
- 435 Lito Sheppard (14, 2002-pres.)

### **Longest INT Returns**

104t James Willis intercepted a pass 4 yds. deep in the end zone and returned it 14 yds. before lateralling to Troy Vincent, who ran 90 yds. (11/3/96 at Cowboys - QB Troy Aikman)

102t Lito Sheppard (10/8/06 vs. Cowboys - QB Drew Bledsoe) 101t Lito Sheppard (11/15/04 at Cowboys - QB Vinny Testaverde)

### **Most INTs Returned for TDs**

5 **3** 

3

Eric Allen	
Lito Sheppard	
Joe Scarpati	

Only 10 other players have done it once. His second pick of the game sealed an Eagles win as he raced 102 yds. for the score with 16 seconds left in the game. Sheppard's efforts earned him NFC Defensive POW and AP POW honors.

The 102-yd. return was the 2nd longest in Eagles history. Ironically, the three longest have come against the Cowboys. James Willis and Troy Vincent combined for a 104-yd. return on 11/3/96 and Sheppard had a 101-yd. return on 11/15/04.

### PHILLY'S HISTORICAL SACK ATTACK

Whether it's been Reggie White, Greg Brown, Clyde Simmons, William Fuller, or Hugh Douglas, no team has gotten to the quarterback more than the Eagles. Since 1982, when the sack became an official statistic, the Eagles lead the league in that category. In fact, the defense has been consistent throughout that time ranking among the league leaders in all three decades. Here's a breakdown with the individual leader in each category:

Sack leaders since	1982	Sack leaders (1996	0-99)
Philadelphia	1141	New Orleans	472
(White, 124)		Philadelphia	443
New Orleans	1122	(Simmons, 45)	
Oakland	1065	Kansas City	435
Chicago	1050	Minnesota	427
NY Giants	1036	Pittsburgh	426
Sack leaders (200	0-06)	Sack leaders (198:	2-89)
Miami	308	Chicago	431
Pittsburgh	306	Oakland	406
Philadelphia	305	NY Giants	396
(Douglas, 40)		Philadelphia	393
Baltimore	301	(White, 81)	
New Orleans	290	Washington	392

### THE AXEMAN'S READY TO SWING

Four-time Pro Bowl middle linebacker **Jeremiah Trotter** takes a bluecollar attitude with him to work every day. Despite all the accolades he has garnered over the years in Philadelphia, Trotter knows Pro Bowls, tackles, sacks and interceptions don't keep you in the NFL forever.

"I was in the training room one day and everyone was real quiet and it was early in the morning," remembered Trotter. "You know how it is, it was right before practice and I was trying to liven the guys up. I said, 'Listen, I've been cut before. It ain't a good feeling. You have to be excited to be here and take advantage of the opportunity to get better.' Every chance you can get to be out here, you have to look at it as an opportunity to get better. You don't want to be sitting at home wishing you did something different."

Those are strong words to preach in a locker room full of professional athletes and grown men; words that not many have the credibility to get away with. But, Trotter is one of the few, having averaged over 156 tackles a season as an Eagle since becoming a full-time starter in 1999. One of the toughest players in the NFL, he has battled lingering knee issues to go on to start 114 games over the last 8 seasons.

"I think he has great intensity," said defensive coordinator **Jim Johnson**. "He's always had good intensity, his focus is so much better. I think after last year he just wants to play better and I just see a great focus and much more intensity."

### 2006 SEASON HIGHLIGHTS

- ► Recorded a season-high 16 tackles at NO (10/15/06), the most since 10/24/04 at Cle., and 14 tackles at TB (10/22/0).
- ► Turned in 12 tackles vs. Dal. (10/8/06). Was key in forcing Drew Bledsoe to throw an INT to CB Lito Sheppard in the final second of the game, which he returned 102 yds. for a TD to seal the game.
- Hauled in a deflected pass for an INT vs. NYG (9/17/06), and returned it 17 yds. to the Giants 47 yardline. Also made 10 tackles.

### WHAT GIVES?...NOT MUCH

Since 2001, the Eagles have allowed the lowest point total in the league (349) after turning over the ball. In that span, the Eagles have turned the ball over 150 times, which ranks as the 6th-lowest total in the NFL. Philadelphia's 2.33 points allowed per giveaway since 2001, ranks 2nd in the NFL.

#### THE NFL'S FEWEST POINTS ALLOWED **AFTER A GIVEAWAY SINCE 2001** Points Allowed/ GA (NFL Rk.) Team 2001 2002 2003 2004 2005 2006 Tot. PHI 54 36 100 68 349 2.33 (2nd) 47 44 SD 65 368 2.54 (4th) 39 51 101 40 72 KC 100 44 45 66 66 60 381 2.68 (10th) NYG 65 46 102 389 2.27 (1St) 72 50 54 JAX 70 48 60 72 394 2.92 (23rd)

THE NFL'S FEWEST GIVEAWAYS ALLOWED							
Team	2001	2002	2003	2004	2005	2006	Tot.
JAX	27	15	31	22	17	23	135
NYJ	21	19	20	16	34	25	135
KC	33	15	18	27	23	26	142
SD	29	24	31	18	28	15	145
IND	38	32	20	17	19	19	145
PHI	24	24	22	22	34	24	150
Houston Texans are not included in this list because they did not field a team in 2001							

### DOWN THE STRETCH THEY COME

Andy Reid has engineered one of the most successful teams in the NFL in the second half of the season since 2000.

In the months of November and December, the Eagles are 2nd in the NFL in overall winning percentage (.724) and hold the NFL's best road winning percentage (.742), during that span. Philadelphia also ranks 5th in the NFL since 2000 with a .704 winning percentage at home, as the temperature decreases.

Under Reid, the Eagles have been extremely successful against NFC East foes in November and December. Since 1999, the Eagles are 20-8 against the NFC East and the only team in the division with a winning record in divisional games in those two months.

# NFL BEST OVERALL RECORDS IN NOVEMBER AND DECEMBER SINCE 2000

Rank/Team	Record	Win Pct.
<ol> <li>New England</li> </ol>	43-15	.741
2. Philadelphia	42-16	.724
3. Pittsburgh	40-19-1	.675
4. Baltimore	38-20	.655
5. Green Bay	38-21	.644

# NFL BEST ROAD RECORDS IN NOVEMBER AND DECEMBER SINCE 2000

Win Pct.
.742
.724
.633
.577
.556

# NFL BEST HOME RECORDS IN NOVEMBER AND DECEMBER SINCE 2000

Rank/Team	Record	Win Pct.
1. Kansas City	22-5	.815
2. Baltimore	25-6	.806
3. New England	22-7	.759
4. Green Bay	22-8	.733
5. Philadelphia	19-8	.704

#### NFC EAST RECORDS AGAINST **DIVISIONAL FOES IN NOVEMBER & DECEMBER Under Reid** (1999-Pres.) Record in Nov. Record in Dec. Phi. 20-8 9-5 11-3 NYG 8-8 11-11 3-3 Dal. 11-14 8-9 3-5 Was. 10-19 5-7 Note: Records include only games played between current NFC East teams.

### **ROAD WARRIORS**

The Eagles have the best road record in the NFL since 2000 with a 38-18 regular season mark (39-20 including playoffs).

In 2004, the Eagles tied a team record with nine-straight road victories. Only six teams in the history of the NFL have held longer road win streaks. The Eagles previous club record was set since 2000 as well, from 11/12/00-12/16/01.

THE NFL'S BEST												
REGULAR SEASON ROAD RECORDS SINCE 2000												
Team 2000 2001 2002 2003 2004 2005 2006 Decade (Avg.)												
Phi.	6-2	7-1	5-3	7-1	6-2	2-6	5-3	38-18 (.679)				
Ind.	4-4	3-5	5-3	7-1	5-3	7-1	4-4	35-21 (.625)				
NE	2-6	5-3	4-4	6-2	6-2	5-3	7-1	35-21 (.625)				
Pit.	5-3	6-2	5-3	2-6	7-1	6-2	3-5	34-22 (.607)				
NO	7-1	4-4	5-3	3-5	5-3	2-6	5-2	32-24 (.571)				

### **GET IT WHILE IT'S HOT**

The Eagles offense took on the reputation as being a quick-strike unit during the 2006 season with 11 touchdown drives of less than 1:30 and 23 drives of less than 5 plays and/or 2:30.

THE EAGLES QUICK STRIKE TOU			
(Touchdown drives of less than 5 )	plays and	l/or 2:3	0)
	<u>Plays</u>	Yds.	<u>Time</u>
FALCONS			
Avant 5-yd. pass from Feeley	6	28	1:40
Baskett 89-yd. pass from Feeley GIANTS	1	89	0:19
Westbrook 28-yd. run	3	36	1:32
REDSKINS			
L.J. Smith 10-yd. pass from Garcia <b>CAROLINA</b>	4	31	2:09
R.Brown 40-yd. pass from Garcia	4	73	1:42
Westbrook 8-yd. pass from Garcia COLTS	5	70	1:48
Westbrook 6-yd. run	3	27	1:16
REDSKINS			
Stallworth 84-yd. pass from McNabb	1	84	0:12
Buckhalter 37-yd. fumble recovery <b>BUCCANEERS</b>	4	62	1:59
Westbrook 52-yd. pass from McNabb <b>SAINTS</b>	8	80	2:16
R.Brown 60-yd. pass from McNabb	3	73	1:40
R.Brown 15-yd. run	1	15	0:06
COWBOYS			
R.Brown 40-yd. pass from McNabb	4	76	2:01
Baskett 87-yd. pass from McNabb	1	87	0:12
McNabb 1-yd. run	4	61	1:17
Westbrook 5-yd. run	2	12	0:36
PACKERS			
G.Lewis 30-yd. pass from McNabb	1	44	0:17
G.Lewis 45-yd. pass from McNabb	2	56	0:47
McNabb 6-yd. run	2	6	0:08
Westbrook 8-yd. run	5	80	2:25
Westbrook 71-yd. run	4	89	0:52
Westbrook 4-yd. pass from McNabb GIANTS	4	60	1:41
Stallworth 20-yd. pass from McNabb TEXANS	5	69	2:37
R.Brown 5-yd. pass from McNabb	5	80	0:52

### **BOUNCING BACK**

Since 2000, the Eagles have posted the 2nd-best mark in the NFL of 23-11 (.676) after a regular season defeat.

THE NFL'S BEST TEAMS										
AFTER A LOSS SINCE 2000										
Team Record Pct.										
Denver	28-11	.718								
Philadelphia	23-11	.676								
Baltimore	29-14	.674								
New England	23-12	.657								
Seattle	20-18	.617								

### **INSIDE THE HASHES**

- ► BASKETT BALL WR Hank Baskett helped close out 2006 with a bang with a monster performance in the Eagles 24-17 victory vs. Atl. (12/31/06).
  - Go Deep Young Man In the Eagles week 17 victory over the Falcons, QB A.J. Feeley connected with Baskett on an 89-yard TD, good for the longest pass play of the 2006 NFL season (8th longest in Eagles history). But it doesn't stop there for Baskett. In a game vs. Dal. (10/8/06), Baskett hauled in an 87-yard TD from QB Donovan McNabb, good for the second-longest pass play of 2006. With those two receptions, Baskett became the first Eagle to catch two TDs of 80-yards-or-more in the same season.

<u>Baskett's Big Day</u> - Baskett's big day against the Falcons didn't stop with his 89-yard TD catch. In addition, he grabbed 7 passes for 177 yards, the third-highest total in the NFC in 2006. His 177 receiving yards was the most in a game by an Eagle since Fred Barnett's 187 yards vs. Hou. (10/24/94), and the most by an Eagles rookie since Don Looney caught 14 passes for 180 yards at Was. (12/1/40).

Not Bad...For A Rookie - Baskett became the 2nd rookie in NFL history to post two TD receptions of 85-yards-or-more in a single season. The Packers Billy Howton was the first rookie to accomplish the feat, doing so in 1952. In addition, Baskett's 177 yards are the most in a game by an undrafted rookie WR since the Cowboys James Dixon posted 203 receiving yards at Pho. (11/12/89).

**20/20 Club** - Baskett joined Saints WR Devery Henderson as the only WRs in the NFL (with at least 20 receptions) to average over 20 yards per catch. Baskett averaged 21.1 yards per catch, finishing second to Henderson's mark of 23.3.

- ► THREE'S COMPANY The Eagles had three different QBs (McNabb, Garcia, Feeley) throw for more than 300 yards in a game in 2006. It is just the second time since 1998 that a team has had three different 300-yard passers (2005 Rams Marc Bulger, Jamie Martin, Ryan Fitzpatrick).
- LOVE FOR THE O-LINE The Eagles starting offensive line of LT William Thomas, LG Todd Herremans, C Jamaal Jackson, RG Shawn Andrews and RT Jon Runyan became the 2nd unit in team history to start all 16 games in a season. The 2000 line of LT Thomas, LG John Welbourn, C Bubba Miller, RG Jermane Mayberry and RT Runyan also accomplished that feat.

The line also joined the Dallas Cowboys as the only two offensive line units to start all 16 regular season games in 2006.

In addition, the Eagles offensive line allowed opponents to sack their quarterback just 28 times in 2006, the lowest total by an Eagles O-Line since 1981 when they allowed their QBs to be sacked just 22 times. It was the 6th-lowest sack total allowed in Eagles history since records began being kept of the stat in 1963.

- ► 3.5 MILES OF OFFENSE The Eagles set a team record with 3.5 miles of offense, or in NFL terms, 6,103 total net yards of offense. Their previous best, 5,766 yards, was set in 1980.
- ► <u>BUSY SCOREBOARD OPERATOR</u> The Eagles scored the second most points in team history in 2006, putting 398 points on the board, trailing only the 2002 team who accounted for 415 points. The 398 points were good for 3rd in the NFC in 2006.
- CLOSING IT OUT Both QB Donovan McNabb and QB Jeff Garcia finished 2006 ranked in the top 10 in the NFL in fourth quarter passer rating. McNabb (110.3) ranked 2nd and Garcia (95.9) ranked 8th. The two ranked 1st and 3rd, respectively, in the NFC.
- ► MOVING THE CHAINS The Eagles converted 42.1% (88-for-209) of their third down opportunities in 2006. The 42.1% conversion total was the second best mark by an Eagles team since 1981, when they converted 44.4% (95-for-214) of their chances.

### **INSIDE THE HASHES**

- ► A FEELEY GOOD STORY QB A.J. Feeley closed out 2006 by throwing for a career-high 321 yards vs. Atl. (12/31/06). His 3 TD passes against the Falcons tied a career-high and his 128.5 QB rating set a career-high for games in which he attempted 10-or-more passes.
- ► G-LEW, THE GO-TO GUY Of the 24 catches WR Greg Lewis had in 2006, 20 of them were good for a first down (13 of which came on third down). 83.3% of his catches going for a first down was the highest mark on the team in 2006.
- ► TRENDY TRENT DE Trent Cole finished 2006 ranked t-9th in the NFC in sacks (8.0). He began the season by registering at least a full sack in each of the first three games of the year.

### **Cole's Season Highlights**

- ► Intercepted an errant Eli Manning pass, thanks to pressure from CB **Sheldon Brown**, and returned it 19 yards to cap a 36-22 Eagles victory at NYG (12/17/06). The INT and TD were career firsts for Cole.
- ► Notched 2.0 sacks of Eli Manning vs. NYG (9/17/06). It was the 4th time in 17 career games that Cole had a multi-sack game. Coincidently, all four games came against a QB who was the #1 overall draft choice Eli Manning (2004) twice, David Carr (2002), and Drew Bledsoe (1993).
- ► OMAR'S UNO'S Weeks 13-15 of the Eagles 2006 season became back-to-back-to-back weeks of firsts for Eagles rookie LB Omar Gaither. First, he made his first NFL start at the WILL LB vs. Car. (12/4/06). Then came his first-career interception at Was. (12/10/06) off of QB Jason Campbell. The INT gave the Eagles great field position at the Redskin 31-yard line, and led to the their first score of the day, a 10-yd. TD strike from QB Jeff Garcia to TE L.J. Smith.

To cap off the trio of firsts, Gaither notched the first sack of his NFL career, knocking Giants QB Eli Manning to the Meadowlands turf

for a 12-yd. loss. He became the first Eagles rookie LB since Ray Farmer in 1996 to record a sack.

# ► WALKIN' THE WALK - DT Darwin Walker has quietly been one of the most effective passing rushing defensive tackles in the NFL since 2002, currently ranking 5th in the league in sacks (26.5) since that time.

# NFL'S SACK LEADERS AMONG DT'S SINCE 2002 layer Sack

 Player
 Sacks

 1. Rod Coleman (Atl.)
 44.5

 2. Kevin Williams (Min.)
 31.0

 3. Warren Sapp (Oak.)
 30.0

 4. LaRoi Glover (StL)
 27.0

 5. Darwin Walker (Phi.)
 26.5

- ► TAKING IT THE DISTANCE With S Michael Lewis' 84-yd. INT return in the 2nd quarter at Was. (12/10/06), the Eagles became just the second team in NFL history to have 3 different players record a 70-yd. INT return in the same season. Lewis joined fellow DBs Lito Sheppard (102-yd. INT vs. Dal.) and Sheldon Brown (70-yd. INT vs. Was.) to accomplish the feat. The Eagles joined the Green Bay Packers, who had previously accomplished the feat in 2002 as Kabeer Gbaja-Biamila, Marques Anderson and Darren Sharper each posted 70-yd. INT returns.
- ► SCORE SOME FOR SCHOBEL TE Matt Schobel recorded his first two TDs as an Eagle, in back-to-back weeks, with a 25-yard TD grab from QB Jeff Garcia in the first quarter at Dal. (12/25/06) and a 14-yard TD catch from QB A.J. Feeley in the first quarter vs. Atl. (12/31/06).
- ► BIRD'S FIRST'S S Sean Considine snagged his first INT and recorded the first full sack of his career vs. Atl. (12/31/06). WR Jason Avant caught his first-career TD vs. Atl. (12/31/06).
- ► TWO FOR TWO DE Juqua Thomas tied a career-high for sacks in a game with two vs. Atl. (12/31/06), his first two-sack game as an Eagle. LB Matt McCoy also set a career-high for sacks in a game, by also recording two sacks vs. Atl. (12/31/06).

### **► QUARTERBACKS**

After Donovan McNabb suffered a season-ending knee injury in week 10 vs. Tennessee, the Eagles turned the reigns of their offense over to **Jeff Garcia**, a three-time Pro Bowler, who was added as an insurance policy this past offseason.

Garcia led the Eagles to a 5-1 record in his six starts to conclude the regular season, completing 61.7% (116-188) of his passes for 10 touchdowns and just 2 interceptions. He topped the 100 QB rating mark in three of those starts and was sacked just six times.

In his first start week 11 at Indianapolis, Garcia completed a career-high 82.6% (19-23) of his passes for 140 yards and 2 TDs. A week later, he threw for 312 yards and 3 TDs in a win vs. Carolina, becoming the first Eagle not named McNabb to pass for 300 yards in a game since Bobby Hoying in 1997.

Garcia, 36, flourished in the West Coast offense under Eagles asst. head coach/offensive coordinator Marty Mornhinweg while the two were together in San Francisco. Garcia played five seasons in the CFL before joining the 49ers (1999-2003), Browns (2004), and Lions (2005).

**A.J. Feeley** was re-signed on August 30 after being released by San Diego. A 5th round draft pick of the Eagles in 2001, he spent three seasons in Philadelphia before being traded to Miami in 2004 for a 2nd round draft choice (Reggie Brown). After starting 8 games for the Dolphins in 2004, he was traded to San Diego on October 18, 2005. He engineered four wins in the final five games of the 2002 season for the Eagles when McNabb and Koy Detmer were injured.

In 2006, Feeley saw extensive action in the season finale vs. Atlanta, completing 22 of 33 passes for 321 yards and three touchdowns, including an 89-yarder to Hank Baskett for the longest pass play in the NFL in 2006.

**Koy Detmer** was re-signed by the Eagles on 1/2/07 to serve as the holder on special teams and as a back-up quarterback. Detmer, a 7th round draft pick in 1997, was released by the Eagles prior to the 2006 regular season after a nine-year stint in Philadelphia.

### Injured Reserve:

For the second straight season, **Donovan McNabb** had his season cut short due to injury as he suffered a torn anterior cruciate ligament in his right knee in the 2nd quarter during the team's 10th game vs. Tennessee. He underwent reconstructive surgery by Dr. James Andrews on 11/28. At the time of the injury, McNabb had been near the top of the league's charts in passing yards (2,647), touchdown passes (18), and QB rating (95.5). Along the way, he became the 7th player in NFL history to throw for 20,000 yards and rush for 2,500 more.

In 2005, McNabb's season ended on 11/14 when he aggravated his groin and abdomen vs. Dallas and underwent season-ending surgery on 11/28 by Dr. William Meyers. Prior to that, McNabb battled the effects of a sports hernia since the start of the training camp.

A five-time Pro Bowler, McNabb has led the Eagles to four NFC Championship game appearances and more postseason wins than any other quarterback in team history. In fact, his 12 playoff starts and 7 playoff victories rank 10th and 11th, respectively, in NFL history. Along the way, McNabb has become one of the game's most recognizable superstars.

### ► RUNNING BACKS

One of the most electrifying players in the NFL, **Brian Westbrook** is a major part of the Eagles run and pass game. Since 2003, he has scored 40 touchdowns in 54 regular season games. "He's the ultimate weapon," said McNabb. "And talking to guys from other teams about his speed, playmaking ability, agility, and the misses he creates, just solidifies what I'm talking about."

Despite enduring swelling in his knee during a good portion of the 2006 season, Westbrook put up swollen numbers with 1,916 total yards from scrimmage and a 6.0-yard average per touch (240 rushes for a careerhigh 1,217 yards, 77 catches for 699 yards). Westbrook became the 7th Eagle to top the 1,000-

NFL LEADERS IN												
TOTAL YARDS	FROM S	CRIMN	<u> MAGE</u>									
Player, Team	Yards.	Rush.	Rec.									
S.Jackson, Stl	2334	1528	806									
Tomlinson, SD	2323	1815	508									
L.Johnson, KC	2199	1789	410									
Gore, SF	2180	1695	485									
Barber, NYG	2127	1662	465									
Westbrook, Phi	1916	1217	699									

yard rushing mark and the first since Duce Staley in 2002. His scrimmage yardage total ranked 3rd in club history (behind Wilbert Montgomery's 2,006 in 1979) and was the most by an Eagle since Montgomery's 1,923 yards in 1981. Westbrook led the Eagles with 11 touchdowns (7 rushing and 4 receiving).

In a week 7 loss at Tampa Bay, Westbrook became the 2nd Eagle ever to surpass the 100-yard mark in both rushing and receiving, joining Timmy Brown's performance vs. Pittsburgh in 1964. During weeks 9-11, Westbrook became the first Eagle since Wilbert Montgomery in 1981 to top the 100-yard mark in rushing three consecutive games.

Westbrook earned a Pro Bowl berth in 2004, his first full season as the team's featured back. The Eagles third round pick in 2002, he played collegiately at nearby Villanova where he was one of the NCAA's most decorated players.

No player is happier to be on the field this year than **Correll Buckhalter**. When healthy, he has been a productive back that possesses a good combination of size and speed. He missed three of the previous four seasons with knee injuries.

An explosive and strong runner, **Ryan Moats** was a 3rd round draft choice by the Eagles in 2005. He made the most of his opportunities as a rookie that year with 278 yards and 3 touchdowns on 55 carries (5.1 yards per carry).

A shifty back with great hands, **Reno Mahe** adds depth to the position and has also been a dependable special teams performer since signing with the Eagles as a rookie free agent in 2003. A former WR at BYU, Mahe continues to improve with a tremendous work ethic on and off the field.

A 5th round draft choice in 2004, fullback **Thomas Tapeh** saw limited action as a rookie. In his most extensive action in game 15, he dislocated his hip which sidelined him the entire 2005 season. **Injured Reserve:** 

**Jason Davis**, a rookie free agent in 2006, was a two-year starter at Illinois where he excelled as a receiver out of the backfield. He injured his knee during the preseason and was placed on IR on 8/29.

### **► WIDE RECEIVERS**

A 2005 second round draft pick from Georgia, **Reggie Brown** broke onto the scene in his first NFL campaign, setting the Eagles record for most receptions by a rookie wide receiver with 43. Despite being a full-time starter for just the final nine games of the season, he led all NFL rookies with 571 receiving yards. "With the ball in his hands, Reggie is a guy who can make a couple of guys miss," said McNabb. "He can turn a six-yard route into a play that can go the distance."

In 2006, Brown led the team with 816 receiving yards (17.7 yards per catch) and 8 touchdown catches. He also accounted for one rushing TD. His 46 catches led all Eagles wide receivers. Brown inked a five-year contract extension through 2014 on 11/10/06.

The Eagles acquired **Donté Stallworth** from New Orleans on August 28 for LB Mark Simoneau and a conditional 4th round draft choice in 2007. One of the league's most dangerous deep threats, Stallworth is in his fifth NFL season after being drafted by the Saints with the 13th overall pick in 2002.

Stallworth battled hamstring issues early in the 2006 season, but proved to be productive when on the field. He had 38 catches for 725 yards (19.1 avg.) and five TDs. He has eclipsed the 100-yard receiving mark on three occasions.

A sure-handed receiver and precise route runner, **Greg Lewis** has shown a great deal of progress during his first three NFL seasons, after signing as a rookie free agent in 2003. After making 23 catches in limited action during his first two seasons, he stepped into a starting role in 2005 and posted career highs in receptions (48) and yards (561). Lewis is back in his familiar reserve role in 2006 and contributed 24 catches, 348 yards and two scores.

Hank Baskett was acquired for WR Billy McMullen from Minnesota, who signed him as a rookie free agent out of New Mexico. He earned a roster spot after an impressive preseason. He parlayed that success into the regular season, grabbing 22 passes for 464 yards (21.1 avg.), including a 3-112-1TD performance in a week 5 win vs. Dallas and a 7-177-1TD outing in a win vs. Atl. Baskett hauled in an 87-yard TD grab from McNabb vs. Dallas and a 89-yard TD grab from Feeley vs. Atlanta to become the first Eagle ever to grab two 80-plus-yard scoring grabs in a single season.

Rookie draft pick **Jason Avant** (D4b) finished his career at Michigan ranked 3rd in catches (169 for 2,247 yards and 13 TDs).

### **Injured Reserve:**

Jeremy Bloom (D5a-o6) battled a hamstring injury throughout the preseason and was placed on IR on 8/29. Bloom is a former US Ski Team star and participated in the 2006 Winter Olympics in Italy, placing 6th in the moguls. He was a prolific return man in his two seasons at Colorado (2002-03).

### ► TIGHT ENDS

One of the league's budding stars, **L.J. Smith** posted 50 catches for 611 yards and 5 TDs. The team's 2nd round draft choice out of Rutgers in 2003, Smith shared time during his first two NFL seasons with former Eagle Chad Lewis before earning a starting role a year ago. "He came in with a great work ethic," said Lewis. "And he never shied away from hard work. That's what it takes to be the best."

**Matt Schobel** adds another big target to the Eagles offensive arsenal and a nice compliment to Smith. A third round draft choice of the Bengals in 2002, he spent his first four NFL seasons in Cincinnati. He caught 14 passes for the Eagles in 2006, including two for touchdowns.

### **Injured Reserve:**

Recognized as one of the best long-snappers in the game, **Mike Bartrum** has also provided the Eagles with timely and efficient play as a backup TE. His 11 career receptions have accounted for 6 TDs. He earned NFC Pro Bowl honors for his craft following the 2005 season. Bartrum suffered a season-ending neck injury in game 11 at Indianapolis.

### **► OFFENSIVE LINE**

Over the past few years head coach Andy Reid and general manager Tom Heckert have used several draft choices on offensive linemen to infuse both youth and talent into the unit. At the forefront of that group is Pro Bowl RG **Shawn Andrews**. The Eagles first round draft choice in 2004 rebounded from a fractured fibula in his right leg during his rookie season to become a dominating force at right guard in 2005. "He's a mauler, a road grader," said Fox Sports analyst Bill Maas. "Once he gets his hands and body on you, it's over." Andrews quickly earned a starting role after an eye-popping performance during the 2004 preseason and one-year later was voted as an alternate to the NFC Pro Bowl squad. In 2006, Andrews earned his first berth as a starter on the NFC Pro Bowl squad and inked a seven-year contract extension on 6/12/06 that will keep him in Philadelphia through 2015.

The cornerstones remain **Jon Runyan** and **William Thomas**, who are in their seventh year together as the team's starting tackles. Since 2000, only two pairs of tackles have been together as long (Green Bay's Mark Tauscher and Chad Clifton, and Washington's Chris Samuels and Jon Jansen) but neither has as many regular season or postseason starts together (103 and 12, respectively) as Runyan and Thomas.

Armed with a feisty, on-field mentality, Runyan takes pride in being a physical force each and every time he exits the locker room. At 6-7, 330, his relentless, physical play has trickled down to each of his linemates. "What Jon has brought to the offensive line is that temperament of his," said Reid. "He is going to maul you and beat you up and feel pretty good about doing it. That's been contagious all the way across the line." Runyan, who suited up for the NFC's Pro Bowl squad in 2002, has started 160 straight regular season contests. He signed a three-year contract extension on 3/24/06.

Thomas has made a nice living out of being Donovan McNabb's blindside bodyguard. One of the most accomplished left tackles in team history, he is a three-time Pro Bowl selection and has been a mainstay at LT since being selected in the first round in 1998. Thomas has missed just seven games due to injury during his NFL career, including the last six of the 2005 season with a lower back injury.

A rookie free agent signee from Delaware State in 2003, Jamaal Jackson made the most of his first playing opportunity in the NFL in 2005. Utilizing his big frame and a strong work ethic, Jackson filled in admirably at center for Fraley for the final eight games of the season. Jackson had spent most of his rookie season on the practice squad and all of 2004 on Injured Reserve with a triceps muscle tear. His hard work and bright future resulted in a 7-year contract extension signed on 7/20/06.

A fourth round draft pick in 2005, **Todd Herremans** saw valuable action starting at LT for an injured Thomas during the preseason and in four regular season games. He showed enough promise to allow the Eagles to trade incumbent LG Artis Hicks (to Minnesota on draft day) and put him in as the starter at that position. Herremans inked a five-year contract extension on 12/30 that will keep him in Philadelphia through 2013.

Besides mining Andrews and Herremans, the 2004-06 drafts have provided the Eagles with an infusion of youth and depth on the line. G **Scott Young** (5b, BYU) was added in 2005 and saw time on the 53-man roster but did not play. In the 2006 draft, the Eagles bolstered the talent with T **Winston Justice** (2, USC) and G **Max Jean-Gilles** (4a, Georgia). The Eagles also signed rookie free agent C **Nick Cole** (New Mexico State), who also serves as a fullback on short yardage downs. **Injured Reserve:** 

Rookie free agent T/G **Stefan Rodgers** (Lambuth) went down with a knee injury in the preseason finale at NYJ.

### ► DEFENSIVE LINE

The Eagles upgraded the defensive line position with three key additions during the 2006 offseason. First, they named renowned college defensive line coach **Pete Jenkins** to their staff. Then they added one of the decade's most accomplished defensive ends in **Darren Howard** before selecting imposing DT **Brodrick Bunkley** with the 14th overall pick in the draft. Those additions have paid dividends as the D-line has registered 32 of their 40 sacks.

Howard, who inked a six-year contract with the Eagles on March 13, spent his first six NFL seasons with New Orleans, recording 44.5 sacks for the Saints. "He's a proven double-digit sack guy who can play both outside and inside in pass rush situations," said head coach Andy Reid. In 2006, Howard contibuted 5 sacks, 2 forced fumbles and 2 fumbles recoveries.

**Trent Cole**, a 5th round draft choice in 2005, made a big impression during his rookie season, posting five sacks and earning NFL defensive rookie of the month honors in November. He earned a starting spot by season's end and finished 4th among all NFL rookies in sacks. He has posted four multi-sack games during his young career. Cole's 8 sacks in 2006 led the Eagles. He also returned an interception 19 yards for his first career touchdown to seal a win at NYG. Cole inked a five-year contract extension on 11/6 that will keep him in Philadelphia through 2013.

The Eagles first round pick in 2003, **Jerome McDougle** has battled a lion's share of adversity during his first three seasons in Philadelphia. After two injury-plagued seasons, McDougle missed the entire 2005 campaign after being shot in the abdomen during a robbery attempt on the eve of the opening day of training camp. He participated fully in all offseason workouts and practices, including Pilates and Brazilian Jiu-Jitsu, en route to his return to the playing field

**Juqua Thomas** is in his 2nd season as an Eagle after four seasons with Tennessee. He led the NFL with 4.5 sacks in the preseason and added 6 more in the regular season.

A technically sound player, **Mike Patterson** saw significant action during his rookie campaign and led all Eagles D-linemen with 66 tackles and led all NFL rookie defensive tackles with 3.5 sacks. "He's so explosive," said defensive coordinator Jim Johnson. "He's going to make plays because he's got great quickness and great pad level." Patterson was the Eagles first round draft choice in 2005 after winning back-to-back national championships at USC.

In 2006, Patterson set a team record with a 98-yard fumble return for a touchdown at San Francisco, breaking Joe Lavender's record of 96 yards set in 1974. He also had 1.5 sacks among his 82 tackles. Patterson inked a 7-year contract extension on 11/2/06 that will keep him in Philadelphia through 2016.

Darwin Walker has posted 26.5 sacks since becoming a full-time starter in 2002 and has been a key player in the middle of the defensive line. Walker, who earned his degree in civil engineering, is also a vice president and chief development officer of Pennoni Associates, Inc., a highly successful Philadelphia-based consulting engineering firm. Walker was claimed off waivers from the Cardinals in 2000.

Nicknamed "Truck Driver" by his teammates for his blue collar persona and work ethic, **Sam Rayburn** has been a solid performer over the past three years since signing as a rookie free agent in 2003.

**Bunkley**, the team's first round draft choice in 2006, was a disruptive force for Florida State in 2005, garnering numerous All-America honors with 9 sacks and 25 tackles for a loss.

**LaJuan Ramsey**, a sixth round draft pick of USC in 2006, rounds out the defensive tackle position.

### **Injured Reserve:**

Nicknamed "The Freak" for his combination of speed, power, and intensity, **Jevon Kearse** was acquired by the Eagles on the first day of the free agent signing period in 2004 and went on to lead the team with 7.5 sacks in each of his two seasons in Philadelphia. He has 70 career sacks (including playoffs) and three Pro Bowl selections. His 2006 season came to an end in week 2 after suffering sprains of multiple ligaments in his left knee.

### **► LINEBACKERS**

A powerful middle linebacker with four Pro Bowls on his resume, Jeremiah Trotter continues to be the pulse of the Eagles defense. Trotter is one of four linebackers in team history to earn four or more Pro Bowl selections, joining Chuck Bednarik (8), Maxie Baughan (5), and Bill Bergey (4). A 3rd round draft choice of Philadelphia in 1998, he has averaged over 145 tackles since becoming a full-time starter in 1999. Trotter played for Washington from 2002-03.

In 2006, Trotter led the team with 161 tackles.

**Dhani Jones**, who has patrolled the SAM linebacker spot since signing as an unrestricted free agent from the New York Giants in 2004, has averaged 109 tackles over the last five seasons, including 93 in 2006.

Omar Gaither, a 5th round draft pick from Tennessee, earned a roster spot with a productive preseason and a starting spot at WILL prior to the team's week 12 contest vs. Carolina. In his 2nd career start at Washington (12/10), Gaither posted his first career interception off of Jason Campbell. One week later, he recorded his first career sack (Eli Manning) at NYG.

**Shawn Barber** is back for his second stint in Philadelphia after inking a one-year contract in March. A play-making and cerebral line-backer, he spent the past three seasons in Kansas City after a successful one-year stop with the Eagles in 2002, when he posted 119 tackles and 2 INTs in Jim Johnson's defense.

The Eagles second round draft pick in 2005, **Matt McCoy** earned the starting WILL linebacker to start the season. McCoy was one of the most productive linebackers at San Diego State, finishing his three-year career with 396 tackles, 8 sacks, and 40 TFLs.

**Dedrick Roper** was originally acquired by Philadelphia off of Pittsburgh's practice squad in 2005.

Rookie free agent linebacker **Torrance Daniels** (Harding) was added from the Eagles practice squad on November 21. He became the first product from that Arkansas college to ever see action in a NFL game. **Injured Reserve:** 

Chris Gocong, one of college football's most prolific sack artists at Cal-Poly, was a third round draft pick in 2006. He finished his collegiate career with 42 sacks in 41 games at the Division I-AA level. He suffered a stinger early in training camp and was placed on IR prior to the season opener.

### ► DEFENSIVE BACKS

Six-time Pro Bowl selection **Brian Dawkins** is strong and tough enough to stop the run and fast enough to cover receivers. Dawkins landed a starting role in week 2 of his rookie season in 1996 and has not looked back. His interception total of 32 ranks 4th in team history behind leaders Eric Allen and Bill Bradley (34 each). He emulates his game after his favorite comic book hero, Wolverine of the X-Men, who is known for his animal-keen sense that allows him to track his adversaries with great ease. Dawkins earned a two-year contract extension this summer that will keep him in Philadelphia through 2008.

Dawkins has won 93 games in an Eagles uniform, more than any other player in team history. He had 155 tackles, 4 INTs, 5 forced fumbles, and 1 sack in 2006, en route to earning a starting role on the NFC Pro Bowl squad. He also earned NFC Defensive Player of the Week honors after a 16-tackle, 3 takeaway (2 forced fumbles and 1 INT) performance vs. the Giants on December 17.

Two-time Pro Bowl CB Lito Sheppard is a speedy and fearless defender who has shown a penchant for big plays during his first three years as a starter. He leads the Eagles with 14 INTs over that span,

NFC INTERCEPTION LEADERS											
Player, Team	INT	Yds.	Avg	<u>LG</u>	<u>TD</u>						
W. Harris, SF	8	84	10.5	42	1						
Woodson, GB	8	61	7.6	23t	1						
Sheppard, Phi	6	157	26.2	102t	1						
R. Manning, Chi	5	113	22.6	54t	1						
R. Williams, Dal	5	33	6.6	27	0						
Tillman, Chi.	5	32	6.4	13	0						
	Player, Team W. Harris, SF Woodson, GB <b>Sheppard, Phi</b> R. Manning, Chi R. Williams, Dal	Player, Team INT W. Harris, SF 8 Woodson, GB 8 Sheppard, Phi 6 R. Manning, Chi 5 R. Williams, Dal 5	Player, Team         INT         Yds.           W. Harris, SF         8         84           Woodson, GB         8         61           Sheppard, Phi         6         157           R. Manning, Chi         5         113           R. Williams, Dal         5         33	Player, Team         INT         Yds.         Avg           W. Harris, SF         8         84         10.5           Woodson, GB         8         61         7.6           Sheppard, Phi         6         157         26.2           R. Manning, Chi         5         113         22.6           R. Williams, Dal         5         33         6.6	Player, Team         INT         Yds.         Avg         LG           W. Harris, SF         8         84         10.5         42           Woodson, GB         8         61         7.6         23t           Sheppard, Phi         6         157         26.2         102t           R. Manning, Chi         5         113         22.6         54t           R. Williams, Dal         5         33         6.6         27						

including three returned for scores. Sheppard, the club's first round pick in 2002, is signed through 2011 and earned a Pro Bowl selection in 2004 and 2006.

In 2006, Sheppard returned from a three-game hiatus after suffering an ankle injury in the first quarter of the season opener at Houston, with a two-INT outing vs. Dallas (10/8), including a dramatic, 102-yard INT return for the game-clinching touchdown in the waning seconds. As a result, Sheppard became the first player in NFL history to post two 100-yard-plus interception returns for touchdowns in a career. Sheppard also clinched a game 12 win vs. Carolina by intercepting a Jake Delhomme pass in the end zone with 28 seconds to play in a 27-24 victory. Sheppard's six INTs for 157 return yards (2nd in NFL) helped him earn a berth on the NFC Pro Bowl squad.

One of the most consistent players on defense, **Sheldon Brown** is a proven, versatile cornerback. He led the team with 4 INTs in 2005 and was one of three NFL players to record a TD via a fumble and INT return. "I want to be smash mouth," says Brown, who consistently makes plays vs. the run and the pass. "I don't want to have a uniform without grass stains on it at the end of the day."

Brown intercepted Wash's Mark Brunell in week 10 and returned it 70 yards for a TD.

**Sean Considine** earned a starting role at strong safety early in the 2006 season. He has impressed Eagles coaches from day one of his first mini-camp, possessing good football knowledge as well as a knack for finding the ball. A 4th round pick in 2005, he landed in IR for the latter half of his rookie season with a shoulder injury.

Fellow safety **Michael Lewis** led the Eagles in tackles (402) from 2003-05 and is one of the league's most imposing defensive backs. Lewis earned a Pro Bowl berth in 2004. He was a 2nd round draft choice of Philadelphia in 2002. Lewis scored his first career touchdown in a game 13 win at Washington, intercepting a Jason Campbell pass and returning it 84 yards for a TD.

**Roderick Hood** has been a productive cornerback and special teamer since 2003, when he was signed as a rookie free agent. A former walk-on at Auburn, Hood posted career highs with 3 INTs while filling in for an injured Sheppard in 2005. Hood missed six games with a heel injury in 2006.

**Quintin Mikell** is also a quality reserve safety and proven special teams demon. He was a rookie free agent signing from Boise State in 2003. Mikell led the special teams units with 35 tackles in 2006 and added 26 more on special teams.

Cornerback **Joselio Hanson**, who played with San Francisco in 2004, provides depth at the defensive back spot.

On October 31, the Eagles added CB **William James** (formerly Will Peterson). James was a third round draft choice of the New York Giants in 2001 and played in 51 games (39 starts) for the Giants, recording 199 tackles, 35 passes defensed and 5 interceptions. He was limited to just two games in 2005 due to a back injury and was released on May 26, 2006.

### SPECIAL TEAMS

A three-time Pro Bowl kicker, **David Akers** ranks first on the club's all-time list with 173 field goals and second in points (789). Known for producing in clutch situations, Akers has nailed 11 game-tying or game-winning field goals with 5:00 or less remaining in a game. Akers inked a contract extension last year that will keep him in Philadelphia through 2010.

Now in his fourth season in Philadelphia, **Dirk Johnson** has been a consistent punter for the Eagles. His 38.4 net average in 2005 was the highest by an Eagles punter since 1976. Johnson withstood four trips to the waiver wire before settling into Philadelphia in 2003. Johnson, in fact, earned a six-year contract extension on August 31st that will keep him in Philadelphia through 2011. Both Johnson (sports hernia) and Akers (hamstring) returned from injury-plagued seasons in 2005.

Long snapper **Jon Dorenbos** was signed on 11/29 after **Mike Bartrum** (neck) was placed on Injured Reserve. A four-year pro, Dorenbos saw action with Buffalo and Tennesse. **Koy Detmer** was resigned by the Eagles on 1/2/07 to serve as the holder on special teams, replacing **Dirk Johnson**, who served in that capacity throughout the regular season.

**Reno Mahe** earned All-Pro honors from Pro Football Weekly in 2005 after leading the league with a 12.8 yard punt return average.

The coverage units are led by 2005 special teams MVP Quintin Mikell. He is joined by veterans Sean Considine, Greg Lewis, Dedrick Roper, Joselio Hanson and rookie Omar Gaither.

### 2006 PHILADELPHIA EAGLES DEPTH CHART

							AS	of Jan. 2nd			
OFFENSE											
WR	18	Donté Stallworth	84	Hank Baskett							
LT	72	William Thomas	74	Winston Justice							
LG	79	Todd Herremans	62	Max Jean-Gilles							
C	67	Jamaal Jackson	59	Nick Cole							
RG	73	SHAWN ANDREWS	71	Scott Young							
RT TE	69	Jon Runyan	68	Pat McCoy							
WR	82 86	L.J. Smith	89	Matt Schobel	81	lacan Avant					
FB	38	Reggie Brown Thomas Tapeh	83	Greg Lewis	01	<u>Jason Avant</u>					
RB	36	Brian Westbrook	28	Correll Buckhalter	34	Reno Mahe	23	Ryan Moats			
QB	30 7	Jeff Garcia	10	Koy Detmer	54 14	A.J. Feeley	23	Ryan Moats			
QD	,	jen dareia	10	Roy Detiller	-4	7 rectey					
DEFE	NSE										
LDE	90	Darren Howard	95	Jerome McDougle							
LDT	98	Mike Patterson	91	Sam Rayburn	77	LaJuan Ramsey					
RDT	97	Darwin Walker	<sub>7</sub> 8	Brodrick Bunkley	,,						
RDE	58	Trent Cole	, 75	Juqua Thomas							
WILL	96	Omar Gaither	51	Matt McCoy	56	Shawn Barber	50	Torrance Daniels			
MLB	54	Jeremiah Trotter	96	Omar Gaither							
SAM	55	Dhani Jones	53	Dedrick Roper							
LCB	26	Lito Sheppard	29	Roderick Hood	21	William James					
RCB	24	Sheldon Brown	22	Joselio Hanson							
SS	37	Sean Considine	32	Michael Lewis							
FS	20	BRIAN DAWKINS	27	Quintin Mikell							
CDEC	IAL TI	EVWC									
P	.IAL II	Dirk Johnson									
K	2	David Akers									
H	10	Koy Detmer	8	Dirk Johnson	89	Matt Schobel					
PR	34	Reno Mahe	36	Brian Westbrook	~ )						
KOR	34	Reno Mahe	23	Ryan Moats							
LS	46	Jon Dorenbos	90	Darren Howard							
			-								
		ookies and first-year play		[player] - injured							
Bold -	Bold - denotes 2006 Pro Bowl selections Bold & Caps - denotes 2006 Pro Bowl starter										

### **INJURED RESERVE:**

WR Jeremy Bloom (hamstring) 8/29 DE Jevon Kearse (knee) 9/19 FB Jason Davis (knee) 8/29 QB Donovan McNabb (knee) 11/21 LB Chris Gocong (stinger) 9/2 TE/LS Mike Bartrum (neck) 11/29

T Stefan Rodgers (knee) 9/2

COACHING STAFF
Andy ReidExecutive VP of football operations/head coach
Marty Mornhinwegassistant head coach/offensive coordinator
Jim Johnsondefensive coordinator
John Harbaughspecial teams coordinator
Juan Castillooffensive line
David Culleywide receivers
Pete Jenkinsdefensive line
Sean McDermottsecondary/safeties
Tom Melvintight ends
Mike Reeddefensive asst./quality control
Rory Segrestspecial teams quality control
Bill Shueyoffensive asst./quality control
Pat Shurmurquarterbacks
Steve Spagnuololinebackers
Trent Walterssecondary
Ted Williamsrunning backs
Mike Wolfstrength and conditioning

PRONUNCIATIO	N GUIDE
Correll Buckhalter	core-ELL
Sean Considine	CON-sih-dine
Max Jean-Gilles	gene-GILL-iss
Chris Gocong	GO-kong
Joselio Hanson	
Todd Herremans	
Dhani Jones	duh-HA-nee
Reno Mahe	
Quintin Mikell	MICHAEL
Matt Schobel	
Steve Spagnuolo	spag-NO-low
Thomas Tapeh	
Juqua Thomas	

## 2006 PHILADELPHIA EAGLES ALPHABETICAL ROSTER

as of lawyers and the state of									
as of January 2, 2007 NO NAME	POS	НТ	WT DOB	NF AGE		COLLEGE	HOMETOWN	How Acq.	
2 Akers, David	K	5-10	20012/09/74	32	8	Louisville	Lexington, Ky.	FA-99	
P 73 Andrews, Shawn	G/T	6-4	34012/25/82	24	3	Arkansas	Camden, Ark.	D1-04	
81 Avant, Jason	WR	6-0	212 4/20/83	23	Ŕ	Michigan	Chicago, Il.	D4b-06	
56 Barber, Shawn	LB	6-2	240 1/14/75	31	9	Richmond	Richmond, Va.	FA-KC-06	
84 Baskett, Hank	WR	6-4	220 9/04/82	24	R		Clovis, NM	T-Min-o6	
86 Brown, Reggie	WR	6-1	197 1/13/81	25	2	O	Carrollton, Ga.	D2a-05	
<ul><li>24 Brown, Sheldon</li><li>28 Buckhalter, Correll</li></ul>	CB RB	5-10 6-0	200 3/19/79 217 10/06/78	27 28	5 6	South Carolina Nebraska	Ft. Lawn, SC Collins, Ms.	D2b-02 D4-01	
78 Bunkley, Brodrick	DT	6-2	306 11/23/83	23	R	Florida State	Tampa, Fl.	D4-01 D1-06	
59 Cole, Nick	Č.	6-0	350 7/28/84	22	R	New Mexico State	Lawton, Ok.	FA-06	
58 Cole, Trent	LB/DE	6-3	27010/05/82	24	2	Cincinnati	Xenia, Óh.	D5a-05	
37 Considine, Sean	S	6-0	212 10/28/81	25	2		Byron, Il.	D4a-05	
50 Daniels, Torrance	LB	6-3	248 12/27/81	25		Harding	Clarendon, Ark.	FA-06	
P 20 Dawkins, Brian	FS	6-0	210 10/13/73	33		Clemson	Jacksonville, Fl.	D2b-96	
10 Detmer, Koy 46 Dorenbos, Jon	QB LS	6-1 6-0	195 7/05/73 250 7/21/80	33		Colorado Texas-El Paso	San Antonio, Tx. Garden Grove, Ca.	D7a-97 FA-06	
46 Dorenbos, Jon 14 Feeley, A.J.	QB	6-3	220 5/16/77	26 29	4 6	Oregon	Ontario, Or.	FA-06	
96 Gaither, Omar	LB	6-1	235 3/18/84	22	R	Tennessee	Charlotte, NC	D5b-06	
7 Garcia, Jeff	QB	6-1	200 2/24/70	36	8	San Jose State	Gilroy, Ca.	FA-Det-o6	
22 Hanson, Joselio	CB	5-9	170 8/13/81	25	2	Texas Tech	Playa Del Rey, Ca.	FA-06	
79 Herremans, Todd	G/T	6-6	321 10/13/82	24		Saginaw Valley St.	Ravenna, Mi.	D4b-05	
29 Hood, Roderick	CB	5-11	196 10/03/81	25		Auburn	Columbus, Ga.	FA-03	
90 Howard, Darren	DE	6-3	275 11/19/76	30	7	Kansas State	St. Petersburg, Fl.	FA-NO-06	
67 Jackson, Jamaal	C	6-4	330 5/08/80	26	3	Delaware State	Miami, Fl.	FA-03	
21 James, William 62 Jean-Gilles, Max	CB G	6-0 6-3	200 6/15/79 358 11/19/83	27	6 R	Western Illinois Georgia	Uniontown, Pa. Miami, Fl.	FA-06 D4a-06	
8 Johnson, Dirk	P	6-0	205 6/01/75	23 31	4	Northern Colorado	Montrose, Co.	FA-03	
55 Jones, Dhani	LB	6-1	240 2/22/78	28	7	Michigan	Potomac, Md.	FA-NYG-04	
74 Justice, Winston	T	6-6	320 9/14/84	22		USC	Long Beach, Ca.	D2-06	
83 Lewis, Greg	WR	6-0	180 2/12/80	26	4	Illinois	Matteson, Il.	FA-03	
32 Lewis, Michael	SS	6-1	222 4/29/80	26	5	Colorado	Richmond, Tx.	D2a-02	
34 Mahe, Reno	RB	5-10	212 6/03/80	26	4	Brigham Young	Salt Lake City, Ut.	FA-03	
51 McCoy, Matt	LB	5-11	230 10/14/82	24	2	0	Tustin, Ca.	D2b-05	
68 McCoy, Pat 95 McDougle, Jerome	T DE	6-5	328 12/14/80	26	R	West Texas Miami	Fairfield, Ca. Pompano Beach, Fl.	FA-06	
95 McDougle, Jerome 27 Mikell, Quintin	S	6-2 5-10	264 12/15/78 206 9/16/80	28 26	4	Boise State	Eugene, Or.	D1-03 FA-03	
23 Moats, Ryan	RB	5-8	210 12/17/82	24	2		Dallas, Tx.	D3-05	
98 Patterson, Mike	DT	6-0	292 9/01/83	23	2		Los Alamitos, Ca.	D1-05	
77 Ramsey, LaJuan	DT	6-3	291 3/19/84	22	R	USC	Compton, Ca.	D6-06	
91 Rayburn, Sam	DT	6-3	30310/20/80	26	4	Tulsa	Chickasha, Ok.	FA-03	
53 Roper, Dedrick	LB	6-2	245 7/31/81	25	2	Northwood	Milpitas, Ca.	FA-05	
69 Runyan, Jon	T	6-7	330 11/27/73	33	11	o o	Flint, Mi.	FA-Ten-oo	
89 Schobel, Matt P 26 Sheppard, Lito	TE CB	6-5	255 11/04/78	28	5	TCU Florida	Columbus, Tx. Jacksonville, Fl.	FA-Cin-o6 D1-02	
82 Smith, L.J.	TE	5-10 6-3	194 4/08/81 258 5/13/80	25 26	5	Rutgers	Highland Park, NJ	D1-02 D2-03	
18 Stallworth, Donté	WR	6-0	196 11/10/80	26	5	Tennessee	Sacramento, Ca.	T-NO-06	
38 Tapeh, Thomas	FB	6-1	243 3/28/80	26	3	Minnesota	St. Paul, Mn.	D5-04	
75 Thomas, Juqua	DE	6-2	250 5/15/78	28	6	Oklahoma State	Houston, Tx.	FÁ-05	
72 Thomas, William	T	6-7	335 11/20/74	32	9		Deland, Fl.	D1-98	
54 Trotter, Jeremiah	LB	6-1	262 1/20/77	29	-	Stephen F. Austin	Hooks, Tx.	FA-04	
97 Walker, Darwin	DT	6-3	294 6/15/77	29	7	Tennessee	Walterboro, SC	W-Arz-oo	
36 Westbrook, Brian 71 Young, Scott	RB G	5-8 6-4	203 9/02/79	27	5 2	Villanova BYU	Ft. Washington, Md. Salt Lake City, Ut.	D3-02	
Injured Reserve	u	6-4	312 7/15/81	25	2	טוט	Jall Lake City, Ut.	D5b-05	
88 Bartrum, Mike	TE/LS	6-4	245 6/23/70	36	13	Marshall	Pomeroy, Oh.	FA-oo	
11 Bloom, Jeremy	WR	5-9	180 4/02/82	24	_	Colorado	Loveland, Co.	D5a-06	
42 Davis, Jason	FB	5-10	240 11/02/83	23		Illinois	St. Louis, Mo.	FA-06	
57 Gocong, Chris	LB	6-2	263 11/16/83	23		Cal Poly	Carpinteria, Ca.	D3-06	
93 Kearse, Jevon	DE	6-4	265 9/03/76	30		Florida	Ft. Myers, Fl.	FA-Ten-04	
5 McNabb, Donovan	QB	6-2	240 11/25/76	30		Syracuse	Chicago, Il.	D1-99	
64 Rodgers, Stefan	T	6-3	304 11/03/81	25	1	Lambuth	North Little Rock, Ar.	FA-06	
Practice Squad 25 Fox, Dustin	СВ	5-11	20010/08/82	24	2	Ohio State	Canton, Oh.	FA-06	
19 Gasperson, Michael		5-11 6-4	220 6/10/82	24 24		San Diego	Monterey, Ca.	FA-05	
63 Harvey, Jasper	C	6-3	305 4/08/83	23		San Diego State	New Orleans, La.	FA-06	
4 Jacobs, Omar	QВ	6-4	224 3/03/84	22	_	Bowling Green	Delray Beach, Fl.	FA-06	
76 Mohr, Christian	DE	6-5	265 4/05/80	26	1	None	Aachen, Germany	FA-06	
52 Richmond, Greg	LB	6-1	235 7/15/81	25		Oklahoma State	Oklahoma City, Ok.	FA-04	
13 Sampy, Bill	WR	5-11	192 5/10/83	23		Louisiana Lafayette	Carencro, La	FA-06	
49 Tuiasosopo, Zach	FB	6-2 6-6	245 12/19/81	25	_	Washington	Woodinville, Wa.	FA-06	
85 Vickers, Lee P - denotes 2006 Pro Bowl s	TE	6-6 • <b>D</b> - da	270 3/13/81	25 Bowl		North Alabama	Athens, Ga.	FA-06	
i - denotes 2000 FIU DUWLS	CICCIOII	, i - ut		ואאטם	sidil	ici			

## 2006 PHILADELPHIA EAGLES NUMERICAL ROSTER

as of lanuary 2, 2007 NFL									
as of January 2, 2007 <b>NO NAME</b>	POS	HT	WT DOB	AGE E		COLLEGE	HOMETOWN	How Acq.	'05 GP/GS/IA
2 David Akers	K	5-10	20012/09/74	32	8	Louisville	Lexington, Ky.	FA-99	16/0
7 Jeff Garcia	QB	6-1	200 2/24/70	36	8	San Jose State	Gilroy, Ca.	FA-Det-o6	8/6
8 Dirk Johnson	P	6-0	205 6/01/75	31	4	Northern Colorado	Montrose, Co.	FA-03	16/0
10 Koy Detmer	QB	6-1	195 7/05/73	33	10	Colorado	San Antonio, Tx.	D7a-97	- / - /
14 A.J. Feeley	QB	6-3	220 5/16/77	29	6	Oregon	Ontario, Or.	FA-06	2/0/11
18 Donté Stallworth  P 20 Brian Dawkins	WR FS	6-0 6-0	196 11/10/80 210 10/13/73	26	5 11	Tennessee Clemson	Sacramento, Ca. Jacksonville, Fl.	T-NO-06 D2b-96	12/11/4 16/16
21 William James	CB	6-0	200 6/15/79	33 27	6	Western Illinois	Uniontown, Pa.	FA-06	3/0/5
22 Joselio Hanson	CB	5-9	170 8/13/81	27 25	2	Texas Tech	Playa Del Rey, Ca.	FA-06	16/1
23 Ryan Moats	RB	5-8	210 12/17/82	24	2	Louisiana Tech	Dallas, Tx.	D3-05	8/0/8
24 Sheldon Brown	CB	5-10	200 3/19/79	27	5	South Carolina	Ft. Lawn, SC	D2b-02	16/16
P 26 Lito Sheppard	CB	5-10	194 4/08/81	25	5	Florida	Jacksonville, Fl.	D1-02	13/13/3
27 Quintin Mikell	S	5-10	206 9/16/80	26	4	Boise State	Eugene, Or.	FA-o3	16/1
28 Correll Buckhalter	RB	6-0	217 10/06/78	28	6	Nebraska	Collins, Ms.	D4-01	16/1
29 Roderick Hood	CB	5-11	196 10/03/81	25	4	Auburn	Columbus, Ga.	FA-03	10/5/6
32 Michael Lewis 34 Reno Mahe	SS RB	6-1	222 4/29/80	26	5	Colorado	Richmond, Tx.	D2a-02	14/6/2
34 Reno Mahe 36 Brian Westbrook	RB	5-10 5-8	212 6/03/80 203 9/02/79	26 27	4 5	Brigham Young Villanova	Salt Lake City, Ut. Ft. Washington, Md.	FA-03 D3-02	12/1/3 15/14/1
37 Sean Considine	S	6-0	212 10/28/81	27 25	2	lowa	Byron, Il.	D3-02 D4a-05	16/9
38 Thomas Tapeh	FB	6-1	243 3/28/80	26	3	Minnesota	St. Paul, Mn.	D5-04	16/8
46 Jon Dorenbos	LS	6-0	250 7/21/80	26	4	Texas-El Paso	Garden Grove, Ca.	FA-o6	5/0
50 Torrance Daniels	LB	6-3	248 12/27/81	25	Ŕ	Harding	Clarendon, Ark.	FA-o6	6/0
51 Matt McCoy	LB	5-11	230 10/14/82	24	2	San Diego State	Tustin, Ca.	D2b-05	15/10/1
53 Dedrick Roper	LB	6-2	245 7/31/81	25	2	Northwood	Milpitas, Ca.	FA-05	8/0/4
54 Jeremiah Trotter	LB	6-1	262 1/20/77	29	9	Stephen F. Austin	Hooks, Tx.	FA-04	16/16
55 Dhani Jones 56 Shawn Barber	LB LB	6-1	240 2/22/78	28	7	Michigan	Potomac, Md.	FA-NYG-04 FA-KC-06	
56 Shawn Barber 58 Trent Cole	LB/DE	6-2 6-3	240 1/14/75 27010/05/82	31 24	9	Richmond Cincinnati	Richmond, Va. Xenia, Oh.	D5a-05	13/1/3 16/14
59 Nick Cole	C	6-0	350 7/28/84	22	R	New Mexico State	Lawton, Ok.	FA-06	16/0
62 Max Jean-Gilles	Ğ	6-3	358 11/19/83	23	R	Georgia	Miami, Fl.	D4a-06	0/0/16
67 Jamaal Jackson	C	6-4	330 5/08/80	26	3	Delaware State	Miami, Fl.	FA-03	16/16
68 Pat McCoy	T	6-5	328 12/14/80	26	Ř	West Texas	Fairfield, Ca.	FA-o6	0/0/16
69 Jon Runyan	T	6-7	330 11/27/73	33	11	Michigan	Flint, Mi.	FA-Ten-oo	16/16
71 Scott Young	G	6-4	312 7/15/81	25	2	BYU	Salt Lake City, Ut.	D5b-05	12/0
72 William Thomas P 73 Shawn Andrews	T G/T	6-7	335 11/20/74	32	9	Florida State	Deland, Fl.	D1-98	16/16
P 73 Shawn Andrews 74 Winston Justice	T	6-4 6-6	34012/25/82 320 9/14/84	24 22	3 R	Arkansas USC	Camden, Ark. Long Beach, Ca.	D1-04 D2-06	16/16 0/0/16
75 Juqua Thomas	DE	6-2	250 5/15/78	28	6	Oklahoma State	Houston, Tx.	FA-05	16/1
77 LaJuan Ramsey	DT	6-3	291 3/19/84	22	Ř	USC	Compton, Ca.	D6-06	6/0/10
78 Brodrick Bunkley	DT	6-2	306 11/23/83	23	R	Florida State	Tampa, Fl.	D1-06	15/0/1
79 Todd Herremans	G/T	6-6	321 10/13/82	24	2	Saginaw Valley St.	Ravenna, Mi.	D4b-05	16/16
81 Jason Avant	WR	6-0	212 4/20/83	23	R	Michigan	Chicago, Il.	D4b-06	8/3/8
82 L.J. Smith	TE WR	6-3	258 5/13/80	26	4	Rutgers	Highland Park, NJ	D2-03	16/15
83 Greg Lewis 84 Hank Baskett	WR	6-0 6-4	180 2/12/80 220 9/04/82	26 24	4 R	Illinois New Mexico	Matteson, II. Clovis, NM	FA-03 T-Min-06	16/3 16/5
86 Reggie Brown	WR	6-1	197 1/13/81	24 25		Georgia	Carrollton, Ga.	D2a-05	16/15
89 Matt Schobel	TE	6-5	255 11/04/78	28		TCU	Columbus, Tx.	FA-Cin-o6	16/4
90 Darren Howard	DE	6-3	275 11/19/76	30	7	Kansas State	St. Petersburg, Fl.	FA-NO-o6	16/16
91 Sam Rayburn	DT	6-3	30310/20/80	26	4	Tulsa	Chickasha, Ok.	FA-o3	11/0/5
95 Jerome McDougle	DE	6-2	264 12/15/78	28	4	Miami	Pompano Beach, Fl.	D1-03	14/0/2
96 Omar Gaither	LB	6-1	235 3/18/84	22	R	Tennessee	Charlotte, NC	D5b-06	16/5
97 Darwin Walker	DT	6-3	294 6/15/77	29	7	Tennessee	Walterboro, SC	W-Arz-oo	16/15
98 Mike Patterson	DT	6-0	292 9/01/83	23	2	USC	Los Alamitos, Ca.	D1-05	16/16
Injured Reserve 5 Donovan McNabb	QB	6-2	240 11/25/76	30	8	Syracuse	Chicago, Il.	D1-99	10/10
11 Jeremy Bloom	WR	5-9	180 4/02/82	24		Colorado	Loveland, Co.	D5a-06	
42 Jason Davis	FB	5-10	240 11/02/83	23	R	Illinois	St. Louis, Mo.	FA-06	
57 Chris Gocong	LB	6-2	263 11/16/83	23	R	Cal Poly	Carpinteria, Ca.	D3-06	
64 Stefan Rodgers	T	6-3	304 11/03/81	25		Lambuth	North Little Rock, Ar.	FA-06	
88 Mike Bartrum	TE/LS	6-4	245 6/23/70	36	_	Marshall	Pomeroy, Oh.	FA-oo	11/0
93 Jevon Kearse	DE	6-4	265 9/03/76	30	8	Florida	Ft. Myers, Fl.	FA-Ten-04	2/2
Practice Squad 4 Omar Jacobs	QB	6-4	224 3/03/84	22	R	Bowling Green	Delray Beach, Fl.	FA-06	
13 Bill Sampy	WR	6-4 5-11	192 5/10/83	22 23	R	Louisiana Lafayette	Carencro, La	FA-06	
19 Michael Gasperson	WR	6-4	220 6/10/82	24	1		Monterey, Ca.	FA-05	
25 Dustin Fox	CB	5-11	20010/08/82	24		Ohio State	Canton, Oh.	FA-06	1/0/1
49 Zach Tuiasosopo	FB	6-2	245 12/19/81	25	1		Woodinville, Wa.	FA-06	
52 Greg Richmond	LB	6-1	235 7/15/81	25	2		Oklahoma City, Ok.	FA-o4	
63 Jasper Harvey	C	6-3	305 4/08/83	23	R	San Diego State	New Orleans, La.	FA-06	
76 Christian Mohr	DE	6-5	265 4/05/80	26		None	Aachen, Germany	FA-06	
85 Lee Vickers P - denotes 2006 Pro Bowl s	TE election	6-6 • <b>D</b> - da	270 3/13/81	25 Rowl o		North Alabama	Athens, Ga.	FA-06	
i denotes 2000 FIO DOWLS	CICCIOII	, i - ut		DOWLS	Jiaii	ici			

### 2006 PHILADELPHIA EAGLES PARTICIPATION CHART

Game	1	2	3	4	5	6	7	8	9	10	11	12	13	14	15	16				
Date	9/10	9/17	9/24	10/2	10/8	10/15	10/22	10/29	11/12	11/19	11/26	12/4	12/110	12/17	12/25	12/31				
Opponent	@ Hou	NYG	@SF	GB	@ Dal	@N0	@TB	Jax	@Was	Ten	@Ind	Car	@Was	@NYG	@Dal	Atl	GP	GS	IN	DNP
Akers, David	Р	P	P	Р	P	Р	Р	P	P	Р	Р	Р	P	<u>P</u>	P	Р	16	0	0	0
Andrews, Shawn	RG	RG	RG	RG	RG	RG	RG	RG	RG	RG	RG	RG	RG	RG	RG	RG	16	16	0	0
Avant, Jason	IA P	IA P	<u>Р</u> Р	<u>Р</u> Р	WR P	WR P	P P	WR P	IA WILL	IA P	P	IA IA	IA P	IA	IA P	P P	8	3	8	0
Barber, Shawn	<u>Р</u>	<u>Р</u>	<u>Р</u>	<u>Р</u>	<u>Р</u>	<u>Р</u>	<u>Р</u> Р	<u>Р</u> Р	WILL	<u>Р</u>	IA P	IR	IR	IA IR	IR	IR	13	1	3	0
Bartrum, Mike Baskett, Hank	<u>Р</u>	P	WR	<u>Р</u>	WR	WR	<u>Р</u>	WR	<u>Р</u>	<u>Р</u>	<u>Р</u>	WR	P	P	P	P	11 16	<u> </u>	0	0
Bloom, Jeremy	IR	IR	IR	IR	IR	IR	IR	IR	IR	IR	IR	IR	IR	IR	IR	IR	0	<u>5</u> 0	0	0
Brown, Reggie	WR	WR	WR	WR	WR	WR	WR	WR	WR	P	WR	WR	WR	WR	WR	WR	16	15	0	0
Brown, Sheldon	RCB	RCB	RCB	RCB	RCB	RCB	RCB	RCB	RCB	RCB	RCB	RCB	RCB	RCB	RCB	RCB	16	16	0	0
Buckhalter, Correll	P	P	RB	P	P	P	P	P	P	P	P	Р	P	P	P	P	16	1	0	0
Bunkley, Brodrick	P	P	P	P	P	P	P	P	P	P	IA	P	P	P	P	P	15	0	1	0
Cole, Nick	Р	Р	Р	Р	Р	Р	Р	Р	Р	Р	Р	Р	Р	Р	Р	Р	16	0	0	0
Cole, Trent	Р	Р	RDE	RDE	LDE	LDE	LDE	LDE	LDE	LDE	LDE	LDE	LDE	LDE	RDE	RDE	16	14	0	0
Considine, Sean	Р	Р	Р	Р	Р	Р	SS	SS	SS	SS	SS	SS	SS	SS	SS	Р	16	9	0	0
Daniels, Torrance	PS	PS	PS	PS	PS	PS	PS	PS	PS	PS	Р	Р	Р	Р	Р	Р	6	0	0	0
Davis, Jason	IR	IR	IR	IR	IR	IR	IR	IR	IR	IR	IR	IR	IR	IR	IR	IR	0	0	0	0
Dawkins, Brian	FS	FS	FS	FS	FS	FS	FS	FS	FS	FS	FS	FS	FS	FS	FS	FS	16	16	0	0
Day, Tim	PS	PS	Χ	Χ	χ	Χ	Χ	Х	Χ	Χ	Х	Χ	Χ	Χ	Х	Χ	0	0	0	0
Dorenbos, Jon	Х	Χ	Х	Χ	χ	Χ	Х	Х	Χ	Χ	Х	Р	Р	Р	Р	Р	5	0	0	0
Feeley, A.J.	3dQB	3dQB	3dQB	3dQB	3dQB	3dQB	3dQB	3dQB	3dQB	3dQB	Р	DNP	DNP	DNP	DNP	Р	2	0	10	4
Fox, Dustin	PS	PS	IA	P	PS	PS	PS	PS	PS	PS	PS	PS	PS	PS	PS	PS	1	0	1	0
Gaither, Omar	P	P	P	<u>P</u>	P	P	P	P	P	<u>P</u>	<u>P</u>	WILL	WILL	WILL	WILL	WILL	16	5	0	0
Garcia, Jeff	DNP	DNP	DNP	P	DNP	DNP	DNP	DNP	DNP	P	QB	QB	QB	QB	QB	QB	8	6	0	8
Gasperson, Michael	PS	PS	PS	PS	PS	PS	PS	PS	PS	PS	PS	PS	PS	PS	PS	PS	0	0	0	0
Gocong, Chris	IR	IR	IR	IR	IR	IR	IR	IR	IR	IR	IR	IR	IR	IR	IR	IR	0	0	0	0
Hanson, Joselio	P	P	P	LCB	P	P	P	P	P	P	P	P	P	P	P	P	16	1	0	0
Harvey, Jasper	PS LG	PS LG	PS LG	PS LG	PS LG	PS LG	PS LG	PS LG	PS LG	PS LG	PS LG	PS LG	PS LG	PS LG	PS LG	PS LG	0 16	0	0	0
Herremans, Todd Hood, Roderick	P	LCB	LCB	IA	IA	IA	IA	P	CB	IA	CB	P	IA	P	CB	P		16	6	0
Howard, Darren	RDE	RDE	LDE	LDE	RDE	RDE	RDE	RDE	RDE	RDE	LDT	RDE	RDE	RDE	LDE	LDE	10 16	<u>5</u> 16	0	0
Jackson, Jamaal	C	C	C	C	C	C	C	C	C	C	C	C	C	C	C	C	16	16	0	0
Jacobs, Omar	X	X	X	X	X	X	X	X	X	X	PS	PS	PS	PS	PS	PS	0	0	0	0
James, William	X	X	X	X	X	X	X	X			IA	IA	P	IA	IA	IA	3	0	5	
Jean-Gilles, Max	IA	IA	IA	IA	IA	IA	IA	IA	IA	IA.	IA	IA	IA	IA	IA	IA	0	0	16	0
Johnson, Dirk	Р	Р	Р	Р	Р	Р	Р	Р	P	Р	Р	Р	Р	Р	Р	Р	16	0	0	0
Jones, Dhani	SAM	SAM	SAM	SAM	SAM	SAM	SAM	SAM	P	SAM	P	SAM	SAM	SAM	P	SAM	16	13	0	0
Justice, Winston	IA	IA	IA	IA	IA	IA	IA	IA	IA	IA	IA	IA	IA	IA	IA	IA	0	0	16	0
Kearse, Jevon	LDE	LDE	IR	IR	IR	IR	IR	IR	IR	IR	IR	IR	IR	IR	IR	IR	2	2	0	0
Lewis, Greg	Р	Р	Р	Р	WR	Р	Р	Р	Р	WR	Р	Р	Р	Р	Р	WR	16	3	0	0
Lewis, Michael	SS	SS	SS	SS	SS	SS	Р	Р	Р	Р	Р	Р	Р	Р	IA	IA	14	6	2	0
Mahe, Reno	IA	DNP	Р	RB	Р	IA	IA	Р	P	Р	Р	Р	Р	Р	Р	Р	12	1	3	11
McCoy, Matt	WILL	WILL	WILL	WILL	WILL	WILL	WILL	WILL	Р	WILL	WILL	Р	IA	Р	P	Р	15	10	1	0
McCoy, Pat	IA	IA	IA	IA	IA	IA	IA	IA	IA	IA	IA	IA	IA	IA	IA	IA	0	0	16	0
McDougle, Jerome	IA	IA	Р	Р	Р	Р	Р	Р	Р	Р	Р	Р	Р	Р	Р	Р	14	0	2	1
McNabb, Donovan	QB	QB	QB	QB	QB	QB	QB	QB	QB	QB	IR	IR	IR	IR	IR	IR	10	10	0	0
Mikell, Quintin	<u>P</u>	<u>P</u>	P	P	P	P	P	P	P	P	P	P	P	P	P	SS	16	1	0	0
Moats, Ryan	P	Р	Р	P	P	P	P	IA	IA	IA	IA	IA	IA	IA	IA	P	8	0	8	0
Mohr, Christian	PS	PS	PS	PS	PS	PS	PS	PS	PS	PS	PS	PS	PS	PS	PS	PS	0	0	0	0
Patterson, Mike	LDT	LDT	LDT	LDT	LDT	LDT	LDT	LDT	LDT	LDT	RDT	LDT	LDT	LDT	LDT	LDT	16	16	0	0
Perry, Bruce	<u>Р</u> Р	Х Р	PS P	PS P	PS P	PS IA	PS	PS	PS IA	PS IA	PS P	PS IA	PS	P IA	P IA	IA IA	3	0	1	0
Ramsey, LaJuan Rayburn, Sam	IA	IA	IA	IA	IA	P IA	IA P	IA P	P IA	P IA	<u>Р</u>	P IA	IA P	P IA	P IA	P IA	6	0	10	0
Richmond, Greg	X	X	X	X	X	<u>ү</u>	X	<u>Р</u> Х	<u>Р</u> Х	<u>Р</u> Х	<u>Р</u> Х	X	<u>Р</u> Х	PS PS	PS PS	PS PS	11 0	0	5_	0
Rodgers, Stefan	IR	IR	IR	IR	IR	IR	IR	IR	IR	IR	IR	IR	IR	IR	IR	IR	0	0	0	0
Roper, Dedrick	PS	PS	PS	PS	IA	P	P	IA	IA	P	P	P	P	P	P	IA	8	0	4	0
Runyan, Jon	RT	RT	RT	RT	RT	RT	RT	RT	RT	RT	RT	RT	RT	RT	RT	RT	16	16	4 0	0
Sampy, Bill	PS	PS	PS	PS	PS	PS	PS	PS	PS	PS	PS	PS	PS	PS	PS	PS	0	0	0	0
Schobel, Matt	P	TE	TE	TE	P	P	TE	P	P	P	P	P	P	P	P	P	16	4	0	0
	•				•	•		•	•	•		•	•	•	•	•		4	•	·

### 2006 PHILADELPHIA EAGLES PARTICIPATION CHART

Game	1	2	3	4	5	6	7	8	9	10	11	12	13	14	15	16				
Date	9/10	9/17	9/24	10/2	10/8	10/15	10/22	10/29	11/12	11/19	11/26	12/4	12/110	12/17	12/25	12/31				
Opponent	@ Hou	NYG	@SF	GB	@ Dal	@NO	@TB	Jax	@Was	Ten	@Ind	Car	@Was	@NYG	@Dal	Atl	GP	GS	IN	DNP
Sheppard, Lito	LCB	IA	IA	IA	LCB	LCB	LCB	LCB	LCB	LCB	13	13	3	0						
Short, Jason	Р	Р	Р	Р	Р	Р	Р	Р	Р	Р	IA	Р	Р	Χ	Χ	Χ	12	0	1	0
Smith, L.J.	TE	TE	TE	TE	Р	TE	TE	TE	TE	TE	TE	TE	TE	TE	TE	TE	16	15	0	0
Stallworth, Donté	WR	WR	IA	WR	IA	IA	IA	Р	WR	WR	WR	WR	WR	WR	WR	WR	12	11	4	0
Tapeh, Thomas	FB	Р	Р	Р	Р	Р	FB	Р	FB	FB	FB	Р	FB	FB	FB	Р	16	8	0	0
Thomas, Juqua	Р	Р	Р	Р	Р	Р	Р	Р	Р	Р	RDE	Р	Р	Р	Р	Р	16	1	0	0
Thomas, William	LT	LT	LT	LT	LT	LT	LT	LT	LT	LT	LT	LT	LT	LT	LT	LT	16	16	0	0
Trotter, Jeremiah	MLB	MLB	MLB	MLB	MLB	MLB	MLB	MLB	MLB	MLB	MLB	MLB	MLB	MLB	MLB	MLB	16	16	0	0
Tuiasosopo, Zach	PS	PS	PS	PS	PS	PS	PS	PS	PS	PS	PS	PS	PS	PS	PS	PS	0	0	0	0
Vickers, Lee	Χ	Χ	PS	PS	PS	PS	PS	PS	PS	PS	PS	PS	PS	PS	PS	PS	0	0	0	0
Walker, Darwin	RDT	RDT	RDT	RDT	RDT	RDT	RDT	RDT	RDT	RDT	Р	RDT	RDT	RDT	RDT	RDT	16	15	0	0
Westbrook, Brian	RB	RB	Р	IA	RB	RB	RB	RB	RB	RB	15	14	1	0						
Wynn, Dexter	Χ	Р	Р	Р	Р	Р	Р	IA	Χ	Χ	Χ	Χ	Χ	Χ	χ	Χ	6	0	1	0
Young, Scott	DNP	DNP	Р	Р	Р	Р	Р	Р	Р	Р	DNP	DNP	Р	Р	Р	Р	12	0	0	4

KEY: POSITION - start, P - played (did not start), IA - inactive, IR - injured reserve, DNP - dressed but did not play, DND - did not dress, PS - practice squad member, NFI - reserve/non-football injury, SUSP - suspended, X - not with team, EX - roster exemption

### 2006 PHILADELPHIA EAGLES GAME-BY-GAME STARTERS

						OFF	ENSE					
OPP.	<u>WR</u>	<u>LT</u>	<u>LG</u>	<u>C</u>	<u>RG</u>	RT	<u>TE</u>	<u>WR</u>	<u>FB</u>	<u>RB</u>	QB	<u>Other</u>
@ Hou	Stallworth	W.Thomas	Herremans	Jackson	Andrews	Runyan	Smith	R.Brown	Tapeh	Westbrook	McNabb	
NYG	Stallworth	W.Thomas	Herremans	Jackson	Andrews	Runyan	Smith	R.Brown		Westbrook	McNabb	Schobel (TE)
@ SF	Baskett	W.Thomas	Herremans	Jackson	Andrews	Runyan	Smith	R.Brown		Buckhalter	McNabb	Schobel (TE)
GB		W.Thomas	Herremans	Jackson	Andrews	Runyan	Smith	R.Brown		Mahe	McNabb	Schobel (TE)
Dal	Baskett	W.Thomas	Herremans	Jackson	Andrews	Runyan	G.Lewis (WR)	R.Brown		Westbrook	McNabb	Avant (WR)
@ NO	Baskett	W.Thomas	Herremans	Jackson	Andrews	Runyan	Smith	R.Brown		Westbrook	McNabb	Avant (WR)
@ TB		W.Thomas	Herremans	Jackson	Andrews	Runyan	Smith	R.Brown	Tapeh	Westbrook	McNabb	Schobel (TE)
Jax	Baskett	W.Thomas	Herremans	Jackson	Andrews	Runyan	Smith	R.Brown		Westbrook	McNabb	Avant (WR)
Was		W.Thomas	Herremans	Jackson	Andrews	Runyan	Smith	R.Brown	Tapeh	Westbrook	McNabb	
Ten	Stallworth	W.Thomas	Herremans	Jackson	Andrews	Runyan	Smith	G.Lewis	Tapeh	Westbrook	McNabb	
@ Ind		W.Thomas	Herremans	Jackson	Andrews	Runyan	Smith	R.Brown	Tapeh	Westbrook	Garcia	
Car		W.Thomas	Herremans	Jackson	Andrews	Runyan	Smith	R.Brown		Westbrook	Garcia	Baskett (WR)
@ Was		W.Thomas	Herremans	Jackson	Andrews	Runyan	Smith	R.Brown	Tapeh	Westbrook	Garcia	
@ NYG		W.Thomas	Herremans	Jackson	Andrews	Runyan	Smith	R.Brown	Tapeh	Westbrook	Garcia	
@ Dal		W.Thomas	Herremans	Jackson	Andrews	Runyan	Smith	R.Brown	Tapeh	Westbrook	Garcia	
Atl	Stallworth	W.Thomas	Herremans	Jackson	Andrews	Runyan	Smith	R.Brown		Westbrook	Garcia	Lewis (WR)
							ENSE					
OPP.	LDE	<u>LDT</u>	RDT	RDE	WILL	MLB	SAM	<u>RCB</u>	<u>LCB</u>	SS	<u>FS</u>	<u>Other</u>
@ Hou	Kearse	Patterson	Walker	Howard	M.McCoy	Trotte	r Jones	S.Brown	Sheppard	M.Lewis	Dawkins	
NYG	Kearse	Patterson	Walker	Howard	M.McCoy	Trotte	r Jones	S.Brown	Hood	M.Lewis	Dawkins	
@ SF	Howard	Patterson	Walker	Cole	M.McCoy	Trotte	r Jones	S.Brown	Hood	M.Lewis	Dawkins	
GB	Howard	Patterson	Walker	Cole	M.McCoy	Trotte	r Jones	S.Brown	Hanson	M.Lewis	Dawkins	
Dal	Cole	Patterson	Walker	Howard	M.McCoy	Trotte	r Jones	S.Brown	Sheppard	M.Lewis	Dawkins	
@ NO	Cole	Patterson	Walker	Howard	M.McCoy	Trotte		S.Brown	Sheppard	M.Lewis	Dawkins	
@ TB	Cole	Patterson	Walker	Howard	M.McCoy	Trotte	r Jones	S.Brown	Sheppard	Considine	Dawkins	
Jax	Cole	Patterson	Walker	Howard	M.McCoy	Trotte	r Jones	S.Brown	Sheppard	Considine	Dawkins	
Was	Cole	Patterson	Walker	Howard	Barber	Trotte	r	S.Brown	Sheppard	Considine	Dawkins	Hood (CB)
Ten	Cole	Patterson	Walker	Howard	M.McCoy	Trotte	r Jones	S.Brown	Sheppard	Considine	Dawkins	
@ Ind	Cole	Howard	Patterson	J.Thomas	M.McCoy	Trotte		S.Brown	Sheppard	Considine	Dawkins	Hood (CB)
Car	Cole	Patterson	Walker	Howard	Gaither	Trotte	r Jones	S.Brown	Sheppard	Considine	Dawkins	
@ Was	Cole	Patterson	Walker	Howard	Gaither	Trotte	•	S.Brown	Sheppard	Considine	Dawkins	
@ NYG	Cole	Patterson	Walker	Howard	Gaither	Trotte	,	S.Brown	Sheppard	Considine	Dawkins	
@ Dal	Howard	Patterson	Walker	Cole	Gaither	Trotte	r	S.Brown	Sheppard	Considine	Dawkins	Hood (CB)
Atl	Howard	Patterson	Walker	Cole	Gaither	Trotte	r Jones	S.Brown	Sheppard	Mikell	Dawkins	

### PHILADELPHIA EAGLES PERSONNEL MOVES - 2006

- Monday, January 2 Named Tom Heckert general manager.
- Friday, January 6 Named Marty Mornhinweg assistant head coach/offensive coordinator ... Brad Childress was named head coach of the Minnesota Vikings.
- Wednesday, January 11 Signed FS Ed Canonico, DT Jeremy Caudill, QB Timmy Chang, TE Jonas Crafts, C Dominic Furio, WR Michael Gasperson, P Reggie Hodges, DE Darrell Lee, SS Corey Peoples, SS Brandon Pinderhughes, WR Edward Simms, and TE Andy Thorn ... Allocated Caudill, Chang, Crafts, Gasperson, Lee, Peoples, Pinderhughes, Simms, and DT Keyonta Marshall to the practice squad.
- Friday, January 20 Named Jason Licht vice president of player personnel.
- Monday, January 30 Named Pete Jenkins defensive line coach.
- Monday, March 6 Ted Daisher was named special teams coordinator of the Oakland Raiders ... Released WR Edward Simms.
- Wednesday, March 8 Signed LB Shawn Barber (Kansas City Chiefs) to a one-year contract ... Re-signed DE Juqua Thomas to a one-year contract.
- Monday, March 13 Signed DE Darren Howard (New Orleans Saints) to a six-year contract.
- Tuesday, March 14 Signed TE Matt Schobel (Cincinnati Bengals) to a five-year contract ... Terminated the contract of WR Terrell Owens.
- Wednesday, March 15 Re-signed WR **Darnerien McCants** to a one-year contract.
- Thursday, March 16 Signed QB **Jeff Garcia** (Detroit Lions) and WR **Jabar Gaffney** (Houston Texans) each to one-year contracts.
- Monday, March 20 Released QB Andy Hall and QB Mike McMahon.
- Friday, March 24 Re-signed T Jon Runyan to a three-year contract.
- Monday, March 27 Free agent DE N.D. Kalu signed a contract with the Houston Texans.
- Tuesday, March 28 Re-signed CB **Roderick Hood** to a oneyear contract.
- Thursday, April 6 Signed DT Ed Jasper (Oakland Raiders) to a one-year contract ... Named Rory Segrest special teams quality control coach.
- Thursday, April 13 Free agent LB **Keith Adams** signed a contract with the Carolina Panthers.
- Thursday, April 27 Re-signed P **Dirk Johnson** to a one-year contract ... Signed K **E.J. Cochrane** to a one-year contract.
- Friday, April 28 Free agent S **Jack Brewer** signed a contract with the Arizona Cardinals.
- Saturday, April 29 Selected DT Brodrick Bunkley (Florida State) in the first round (14th overall) ... Selected T Winston Justice (USC) in the second round (39th overall) with a pick

- acquired from Tennessee for a 2006 2nd round pick (45th overall) and a 2006 4th round pick (116th overall) ... Selected LB **Chris Gocong** (Cal Poly) in the third round (71st overall) with a pick acquired from the NY Jets for a 2006 3rd round pick (76th overall) and a 2006 7th round draft (220th overall)
- Sunday, April 30 Selected G Max Jean-Gilles (Georgia) in the fourth round (99th overall) with a pick acquired from New Orleans for a 2006 4th round pick (108th overall) and DT Hollis Thomas ... Selected WR Jason Avant (Michigan) in the fouth round (109th overall) with a pick acquired from Green Bay for a 2006 4th round pick (115th overall) and a 2006 6th round pick (185th overall). Those two picks were acquired from Minnesota for a 2006 4th round pick (127th overall) and G Artis Hicks ... Selected WR Jeremy Bloom (Colorado) in the fifth round (147th overall) ... Selected LB Omar Gaither (Tennessee) in the fifth round (168th overall) ... Selected DT Lajuan Ramsey (USC) in the sixth round (204th overall).
- Monday, May 1 Agreed to terms with the following rookie free agents: C Nick Cole (New Mexico St.), LB Torrance Daniels (Harding), FB Jason Davis (Illinois), T Pat McCoy (West Texas), WR J.J. Outlaw (Villanova), CB Levonne Rowan (Wisconsin), WR Bill Sampy (Louisiana Lafayette), T Dejuan Skinner (West Texas), and SS Scott Ware (USC).
- Thursday, May 11 Released C **Dominic Furio**.
- Saturday, May 13 Re-signed RB Reno Mahe and S Quintin Mikell each to one-year contracts.
- Thursday, May 18 Acquired WR Hank Baskett from the Minnesota Vikings for WR Billy McMullen.
- Monday, May 22 Signed rookie free agent QB Matt Nordgren.
- Tuesday, May 23 DT **Paul Grasmanis** announced his retirement.
- Monday, June 5 Signed CB Joselio Hanson to a two-year contract ... Released QB Matt Nordgren.
- Wednesday, June 7 Named Ryan Grigson director of college scouting, Matt Russell, Johnathon Stigall and Ahmad Russell as college scouts, and John Spytek as a college scouting assistant.
- Monday, June 12 Signed G/T Shawn Andrews to a sevenyear contract extension through 2015.
- Friday, June 16 Signed LB **Omar Gaither** (D5b) to a fouryear contract.
- Monday, July 10 Signed G Max Jean-Gilles (D4a) to a fouryear contract.
- Wednesday, July 12 Signed LB Chris Gocong (D3) and WR Jeremy Bloom (D5a) each to four-year contracts ... Released CB Eddie Canonico.
- Thursday, July 13 Signed WR **Jason Avant** (D4b) to a fouryear contract.
- Monday, July 17 Agreed to terms with T Winston Justice (D2) on a four-year contract.

### PHILADELPHIA EAGLES PERSONNEL MOVES - 2006

- Thursday, July 20 Agreed to terms with C Jamaal Jackson on a seven-year contract through 2013 ... Signed DE Christian Mohr to the practice squad ... Placed RB Correll Buckhalter, WR Jeremy Bloom, and WR Jason Avant on the PUP list.
- Friday, July 21 Claimed T **Jeff Roehl** off waivers from the New England Patriots ... Released T **Dejuan Skinner**.
- Monday, July 24 Activated RB Correll Buckhalter from the PUP list ... Released T Jeff Roehl.
- Wednesday, July 26 Claimed WR **Derrick Fenner** off waivers from the Washington Redskins.
- Thursday, July 27 Signed CB Matt Clark ... Released CB Levonne Rowan.
- Friday, July 28 Signed WR Jermaine Jamison.
- Monday, July 31 Activated WR Jason Avant from the PUP list.
- Tuesday, August 1 Activated WR Jeremy Bloom from the PUP list.
- Friday, August 4 Agreed to terms with DT **Brodrick Bunkley** (D1) on a six-year contract.
- Sunday, August 6 Agreed to terms with S Brian Dawkins on a two-year contract extension that will keep him in Philadelphia through 2008.
- Tuesday, August 8 Signed RB Marty Johnson, T Stefan Rodgers, and T DeJuan Skinner ... Released WR Derrick Fenner and P Reggie Hodges.
- Saturday, August 26 Released T Calvin Armstrong, CB Matt Clark, K E.J. Cochrane, WR Carl Ford, WR Jermaine Jamison, DT Ed Jasper, RB Marty Johnson, WR J.J. Outlaw, CB Brandon Pinderhughes, T DeJuan Skinner, and SS Scott Ware.
- Monday, August 28 Acquired WR Donté Stallworth from the New Orleans Saints for LB Mark Simoneau and a conditional 4th round draft choice in 2007.
- Tuesday, August 29 Placed WR Jeremy Bloom (hamstring) and FB Jason Davis (knee) on the Injured Reserve list ... G
   Adrien Clarke and LB Greg Richmond were waived/injured.
- Wednesday, August 30 Agreed to terms with QB A.J.
   Feeley on a two-year contract ... Released WR Todd
   Pinkston and QB Koy Detmer.
- Thursday, August 31 Signed P Dirk Johnson to a six-year contract extension that will keep him in Philadelphia through 2011.
- Saturday, September 2 Traded C Hank Fraley to the Cleveland Browns for an undisclosed draft choice in 2008 ... Traded FB Josh Parry to the Seattle Seahawks for an undisclosed draft choice in 2008 ... Released QB Timmy Chang, LB Torrance Daniels, G/C Trey Darilek, WR Jabar Gaffney, WR Michael Gasperson, WR Justin Jenkins, DE Darrell Lee, DT Keyonta Marshall, WR Darnerien McCants,

- LB Dedrick Roper, S J.R. Reed, WR Bill Sampy, TE Stephen Spach, CB Donald Strickland, TE Andy Thorn, CB Matt Ware, and CB Dexter Wynn ... Placed OL Stefan Rodgers (knee) and LB Chris Gocong (stinger) on the Injured Reserve list.
- Monday, September 4 Signed LB Torrance Daniels, TE Tim Day, CB Dustin Fox, WR Michael Gasperson, C Jasper Harvey, WR Bill Sampy, and FB Zach Tuiasosopo to the practice squad.
- Tuesday, September 5 Signed LB **Dedrick Roper** to the practice squad.
- Tuesday, September 12 Signed CB Dexter Wynn ...
   Released RB Bruce Perry.
- Tuesday, September 19 Placed DE Jevon Kearse (knee) on the Injured Reserve list ... Signed CB Dustin Fox from the practice squad ... Signed RB Bruce Perry and TE Lee Vickers to the practice squad ... Released TE Tim Day from the practice squad.
- Wednesday, October 4 Signed LB **Dedrick Roper** from the practice squad ... Released CB **Dustin Fox**.
- Thursday, October 5 Signed CB **Dustin Fox** to the practice squad.
- Tuesday, October 31 Signed CB William James (formerly Will Peterson) to a one-year contract ... Released CB Dexter Wynn.
- Thursday, November 2 Signed DT Mike Patterson to a seven-year contract extension that will keep him in Philadelphia through 2016.
- Monday, November 6 Signed DE Trent Cole to a five-year contract extension that will keep him in Philadelphia through 2013.
- Friday, November 10 Signed WR **Reggie Brown** to a fiveyear contract extension that will keep him in Philadelphia through 2014.
- Tuesday, November 21 Signed LB Torrance Daniels from the practice squad ... Placed QB Donovan McNabb (knee) on the Injured Reserve list ... Signed QB Omar Jacobs to the practice squad.
- Wednesday, November 29 Signed LS Jon Dorenbos to a two-year contract ... Placed TE/LS Mike Bartrum (neck) on the Injured Reserve list.
- Tuesday, December 12 Released LB Jason Short.
- Wednesday, December 13 Signed CB Bruce Perry from the practice squad ... Signed LB Greg Richmond to the practice squad.
- Saturday, December 30 Signed G Todd Herremans to a five-year contract extension that will keep him in Philadelphia through 2013.
- Tuesday, January 2 Signed QB Koy Detmer ... Released CB Bruce Perry.

### 2006 PHILADELPHIA EAGLES ROSTER BY EXPERIENCE

### (INCLUDES PLAYERS ON RESERVE LISTS)

### 13TH YEAR (1)

# - Mike Bartrum

### 11TH YEAR (2)

Brian Dawkins Jon Runyan

### 10TH YEAR (1)

Koy Detmer

### 9TH YEAR (3)

Shawn Barber William Thomas Jeremiah Trotter

### 8TH YEAR (4)

David Akers Jeff Garcia

# - Jevon Kearse

# - Donovan McNabb

### **7TH YEAR (3)**

Darren Howard Dhani Jones Darwin Walker

### 6TH YEAR (3)

Correll Buckhalter
A.J. Feeley
Juqua Thomas

### **5TH YEAR (7)**

Sheldon Brown William James Michael Lewis Matt Schobel Lito Sheppard Donté Stallworth Brian Westbrook

### 4TH YEAR (9)

Jon Dorenbos
Roderick Hood
Dirk Johnson
Greg Lewis
Reno Mahe
Jerome McDougle
Quintin Mikell
Sam Rayburn
L.J. Smith

### **3RD YEAR (3)**

Shawn Andrews Jamaal Jackson Thomas Tapeh

### 2ND YEAR (10)

Reggie Brown
Trent Cole
Sean Considine
Joselio Hanson
Todd Herremans
Matt McCoy
Ryan Moats
Mike Patterson
Dedrick Roper
Scott Young

### **1ST YEAR (1)**

# - Stefan Rodgers

### **ROOKIE (13)**

Jason Avant
Hank Baskett
# - Jeremy Bloom
Brodrick Bunkley
Nick Cole
Torrance Daniels
# - Jason Davis
Omar Gaither
# - Chris Gocong
Max Jean-Gilles
Winston Justice
Pat McCoy
LaJuan Ramsey

# - ON INJURED RESERVE LIST PUP - PUP/RESERVE LIST NFI - NFI/RESERVE LIST

### 2006 PHILADELPHIA EAGLES ROSTER BY ROUND

### [OVERALL SELECTION IN BRACKETS]

### 1ST ROUND (9)

# - [2] Donovan McNabb (99)

[11] William Thomas (98)

[13] Donté Stallworth (02)

[14] Brodrick Bunkley (06)

NFI - [15] Jerome McDougle (03)

[16] Shawn Andrews (04)

# - [16] Jevon Kearse (99-

[26] Lito Sheppard (02)

[31] Mike Patterson (05)

### 2ND ROUND (8)

[33] Darren Howard (02-NO)

[35] Reggie Brown (05)

[39] Winston Justice (06)

[58] Michael Lewis (02)

[59] Sheldon Brown (02)

[61] Brian Dawkins (96)

[61] L.J. Smith (03)

[63] Matt McCoy (05)

### 3RD ROUND (7)

[67] Matt Schobel (o2-Cin.) # - [71] Chris Gocong (o6) [71] Darwin Walker (oo-Arz.) [72] Jeremiah Trotter (98) [77] Ryan Moats (o5) [78] William James (o1)

[91] Brian Westbrook (02)

### 4TH ROUND (7)

[99] Max Jean-Gilles(06) [102] Sean Considine (05) [109] Jason Avant (06) [109] Jon Runyan (96-Hou.) [113] Shawn Barber (98-Was.)

[121] Correll Buckhalter (01) [126] Todd Herremans (05)

### 5TH ROUND (6)

[146] Trent Cole (05) # - [147] Jeremy Bloom (06) [155] A.J. Feeley (01) [162] Thomas Tapeh (04) [168] Omar Gaither (06) [172] Scott Young (05)

### 6TH ROUND (2)

[177] Dhani Jones (oo-NYG)[204] JaJuan Ramsey (o6)

### 7TH ROUND (1)

[207] Koy Detmer (97)

### **UNDRAFTED (19)**

(INCLUDES PLAYERS ON RESERVE LISTS)

# - Mike Bartrum (93-KC) David Akers (97-Car.) Dirk Johnson (98-Sea.) Jeff Garcia (99-SF) Juqua Thomas (01) Jon Dorenbos (03-Buf.) Joselio Hanson (03-SF) Roderick Hood (03) Jamaal Jackson (03) Greg Lewis (03) Reno Mahe (03) Quintin Mikell (03) Sam Rayburn (03) # - Stefan Rodgers (05-Ten.) Dedrick Roper (05-Pit.) Hank Baskett (o6-Min.) Nick Cole (o6) Torrance Daniels (06)

# - ON INJURED RESERVE LIST PUP - PUP/RESERVE LIST NFI - NFI/RESERVE LIST

# - Jason Davis (o6)

Pat McCoy (o6)

### 2006 PHILADELPHIA EAGLES & HOW THEY WERE BUILT


	DRAFT (32)	TRADES (2)	WAIVERS (1)	FREE AGENTS (28)
1996	Brian Dawkins (2b)			
1997	Koy Detmer (7a)			
1998	William Thomas (1)			
1999	Donovan McNabb (1) (IR)			David Akers
2000	(-) (-)		Darwin Walker (Arz)	Mike Bartrum (IR)
				Jon Runyan
2001	Correll Buckhalter (4)			
2002	Lito Sheppard (1) Michael Lewis (2a) Sheldon Brown (2b) Brian Westbrook (3)			
2003	Jerome McDougle (1) L.J. Smith (2)			Roderick Hood ® Jamaal Jackson ® Dirk Johnson Greg Lewis ® Reno Mahe ® Quintin Mikell ® Sam Rayburn ®
2004	Shawn Andrews (1) Thomas Tapeh (5)			Dhani Jones ® Jevon Kearse (IR) Jeremiah Trotter
2005	Mike Patterson (1) Reggie Brown (2a) Matt McCoy (2b) Ryan Moats (3) Sean Considine (4a) Todd Herremans (4b) Trent Cole (5a) Scott Young (5b)			Dedrick Roper Juqua Thomas
2006	Brodrick Bunkley (1) Winston Justice (2) Chris Gocong (3) (IR) Max Jean-Gilles (4a) Jason Avant (4b) Jeremy Bloom (5a) (IR) Omar Gaither (5b) LaJuan Ramsey (6)	Hank Baskett (Min) Donté Stallworth (NO)		Shawn Barber Nick Cole ® Torrance Daniels ® Jason Davis ® (IR) Jon Dorenbos A.J. Feeley Jeff Garcia Joselio Hanson Darren Howard William James Pat McCoy ® Stefan Rodgers (IR)

### Note:

A.J. Feeley was originally drafted in the 5th round by the Eagles in 2001 Jeremiah Trotter was originally drafted in the 2nd round by the Eagles in 1998

<sup>(</sup>IR) - currently is on Injured Reserve list

<sup>® -</sup> originally signed by Eagles as a rookie free agent



**Position:** Long Snapper **Height, Weight:** 6-0, 250 **Born:** 7/21/80 in Seattle, WA **College:** Texas-El Paso

**High School:** Pacifica, Garden Grove, CA **NFL Experience:** 4th (1st as an Eagle)

**Acquired by Eagles:** FA 2006

**Originally joined NFL:** Signed as a rookie free agent by Buffalo in 2003

The Eagles signed long snapping specialist Jon Dorenbos, pronounced DORN-boss, to a two-year contract on 11/29/06 after placing Mike Bartrum on the Injured Reserve list with a neck injury. In his 4th professional season, Dorenbos has appeared in 39 NFL games for both the Bills and Titans. Originally signed as an undrafted free agent with Buffalo in 2003.

#### BIRDSEED:

An accomplished professional magician, has performed at venues in Las Vegas and Hollywood. His love for magic was born while he spent 1992 in foster care after personal tragedy struck his family. He met an older teenager who could do tricks and he fell in love with magic. "It was a time for me to be by myself, a way for me to pass time. I was at peace and I

enjoyed it. I loved the coordination, and being obsessed with the fundamentals of what I was doing. I loved getting involved in the psychology of magic and people and entertaining people. I've never been one to want people to think I have powers or I can fly or anything like that; I like getting a group of people together and having fun."

In the offseason, also serves as a corporate motivational speaker. "I talk about my family, I talk about the NFL, I talk about the power of forgiveness and teaching people. Generally, be good to the world. Treat people like you want to be treated."

### **CAREER HIGHLIGHTS:**

- Did not attend a training camp in 2006, but was resigned by the Titans for one game early in the season (at Was. 10/15)
- After attending training camp with the Bills in 2005, was released prior to the start of the regular season and later signed with Tennessee for the final 9 games of the year
- Was one of two rookie free agents to make the Bills 53-man roster in 2003 and went on to handle the punt snapping duties in all 16 games. In 2004, snapped for the first 13 games of the season before suffering a knee injury and being placed on the Injured Reserve list for the remainder of the season

### PERSONAL:

- Starred at Pacifica HS where he also played basketball and baseball. Earned all-league honors in both football and baseball
- Was a Dean's list and honor roll student in high school
- · Majored in business marketing
- Full name: Ionathan Paul Dorenbos

### **COLLEGE:**

Began his collegiate career in 1999 at Golden West Junior College in Huntington Beach, CA, as a fullback and linebacker, before transferring to UTEP in 2000. He went on to handle the long snapping duties in 23 games over three seasons at UTEP.


#### INJURY HISTORY:

Suffered a knee injury vs. Cle. (12/12/04) and was later placed on the Injured Reserve list.

**GAMES PLAYED:** 2003 (16); 2004 (13); 2005 (9); 2006 (1) **TOTAL** - 39







**Position:** Quarterback **Height, Weight:** 6-3, 220 **Born:** 5/16/77 in Caldwell, ID

College: Oregon

High School: Ontario, Ontario, OR
NFL Experience: 6th (4th as an Eagle)
Acquired by Eagles: FA (5D) 2006
Originally joined NFL: 05b-01 (155th
selection overall) by Philadelphia)

The Eagles added depth and experience to their quarterback situation on 8/30/06 when they signed A.J. Feeley to a two-year contract. Originally an Eagles draft pick in 2001, Feeley is extremely familiar with the team's offense having taken over the starting role for the final five games of the 2002 season when Donovan McNabb and Koy Detmer were both sidelined by injury. He was 4-1 in that span and helped secure home-field advantage throughout the playoff for the Eagles. After serving as the team's 3rd quarterback throughout the 2003 season, Feeley was traded to the Miami Dolphins in 2004 and later to the San Diego Chargers during the 2005 season, only to later be released on 8/28/06.

### BIRDSEED:

 Acquired the skill of roping cattle at a young age while working the ranches of family friends during the summers. "It came very easy to me. It was very similar to throwing a football."  Claims he was never able to skip class growing up because his parents were bound to find out. His father, W.M., is a math teacher at his high school and is the head of baseball officials for the Scenic West Athletic Conference. That is where his father met his stepmother, the school's bookkeeper. Feeley's mother, Linda Larson, is the principal at Emmett Elementary School and his stepfather, Bob Larson, is the superintendent of the Melba School District

### **CAREER HIGHLIGHTS:**

- After being inactive for the first 5 weeks of 2005, was traded by the Dolphins to the Chargers, along with a 2006 6th round draft choice, for Cleo Lemon on 10/18/05. Went on to serve as the Chargers' 3rd QB for weeks 7-17
- Was traded by the Eagles to Miami on 3/3/05 for a 2005 2nd round draft choice, which the Eagles used to select WR Reggie Brown
- Completed 21 of 31 passes for 168 yds., 1TD and 1 INT in first game with the Dolphins vs. Ten. (9/11/04). His completion percentage (67.7) was the 2nd-highest of career
- Scored first career rushing TD on a 7-yd. carry at Sea. (11/21/04)
- Notched first win as a starter with Miami at SF (11/28/04) by hitting on 17 of 33 attempts for 159 vds. with 2 TDs
- Passed for a career-high 303 yds. vs. Buf. (12/25/04).
   Also set a career high with 3 TDs
- Led Dolphins to upset win vs. NE in a MNF game (12/20/04). Completed 22 of 35 attempts for 198 yds. and a TD. Rallied the team from 28-17 deficit with 2 TD drives in final 2:07 of 4th quarter. Threw gamewinning 21-yd. TD pass to Derrius Thompson on 4th-n-10 with 1:23 remaining
- Served as the Eagles 3rd QB in all 16 games and both postseason contests in 2003
- Thrust into a starting role for the final five games of 2002, when injuries sidelined Donovan McNabb and Koy Detmer, and posted a 4-1 record
- Stepped in for an injured Detmer (elbow) at SF (11/25/02) on Monday Night Football and went 3-3-17-1TD passing in the final qtr.-and-a-half of the game. His 1-yd. TD pass to Chad Lewis came on his first pass attempt of the season
- Won his first career start vs. StL (12/1/02)
- Completed a career-long 53-yd. pass to FB Cecil Martin vs. Was. (12/15/02)





• Spent all 16 games of his rookie season as the Eagles 3rd QB, but in the season finale at TB (1/6) saw his first pro action as he entered the game in the 4th qtr. With a lip bloodied by a hard shot from a Bucs defender and down 13-3 with less than six minutes remaining, he led two consecutive scoring drives giving the Eagles a 17-13 win. Both drives resulted in TD passes to WR Dameane Douglas, including the gamewinning 24-ydr. with 1:46 left on the clock. Finished the night 10 of 14 passing for 143 vds. and 2 TDs.

### PERSONAL:

- On the same day he signed his rookie contract, he underwent an emergency appendectomy
- Appeared on ESPN's "Beg, Borrow, & Deal" (9/24/02) and helped a team complete one of their tasks of catching a pass from an NFL QB. The show pit two teams in a race to complete 40 tasks that centered around sports
- When asked who would comprise his ultimate golf foursome, he responded with John Daly, Chevy Chase, and Ozzy Osbourne
- Was a two-time Greater Oregon League Offensive Player of the Year and a first team All-State Class 3A selection at Ontario (OR) HS. In his career, threw for 5,428 yards and 59 TDs, adding 12 more scores rushing. Also played safety as a senior, intercepting 6 passes.

- Starred in basketball at Ontario HS and was recruited by a number of Big Sky Conference universities
- In 2004, took part in the made-for-TV NFL Skills Challenge in the Cayman Islands
- In 2005, he started his own nonprofit charitable foundation. "Future for Kids."
- His girlfriend, Heather Mitts, was a defender on the 2004 U.S. Women's Olympic soccer team, which won the Gold Medal
- Holds a degree in business
- Full name: Adam Joshua Feeley

#### COLLEGE:

Started the first eight games of his junior year before an elbow injury sidelined him for the remainder of the season. Spent his senior year as the backup QB to Joey Harrington, the #3 overall pick in 2002 by Detroit. In 22 career games (8 starts), Feeley completed 149 of 282 passes for 2,175 yards, 15 TDs and only 6 INTs. Appeared in only two games as a senior, completing 5 of 13 passes for 87 yds. In his junior season, connected on 136 of 259 pass attempts for 1,951 yds. and 14 TDs. His efforts earned him a mid-season nomination for the Davey O'Brien Award presented to the nation's top passer. Served in a reserve role as a sophomore and redshirted as a freshman.

### INJURY HISTORY:

Was inactive at Bal. (1/2/05) with a rib injury.







			A.J.	. FE	ELL	3775	LA	KL	331	t 9.	IAII	JIIL	_				
						PA	SSING						R	USHII	NG		
YEAR	TEAM	GP/GS	ATT	Смр	Рст	YDS	YD/A	TD	INT	LG	SK/YDS	RAT	Атт	YDS	Avg	LG	TD
2001	PHIL.	1/0	14	10	71.4	143	10.20	2	1	27	0/0	114.0	0	0	0.0	0	0
2002	PHIL.	6/5	154	86	55.8	1011	6.56	6	5	53	7/48	75.4	12	6	0.5	6	0
2003	PHIL.	0/0	0	0	0.0	0	0.00	0	0	0	0/0	0.0	0	0	0.0	0	0
2004	MIA.	11/8	356	191	53.7	1893	5.33	11	15	38	23/136	61.7	14	13	0.9	7т	1
2005	MIA.	1/0	0	0	0.0	0	0.00	0	0	0	0/0	0.0	0	0	0.0	0	0
	S.D.	0/0	0	0	0.0	0	0.00	0	0	0	0/0	0.0	0	0	0.0	0	0
TOTAL	LS	19/13	524	287	54.8	3047	5.81	19	21	53	30/184	67.3	26	19	0.7	7т	1

CAREER RECORD AS A STARTER: (7-6; .538) - 2002 (4-1), 2004 (3-5).

### **PLAYOFFS**

2001 PHIL.	0/0	0	0	0.0	0	0.00	0	0	0	0/0	0.0	0	0	0.0	0	0
2002 PHIL.	0/0	0	0	0.0	0	0.00	0	0	0	0/0	0.0	0	0	0.0	0	0
2003 PHIL.	0/0	0	0	0.0	0	0.00	0	0	0	0/0	0.0	0	0	0.0	0	0
TOTALS	0/0	0	0	0.0	0	0.00	0	0	0	0/0	0.0	0	0	0.0	0	0

CAREER PLAYOFF RECORD AS A STARTER: (0-0; .000).

### **ADDITIONAL CAREER STATISTICS**

**FUMBLES/LOST:** (5/2) - 2002 (2/1), 2004 (3/1).

PLAYOFF FUMBLES/LOST: (o/o).

**CAREER HIGHS: PASSING - Atts.** 51 vs. Buf. 12/5/04, **Cmps.** 25 (twice) last vs. Cle. 12/26/04, **Yds.** 303 vs. Buf. 12/5/04, **TDs** 3 vs. Buf. 12/5/04, **Long** 53-yd. (to Cecil Martin) vs. Was. 12/15/02, **Comp. Pct. (min. 10 att.)** 71.4% at TB 1/6/02; **RUSHING** - **Atts.** (twice) last at SF 11/28/04, **Yds.** 7 at Sea. 11/21/04, **Long** 17 at Sea. 11/21/04, **TD** 1 at Sea. 11/21/04.

MILESTONES: First NFL game, completion and TD: at TB 1/6/02; First start: vs. StL 12/1/02; First rushing TD: at Sea. 11/21/04.


### FEELEY GAME-BY-GAME

THE FOLLOWING STATISTICS REFLECT ONLY GAMES THAT FEELEY PLAYED ON OFFENSE.

2001 PHILADELPHIA EAGL				P	PASSIN	G					R	USHING				TOTAL	
DATE OPP W/L	GP/GS	ATT	CMP	Рст	Yds	TD	INT	LG	SACK/YDS	Rat	Απ	Yds	Avg	LG	TD	NET YDS	Pct. Offense
Jan 6 @ TB W	1/0	14	10	71.4	143	2	1	27	0/0	114.0	0	0	0.0	0	0	143	48.3
2002						ASSIN(	3						ISHING				TOTAL
DATE OPP W/L	GP/GS	ATT	CMP	Рст	Yds	TD	INT	LG	Sack/Yds	Rat	Атт	Yds	Avg	LG	TD	NET YDS	Pct. Offense
Nov 25 @ SF W	1/0	3	3	100.0	17	1	0	8	0/0	129.9	2	-3	-1.5	-1	0	14	4.1
DEC 1 STL W	1/1	30	14	46.7	181	0	0	41	3/24	66.1	2	3	1.5	4	0	160	60.4
DEC 8 @ SEA W	1/1	35	21	60.0	190	2	1	22	0/0	81.8	3	0	0.0	1	0	190	60.1
Dec 15 Was W	1/1	28	16	57.1	220	2	1	53	2/10	91.4	2	5	2.5	6	0	215	67.2
DEC 21 @ DAL W	1/1	33	19	57.6	253	1	2	41	1/8	66.9	2	2	1.0	4	0	247	68.8
DEC 28 @ NYG L	1/1	25	13	52.0	150	0	1	35	1/6	53.8	1	-1	-1.0	-1	0	143	68.4
TOTALS	6/5	154	86	55.8	1011	6	5	53	7/48	75.4	12	6	0.5	6	0	969	53.5
2004 MIAMI DOLPHINS					р	ASSING						RII	ISHING				TOTAL
	GP/GS	Атт	CMP	Рст	YDS	TD	INT	LG	SACK/YDS	RAT	Атт	Yps	Avg	LG	TD	NET YDS	PCT. OFFENSE
SEP 11 TEN L	1/0	31	21	67.7	168	1	1	19	2/11	78.4	0	0	0.0	0	0	157	59.7
SEP 19 @ CIN L	1/1	39	21	53.8	218	1	2	37	2/17	57.4	1	3	3.0	3	0	204	90.3
SEP 26 PIT L	1/1	27	13	48.1	137	0	2	36	3/20	32.5	4	1	0.3	2	0	118	69.8
Ост 10 @ NE L	1/0	2	1	50.0	6	0	0	6	0/0	56.3	0	0	0.0	0	0	6	2.0
Nov 7 Arı L	1/0	15	6	40.0	129	0	1	38	1/6	43.5	0	0	0.0	0	0	123	30.5
Nov 21 @ Sea L	1/1	45	23	51.1	229	1	2	28	3/11	54.8	1	7	7.0	7т	1	225	78.1
Nov 28 @ SF W	1/1	33	17	51.5	159	2	1	25T	1/8	72.7	4	2	0.5	2	0	153	76.5
DEC 5 BUF L	1/1	51	25	49.0	303	3	5	36	1/6	47.7	0	0	0.0	0	0	297	73.7
DEC 12 @ DEN L	1/1	35	17	48.6	170	1	1	21	4/26	60.4	2	2	1.0	2	0	146	68.2
DEC 20 NE W	1/1	35	22	62.9	198	1	0	21T	4/19	87.6	2	-2	-1.0	-1	0	177	76.6
DEC 26 CLE W	1/1	43	25	58.1	176	1	0	18T	2/12	75.3	0	0	0.0	0	0	164	58.6
Totals	11/8	356	191	53.7	1893	11	15	38	23/136	61.7	14	13	0.9	7т	1	1770	59.6
2005					р	ASSING	;					RII	ISHING				TOTAL
DATE OPP W/L	GP/GS	ATT	CMP	Рст	Yps	TD	ÎNT	LG	SACK/YDS	RAT	Атт	Yps	Avg	LG	TD	NET YDS	PCT. OFFENSE
SED 11 DEN W	1/0	Λ	0	0.0	0		Λ	-0	0/0			0	0.0	-0		0	0.0







**Position:** Comerback **Height, Weight:** 5-11, 200 **Born:** 10/8/82 in Canton, 0H

College: Ohio State

High School: Glen Oak, Canton, OH NFL Experience: 2nd (Ist as an Eagle) Acquired by Eagles: FA [Min.] 2006 Originally joined NFL: D3-O5 (80th selection overall) by Minnesota)

Dustin Fox was promoted to the Eagles 53-man roster on 9/19/06, after originally joining the team's practice squad on 9/4/06. The Vikings third round draft choice in 2005, 80th overall, he was sidelined for his entire rookie campaign after suffering a broken arm in training camp. Minnesota released Fox as part of their final roster cutdown of 2006.

#### BIRDSEED:

• Brother, Derek Fox, played at Penn State and was with the Indianapolis Colts from 2000-2001. Uncle, Tim Fox, was a 1st round draft choice in 1976 out of Ohio State and played 11 seasons in the NFL with New England (1976-81), San Diego (1982-84) and the LA Rams (1985-86). He tallied 17 career INTs with the Patriots to rank 13th in team history. Uncles Kenny Kuhn, Dick Kuhn, and Mark Stier were also starters at OSU

### PERSONAL:

- Married to Nicole. Has two labs, Buster and Champ
- A first-team Division I AP All-Ohio selection on defense as a junior and senior at Glen Oak HS in Canton, OH. A SuperPrep first-team All-American. Started for 3 years in high school and recorded 12 INTs. As a senior rushed for 1,351 yds. and 10 TDs
- · Also lettered 4 times in track and basketball
- Active in Fellowship of Christian Athletes and Athletes in Action during college
- Earned his degree in communications. A three-time OSU scholar-athlete and two-time CoSIDA District IV All-Academic Team honoree

### COLLEGE:


Played in 47 games (37 starts) as a Buckeye, finishing his career with 7 INTs and 214 tackles. A three-time All-Big Ten honoree, finished his senior season with 28 tackles, 3 KDs and 1 FF despite missing the first three games with a broken arm. Started all 13 games as a junior, totalling 77 tackles, 3 INTs, 9 KDs, and 3 TFLs, on his way to 2nd-team All-Big Ten honors. Led the team as a sophomore with 14 KDs and made 84 tackles and 3 INTs. Was voted Buckeyes' most outstanding 1st-year defensive player in 2001, with 28 tackles at both safety and corner. Came to Ohio State as a FS, but was moved to CB as a freshman.

### INJURY HISTORY:

Suffered broken arm during training camp and was placed on Injured Reserve on 8/29/05.







**Position:** Comerback **Height, Weight:** 6-0, 200 **Born:** 6/15/79 in Uniontown, PA

College: Western Illinois

High School: Brownsville, Brownsville, PA NFL Experience: 6th (1st as an Eagle) Acquired by Eagles: FA (NY6) 2006 Originally joined NFL: D3-01 (78th selection overall) by NY Giants)

A change of scenery and a change of name came in 2006 as William James, formerly Will Peterson, signed with the Philadelphia Eagles on October 31. An exceptional cover corner with great size, James was originally a third round draft pick of the New York Giants in 2001. A physical player, his 2005 season was shortened by a recurring back injury that landed him on the inactive list for 10 straight weeks before he was finally placed on the Injured Reserve list in December. After a tremendous rookie performance in 2001, James became a regular on the Giants defense when healthy. He rebounded from a stress fracture in his vertebra that sidelined him for much of 2003, and went on to enjoy his best NFL campaign in 2004.

#### **CAREER HIGHLIGHTS:**

- After being inactive for week 1 of 2005, started 2 games at RCB before being inactive for the next 10 games. Was later placed on IR (back)
- Posted career highs in starts (15), tackles (69), knockdowns (14) and INTs (2) in 2004

- Recorded 8 tackles, 1 KD and 1 FF vs. Was. (9/19/04)
- Started all 5 games in which he played at RCB at the beginning of the 2003 season, before being placed on IR (11/11)
- Started all 12 regular season games in which he played at RCB, in addition to the NFC Wild Card playoff at SF, in 2002. Tied for team lead with 2 INTs
- For the 2nd straight week, sealed the Giants victory with a INT with less than 2 minutes remaining in the 4th quarter vs. Sea. (9/22/02)
- Played most of the game at StL (9/15/02) with a dislocated toe and clinched the Giants victory with a diving INT of Kurt Warner with 1:43 left in the 4th qtr.
- Replaced Will Allen at LCB in the 2nd quarter vs. Dal. (11/4/01). Made 3 tackles and his 1st career INT (QB Clint Stoerner)
- Made first career start at RCB for the injured Jason Sehorn at Den. (9/10/01). Finished with a team-high 8 tackles and 1 KD

#### PERSONAL:

- Was active in a number of NY Giants community projects such as: the YMCA of Greater New York,
   Muscular Dystrophy Association's Muscle Team, the
   New Hope Foundation's substance abuse rehab adolescent unit, the National Education Association's
   "Read Across America Program," and the Carlstadt
   D.A.R.E. program
- In 2005, made a financial contribution to Habitat for Humanity International's Katrina Relief Fund
- Full name: William James

### **COLLEGE:**

Played two seasons at Michigan before completing his collegiate career at Western Illinois. Played in 21 games (2 starts) for the Wolverines from '97-98, before starting 10 games for the Leathernecks in 2000. Finished his three-year college career with 96 tackles, 9 INTs (2 for TDs), 2 sacks and 11 TFLs. Was an 3rd-team AP All-America selection and a 1st-team All-Gateway Conference pick in 2000, after posting 46 tackles, 2 sacks and 5 INTs (161 yds. and a TD). Redshirted in '99 after transferring from Michigan to Youngstown State and then to Western Illinois. Played in 9 games for Michigan in 1998 and led the Wolverines with 4 INTs, including one for a TD, and had 25 tackles. Appeared in every game as a freshman at Michigan in 1997, recording 25 tackles.

### INJURY HISTORY:

Was inactive vs. Arz. (9/11/05) while recovering from preseason knee injury, but started 2 games at RCB





before being inactive for the next 10 games with a back injury. Was placed on IR on 12/7/05. After appearing in

the first 5 games of 2003 was inactive for the next 4

games with a stress fracture in his lower back until

being placed on IR on 11/11/03. Left game in 1st qtr. vs. Dal. (12/15/02) after suffering a burner and did not play the following week. Suffered a concussion at Hou. (11/24/02) and was inactive the next two games.

						•		•						
		WILLI	AM .	JAN	1ES	' CAF	733:	? <b>5</b> T.	AT	51		5		
			TA	CKLES		QUARTE	RBACK	PASS	ES D	EFEN	DED			
YEAR	TEAM	GP/GS	Solo	Ast	Тот	SACKS	Hur	INT	YDS	LG	KD	FF	FR	STT
2001	NYG	16/5	47	5	52	0.0	0	1	0	0	8	0	0	2
2002	NYG	13/13	36	4	40	0.0	0	2	1	1	8	0	0	0
2003	NYG	5/5	24	6	30	0.0	0	0	0	0	2	0	0	0
2004	NYG	16/15	61	8	69	0.0	0	2	9	9	14	1	0	0
2005	NYG	2/2	6	2	8	0.0	0	0	0	0	0	0	0	0
TOTAL	S	52/40	174	25	199	0.0	0	5	10	9	32	1	0	2
<b>PLAYO</b>	FFS													
2002	NYG	1/1	4	0	4	0.0	0	0	0	0	0	0	0	0
CAREE	R HIGHS	S: TACKLES	- Total	8 (thr	ee tim	es) last v	s. Was.	9/19/0	04. <b>S</b> (	olo 7	(four	time	es) la	ist at

CAREER HIGHS: TACKLES - Total 8 (three times) last vs. Was. 9/19/04, Solo 7 (four times) last at Ari. 11/14/04; INTs - 1 (five times) last at Dal. 10/10/04, Long 9 at Dal. 10/10/04.

MILESTONES: First game and start: at Den. 9/10/01; First INT: vs. Dal. 11/4/01 (QB Clint Stoener).

### JAMES GAME-BY-GAME

2001 New That	YORK G Opp	IANTS W/L		s	A	Т	SAC	Hur	INT	Yds	LG	KD	FF	FR
SEP 10 @	DEN			7	1	8	0.0	0	0	0	0	1	0	0
		L	1/1											
SEP 23 @	KC	W	1/0	2	0	2	0.0	0	0	0	0	0	0	0
SEP 30	NO	W	1/0	3	0	3	0.0	0	0	0	0	2	0	0
0ст 7	WAS	W	1/0	0	1	1	0.0	0	0	0	0	0	0	0
Ост 14 @	STL	L	1/0	4	0	4	0.0	0	0	0	0	0	0	0
Oct 22	PHI	L	1/1	4	1	5	0.0	0	0	0	0	0	0	0
Ост 28 @	WAS	L	1/1	5	0	5	0.0	0	0	0	0	1	0	0
Nov 4	DAL	W	1/0	3	0	3	0.0	0	1	0	0	1	0	0
Nov 11 @	Ari	W	1/0	1	0	1	0.0	0	0	0	0	1	0	0
Nov 19 @	Min	L	1/0	5	1	6	0.0	0	0	0	0	0	0	0
Nov 25	0ak	L	1/0	1	0	1	0.0	0	0	0	0	1	0	0
DEC 9 @	DAL	L	1/0	0	0	0	0.0	0	0	0	0	0	0	0
DEC 15	Ari	W	1/0	7	0	7	0.0	0	0	0	0	0	0	0
DEC 23	SEA	W	1/0	1	1	2	0.0	0	0	0	0	0	0	0
DEC 30 @	Рні	L	1/1	2	0	2	0.0	0	0	0	0	0	0	0
AN 6	GB	L	1/1	2	0	2	0.0	0	0	0	0	1	0	0
TOTALS			16/5	47	5	52	0.0	0	1	0	0	8	0	0

2002 Date	Орр	W/L	P/S	s	Α	Т	Sac I	lur	INT	Yds	LG	KD	FF	FR
SEP 5	SF	Ĺ	1/1	6	1	7	0.0	0	0	0	0	0	0	0
SEP 15 @	STL	W	1/1	4	0	4	0.0	0	1	0	0	1	0	0
SEP 22	SEA	W	1/1	2	0	2	0.0	0	1	1	1	1	0	0
SEP 29 @	Arı	L	1/1	2	0	2	0.0	0	0	0	0	0	0	0
0ст 6 @	DAL	W	1/1	2	0	2	0.0	0	0	0	0	1	0	0
Ост 13	ATL	L	0/0			- 1	NACTI	VE/	TOE					
0ст 28 @	Рні	L	1/1	6	1	7	0.0	Ó	0	0	0	0	0	0
Nov 3	IAX	W	1/1	3	1	4	0.0	0	0	0	0	1	0	0
Nov 10 @	Min	W	1/1	2	0	2	0.0	0	0	0	0	0	0	0
Nov 17	WAS	W	1/1	4	1	5	0.0	0	0	0	0	2	0	0
Nov 24 @	Hou	L	1/1	1	0	1	0.0	0	0	0	0	1	0	0
DEC 1	TEN	L	0/0			- 1	NACTI	VE/	CONC	USSI	NC			
DEC 8 @	WAS	W	0/0			- 1	NACTI	VE/I	CONC	USSI	NC			
DEC 15	DAL	W	1/1	2	0	2	0.0	Ó	0	0	0	0	0	0
DEC 22 @	IND	W	1/1			- 1	NACTI	VE/I	NECK					
DEC 28	PHI	W	1/1	2	0	2	0.0	Ó	0	0	0	1	0	0
TOTALS			13/13	36	4	40	0.0	0	2	1	1	8	0	0
PLAYOFFS			, -											
Jan 5 @	SF	L	1/1	4	0	4	0.0	0	0	0	0	0	0	0

2003 Date	Орр	W/L	P/S	s	A	Т	SAC	Hur	INT	Yos	LG	KD	FF	FR
SEP 7	STL	W	1/1	5	0	5	0.0	0	0	0	0	0	0	0
SEP 15	DAL	L	1/1	6	1	7	0.0	0	0	0	0	0	0	0
SEP 21 @	WAS	W	1/1	3	0	3	0.0	0	0	0	0	1	0	0
0ст 5	MIA	L	1/1	6	1	7	0.0	0	0	0	0	0	0	0
0ст 12 @	NE	L	1/1	4	4	8	0.0	0	0	0	0	1	0	0
0ст 19	Рні	L	0/0		- 11	VAC	TIVE/	BACK						
0ст 26 @	Min	W	0/0		- 11	VAC	ΓΙΥΕ/	BACK						
Nov 2 @	NYJ	W	0/0		- 11	VAC	ΓΙΥΕ/	BACK						
Nov 9	ATL	L	0/0		- 11	VAC	ΓΙΥΕ/	BACK						
	- 1	PLACED	ON T	HE İNJI	URE	RE	SERVE	LIST	ON :	11/11				
TOTALS			5/5	24	6	30	0.0	0	0	0	0	2	0	0
2004			- 10			_	_			.,			_	_
DATE	OPP	W/L		<u> </u>	A		SAC		INT	YDS	LG	KD	FF	
SED 12 @	Pui	- 1	1/1	5	Λ	5	0.0	Λ	Λ	Λ	Λ	Λ	Λ	Λ

2004														
DATE	OPP	W/L	P/S	S	Α	Т	SAC	Hur	INT	Yds	LG	KD	FF	FR
SEP 12 @	Рні	L	1/1	5	0	5	0.0	0	0	0	0	0	0	0
SEP 19	WAS	W	1/1	7	1	8	0.0	0	0	0	0	1	1	0
SEP 26	CLE	W	1/1	3	0	3	0.0	0	0	0	0	1	0	0
0ст 3 @	GB	W	1/1	1	3	4	0.0	0	1	0	0	2	0	0
Ост 10 @	DAL	W	1/1	5	0	5	0.0	0	1	9	9	1	0	0
Ост 24	DET	L	1/1	3	0	3	0.0	0	0	0	0	1	0	0
0ст 31 @	MIN	W	1/1	2	1	3	0.0	0	0	0	0	1	0	0
Nov 7	Сні	L	1/1	2	0	2	0.0	0	0	0	0	0	0	0
Nov 14 @	Ari	L	1/1	7	0	7	0.0	0	0	0	0	0	0	0
Nov 21	ATL	L	1/1	3	0	3	0.0	0	0	0	0	0	0	0
Nov 28	Рні	L	1/1	2	0	2	0.0	0	0	0	0	0	0	0
DEC 5 @	WAS	L	1/1	1	0	1	0.0	0	0	0	0	1	0	0
DEC 12 @	Bal	L	1/1	5	1	6	0.0	0	0	0	0	2	0	0
DEC 18	PIT	L	1/1	4	0	4	0.0	0	0	0	0	2	0	0
DEC 26 @	CIN	L	1/0	6	0	6	0.0	0	0	0	0	1	0	0
Jan 2	DAL	W	1/1	5	2	7	0.0	0	0	0	0	1	0	0
TOTALS			16/15	61	8	69	0.0	0	2	9	9	14	1	0

			., .							-				
2005 Date	Орр	W/L	P/S	S	A					Yds	LG	KD	FF	FR
SEP 11	Arı	W	0/0		I۱	IACT	IVE/H	(NEE						
SEP 19 @	NO	W	1/1	3	1	4	0.0	0	0	0	0	0	0	0
SEP 25 @	SD	L	1/1	3	1	4	0.0	0	0	0	0	0	0	0
0ст 2	STL		0/0		IN	IACT	IVE/E	BACK						
0ст 16 @	DAL		0/0				IVE/E							
Ост 23	DEN		0/0				IVE/E							
Ост 30	WAS		0/0				IVE/E							
Nov 6 @	SF		0/0				IVE/E							
Nov 13	Min		0/0				IVE/E							
Nov 20	Рні		0/0		IN	IACT	IVE/E	BACK						
Nov 27 @	SEA		0/0		IN	IACT	IVE/E	BACK						
DEC 4	DAL		0/0				IVE/E							
		Dr + emp		1						40/7				


 PLACED ON THE INJURED RESERVE LIST ON 12/7

 OTALS
 2/2
 6
 2
 8
 0.0
 0
 0
 0
 0
 0
 0
 0
 0
 0
 0
 0
 0
 0
 0
 0
 0
 0
 0
 0
 0
 0
 0
 0
 0
 0
 0
 0
 0
 0
 0
 0
 0
 0
 0
 0
 0
 0
 0
 0
 0
 0
 0
 0
 0
 0
 0
 0
 0
 0
 0
 0
 0
 0
 0
 0
 0
 0
 0
 0
 0
 0
 0
 0
 0
 0
 0
 0
 0
 0
 0
 0
 0
 0
 0
 0
 0
 0
 0
 0
 0
 0
 0
 0
 0
 0
 0
 0
 0
 0
 0
 0
 0
 0
 0
 0
 0
 <t









**Position:** Wide Receiver Height, Weight: 6-0. 196 Born: 11/10/80 in Sacramento. CA

College: Tennessee

**High School:** Grant, Sacramento, CA **NFL Experience:** 5th (1st as an Eagle) Acquired by Eagles: Trade (NO) 2006 Originally joined NFL: D1a-02 (13th selection overall) by New Orleans)

One of the NFL's most dangerous deep threats, Stallworth was acquired via trade from the New Orleans Saints on 8/28/06, in return for LB Mark Simoneau and a conditional 4th round pick in the 2007 draft. The lightning fast Stallworth is entering his fifth professional season after originally being drafted by the Saints with the 13th overall pick in the 2002 draft. In four seasons, he has caught four game-winning touchdown passes and has recorded 9 100-yard receiving games.

### BIRDSEED:

 For more information about Stallworth, please visit DonteStallworth.com

### CAREER HIGHLIGHTS:

- In 56 career games (32 starts) with the Saints, had 45 recepts. of 20 yds.-or-more, with 12 of his 23 TDs traveling at least 25 yds. Four of his TD grabs have been game winners, including 2 in 2004
- Has notched 9 100-yd. receiving games in his career

- Started 13 games in 2005 and assumed the No.1 receiver role after Joe Horn was sidelined by injury. Posted career-highs in recepts. (70) and vds. (945) and hauled in 7 TDs, his highest total since setting the Saints rookie team-record (8) in 2002
- Had a career-high 2 TD recepts, at NE (11/20/05)
- Caught 8 passes for a career-high 141 vds. vs. NYG (9/19/05)
- Had 9 catches for 109 vds. vs. SF (9/19/04), including a season-long 45 yarder. His 16-yd. TD with 1:01 remaining lifted the Saints to a 30-27 win
- Set a career high with 10 catches (122 yds. & 1 TD) vs. Den. (11/21/04)
- Posted a career-long 26-yd. run at Atl. (11/28/04)
- Hauled in a 7-vd. TD pass with 38 seconds remaining to lift the Saints to a 21-17 win at TB (12/19/04)
- His 19.4-yd/catch avg. led the club in 2003
- Hauled in a career-long TD pass (76 vds.) vs. Dal. (12/28/03). Finished the day 3-114-1TD receiving
- Caught a 42-yd. pass at Jax. (12/21/02), that started a memorable, lateral-filled final TD play as time expired in a loss
- Made the most of his only catch at Atl. (10/19/03), a 69-yd. TD grab. It was his first start of the season, but he suffered a left quadriceps injury in the contest
- One of the most productive NFL rookies in 2002, recording 42 catches for 594 vds. (14.1-vd. avg.) and 8 TDs. Receptions tied for 4th-highest total by a rookie in Saints history and his vardage total was 3rd all-
- His 8 TD catches in 2002 led all NFL rookies and set a team rookie record. His receptions ranked 3rd in the NFL among rookies
- Set his rookie season highs with 6 catches for 111 yds., including a 57-yard TD at Cin. (12/22/02)
- His 7-yd. TD grab sparked a come-from-behind win with under two minutes left at Car. (11/10/02)
- With his TD catch vs. Det. (9/29/02), became the first rookie in 20 years to catch a touchdown in his first four NFL games. In 1982, Washington WR Charlie Brown set the league record with a TD reception in his first five contests
- Had 4 catches for 43 vds., including a 29-vd. TD with 1:11 left to give the Saints a 29-23, come-from-behind win at Chi. (9/22/02)
- In his NFL debut at TB (9/8/02), started and had 4 recepts. for 63 yds., including a 41-yard TD that gave the Saints a 20-10 lead in 4th gtr.







- Starred at Grant HS as a wide receiver and cornerback. As a senior, was an all-state defensive back and was voted California POY in addition to earning USA Today honorable mention All-American. That year led his team to state semifinals with 56 recepts, for 1.289 vds. and 23 TDs, while averaging 31 vds, per kickoff return and 27 yds. per punt return. Also had 77 tackles and 4 INTs
- Also starred on the track team in sprints and jumping
- · Older brother, Larry, played WR for the London Monarchs of NFL Europe and for the Arena Football League's San Jose Sabercats. He also went to training camp with the San Diego Chargers
- Has mentored youth football teams in the New Orleans Recreation Department and was a participant in Hurricane Katrina relief efforts
- Majored in psychology
- Full name: Donté Lamar Stallworth

#### COLLEGE:

In his three year Tennessee career (entered the draft after his junior season), caught 99 passes for 1,747 vds. (17.6 avg.) and 13 TDs. His reception total ranked 14th in school history while his vardage total ranked oth. As a junior earned 2nd-team All-SEC honors. Played in 9 games (7 starts) that year, and finished 2nd on team with 41 recepts, for 821 yds. (20.0 avg.) and 10 TDs. As a sophomore in 2000, finished 2nd on squad with 35 recepts. for 519 vds. (14.8 avg.) and 2 TDs.

#### INJURY HISTORY:

Underwent offseason arthroscopic shoulder surgery in 2006. Suffered a left quadriceps injury at Atl. (10/19/03), and was inactive the following two weeks. Returned for one game vs. Atl. (11/16) but suffered an ankle injury that sidelined him for the next three weeks. Suffered a left hamstring injury at Det. 9/29/02, and was inactive the following three weeks.

DONTÉ STALLWORTH'S CAREER STATISTICS													
				R	ECEIVI	NG		RUSHI					
YEAR	TEAM	GP/GS	No	YDS	Avg	LG	TD	ATT	YDS	Avg	LG	TD	STT
2002	N.O.	13/7	42	594	14.1	57T	8	2	2	1.0	4	0	NA
2003	N.O.	11/3	25	485	19.4	76т	3	1	3	3.0	3	0	NA
2004	N.O.	16/9	58	767	13.2	45	5	6	37	6.2	26	0	NA
2005	N.O.	16/13	70	945	13.5	43	7	2	2	1.0	3	0	NA
TOTAL	<u>C</u>	56/32	105	2701	1/12	76T	23	11	44	40	26	Λ.	N/A

		PUN	IT RETU	IRNS	KIC						
	No.	FC	YDS.	Avg.	LG	TD	No.	YDS.	Avg.	LG	TD
2002	0	0	0	0.0	0	0	0	0	0.0	0	0
2003	5	1	44	8.8	18	0	8	171	21.4	28	0
2004	6	1	6	1.0	4	0	0	0	0.0	0	0
2005	7	1	52	7.4	27	0	0	0	0.0	0	0
TOTALS	18	3	102	5.7	27	0	8	171	21.4	28	0

#### ADDITIONAL CAREER STATISTICS

100-YD, RECEIVING GAMES: (9) - 2002 (1), 2003 (2), 2004 (3), 2005 (3)

FUMBLES/LOST: (1/1) - 2003 (1/1).

CAREER HIGHS: RECEIVING - Recepts. 10 vs. Den. 11/21/04, Yds. 141 vs. NYG 9/19/05, Long 76t vs. Dal. 12/28/03, **TDs:** 2 at NE 11/20/05.

MILESTONES: First game, start, reception and TD: at TB 9/8/02 (QB Aaron Brooks); First 100-yd. receiving game: 111 yds. at Cin. 12/22/02.









	STALLWORTH GAME-BY-GAME																		
2002 NE	w Orl	EANS SAI	NTS							2004									
DATE		OPP.	W/L	P/S	No	YDS	Avg	LG	TD	DATE		OPP.	W/L	P/S	No	YDS	Avg	LG	TD
SEP 8	@	TB	Ŵ	1/1	4	63	15.8	41T	1	SEP 12		Sea	Ĺ	1/1	3	36	12.0	16	0
SEP 15		GB	W	1/0	4	59	14.8	34T	1	SEP 19		SF	W	1/1	9	113	12.6	45	1
SEP 22	@	Сні	W	1/0	4	43	10.8	29т	1	SEP 26	@	STL	W	1/1	5	65	13.0	21	0
SEP 29	@	DET	L	1/1	3	14	4.7	. 9	1	0ст 3	@	Ari	Ļ	1/1	5	45	9.0	17	0
0ст 6	_	Pit	W	0/0			HAMSTRII			0ст 10		TB	Ļ	1/0	1	27	27.0	27	0
0ст 13	@	WAS	W	0/0			HAMSTRII			0ст 17		Min	L	1/1	4	34	8.5	16	0
Ост 20		SF	W	0/0			HAMSTRII			0ст 24	@	OAK	W	1/0	1	15	15.0	15	0
OCT 27		ATL	L	1/0	2	29	14.5	20	0	Nov 7	@	SD	L	1/0	0	0	0.0	0	0
Nov 10	@ @	CAR	W	1/1	3	65 18	21.7	38	1	Nov 14		KC	W	1/1	3	11	3.7	6	0
Nov 17 Nov 24	ш	ATL Cle	L	1/0 1/1	2	18 24	9.0 12.0	12т 18	1	Nov 21 Nov 28	@	Den Atl	L	1/0	10	122 20	12.2 10.0	30T	1
DEC 1		TB	W	1/0	1	9	9.0	10	0	DEC 5	w	CAR	Ĺ	1/0	2	44	14.7	15 25т	1
DEC 1	@	BAL	W	1/0	3	57	19.0	28T	1	DEC 12	@	DAL	W	1/0	5	113	22.6	35	0
DEC 8	w	MIN	L	1/1	4	42	10.5	17	0	DEC 12 DEC 19	@	TB	W	1/1	2	29	14.5	22	1
DEC 13	@	CIN	i	1/1	6	111	18.5	57T	1	DEC 19		ATI.	W	1/1	2	62	31.0	39T	1
DEC 22	6	CAR	- i	1/1	4	60	15.0	28	0	IAN 2	@	CAR	W	1/1	3	31	10.3	21	Ō
TOTALS		CAR		13/7	42	594	14.1	57T	8	TOTALS		CAR	**	16/9	58	767	13.2	45	- 5
IOIALS				1) 1	72	374	17.1	5/ 1	U	TOTALS				10//	50	101	13.2	73	,
2003										2005									
DATE		OPP.	W/L	P/S	No	YDS	Avg	LG	TD	DATE		OPP.	W/L	P/S	No	YDS	Avg	LG	TD
SEP 7	@	Sea	L	1/0	8	101	12.6	30	0	SEP 11	@	Car	W	1/1	4	47	11.8	29	0
SEP 14		Hou	W	1/0	2	46	23.0	35T	1	SEP 19		NYG	L	1/1	8	141	17.6	33	0
SEP 21	@	TEN	L	1/0	2	20	10.0	15	0	SEP 25	@	Min	L	1/1	0	0	0.0	0	0
SEP 28		IND	L	1/0	1	17	17.0	17	0	0ст 2		Buf	W	1/1	8	129	16.1	26	0
0ст 5	@	Car	L	1/0	1	15	15.0	15	0	0ст 9	@	GB	Ļ	1/1	1	6	6.0	_6	0
Ост 12	_	Сні	W	1/0	1	21	21.0	21	0	0ст 16	_	ATL	Ļ	1/1	7	83	11.9	27T	1
0ст 19	@	ATL	W	1/1	1	69	69.0	69т	1	0ст 23	@	STL	Ļ	1/0	4	53	13.3	18	1
0ст 26	_	CAR	L	0/0		ACTIVE/				0ст 30		MIA	Ļ	1/1	3	52	17.3	29	0
Nov 2	@	TB	W	0/0		ACTIVE/(		-		Nov 6		Сні	Ļ	1/0	3	37	12.3	16	1
Nov 16		ATL	W	1/1	1	5 ACTIVE /	5.0	5	0	Nov 20	@	NE	L	1/1	6	76	12.7	26	2
Nov 23	@	Рні	L	0/0		ACTIVE/				Nov 27	@	NYJ	W	1/1	5	48	9.6	21T	1
Nov 30	@	WAS	W	0/0		ACTIVE/				DEC 4		TB	Ļ	1/1	3	20	6.7	11	0
DEC 7		TB	L	0/0		ACTIVE/		12	•	DEC 12	@	ATL	Ļ	1/1	5	43	8.6	10	0
DEC 14 DEC 21	@	NYG	W	1/0	2	23 54	11.5 18.0	13 42	0	DEC 18 DEC 24		CAR	Ļ	1/1 1/1	5	102 47	20.4	43	1
DEC 21 DEC 28	@	JAC Dal	L W	1/1	3		38.0	42 76T	0		@	Det TB	Ļ	1/1	6	47 61	23.5	32	
		DAL	٧V			114				JAN 1	W.	ΙΒ	L				10.2	15	<u>0</u>
TOTALS				11/3	25	485	19.4	76т	3	TOTALS				16/13	70	945	13.5	43	/





# 2006 PHILADELPHIA EAGLES STATISTICS - WON 10, LOST 6

09/10 W		24-10		ат Н	ousto	N			70,180	Rushing		No.		Yps	Av	'G	LONG	TD
09/17 L		24-30	OT		York (				69,241	WESTBROOK		240		1217	5.	1	71т	7
09/24 W		38-24	٠.		AN FRA				68,166	BUCKHALTER		83		345	4.		20	2
10/02 W		31-9			EN BAY	NCISCO			69,222	McNabb		32		212	6.		37	3
10/02 W		38-24		DALI					69,268	GARCIA		25		87	3.		12	0
10/05 W		24-27			EW ORI	EANC			68,269	MOATS		22		69	3.		13	0
10/13 L		21-23			амра В				65,808	R. Brown		3		24	8.		15T	1
10/22 L 10/29 L		6-13			SONVIL				69,249			4		18	4.			0
'.	,								,	MAHE		4 5				_	11	-
11/12 W		27-3			HINGTO				69,143	TAPEH		_		9	1.		4	0
11/19 L		13-31			NESSEE				69,232	FEELEY		1		3	3.		3	0
11/26 L		21-45			IDIANA	POLIS			57,296	<u>J</u> ohnson		1		0	0.		0	0
12/04 W		27-24			OLINA				69,098	EAGLES		416		1984	4.		71T	13
12/10 W		21-19			/ASHING				84,164	OPPONENTS		489		2182	4.	.5	70т	12
12/17 W		36-22		at N	EW YOR	RK GIANTS	5		78,657	_								
12/25 W	1	23-7		at D	ALLAS				62,839	RECEIVING		No.		YDS	Av	'G	Long	<u>TD</u>
12/31 W	1	24-17		ATL/	NTA				69,341	WESTBROOK		77		699	9.	.1	52T	4
										SMITH		50		611	12.	.2	65	5
T C						F			0	R. Brown		46		816	17.	.7	60т	8
TEAM STATIST	ics					EAGLES			OPP.	Stallworth		38		725	19.	.1	84т	5
TOTAL FIRST D										G. LEWIS		24		348	14.	.5	45T	2
Rushing										BUCKHALTER		24		256	10.	7	55T	1
Passing										BASKETT		22		464	21.		89т	2
PENALTY						17			34	TAPEH		16		85	5.		15	1
3rd Down:	MADE	:/ATT				88/209		83	3/222	SCHOBEL		14		214	15.		60	2
3rd Down I	Рст	<i>'</i>				42.1 .			.37.4	AVANT		7		68	9.	_	18	1
4TH DOWN:	MADE	/ATT				5/11		1	0/21	MAHE		5		23	9. 4.		8	0
4TH DOWN F										EAGLES		323		4309	13.		89T	31
Possession																-		
TOTAL NET YAR										OPPONENTS		309		3367	10.	.9	75	17
Avg. Per GA										INTERCEPTIONS		No.	,	Yds	Ave		Long	TD
TOTAL PLAYS										SHEPPARD		6		157	26.2		102T	1
Avg. Per Pl										DAWKINS		4		38	9.5		38	Ō
NET YARDS RU										M. LEWIS		2		105	52.5		84T	1
Avg. Per GA										S. Brown		1						1
TOTAL RUSH												_		70	70.0		70T	
NET YARDS PA										T. COLE		1		19	19.0		19T	1
										TROTTER		1		17	17.0		17	0
Avg. Per GA										GAITHER		1		16	16.0		16	0
SACKED/YAR										CONSIDINE		1		12	12.0		12	0
GROSS YARD	os	•••••	•••••	•••••	•••••••	4309	•••••		336/	Walker		1		6	6.0	)	6	0
ATT./COMPL										Ramsey		1		-12	-12.0	)	-12	0
COMPLETION										EAGLES		19		428	22.5	5	102T	4
HAD INTERC										OPPONENTS		9		250	27.8	3	66т	2
PUNTS/AVERA										PUNTING	No.	Y	15	Avg	NET	ТВ	ln I	LG B
NET PUNTING	AVG.	•••••	•••••	•••••	/	8/34.9	•••••	82	13/.2	IOHNSON	78	332		42.6	34.9	11		60 0
PENALTIES/YA	RDS .		•••••	•••••	1	12/985	•••••	סע	0/80/	EAGLES	78	332		42.6	34.9	11		60 0
FUMBLES/BALI	L LOS	Γ	•••••	•••••	•••••	26/15	****************	2	25/10	OPPONENTS	82	356		43.5	37.2	9		61 0
Touchdowns											02			73.3	31.2			J. U
RUSHING										PUNT RETURNS		RET	FC		Yds	Avg	Lone	i TD
Passing Returns									_	Мане		18	12		169	9.4	23	3 0
KETUKNS	•••••	•••••	•••••	•••••			•••••	•••••	/	Wynn TM		13	5		131	10.1	22	2 0
Score By Per	IODS			Q1	Q2	Q3	Q4 0	т	PTS	Westbrook		5	3		39	7.8	13	
EAGLES	1003				109	96		0	398	EAGLES		36	20		339	9.4	23	3 0
OPPONENTS				79	86	61		6	328	OPPONENTS		41	13		380	9.3	901	r 1
OTTONENTS				, ,	00	01	70	U	720	KICKOFF RETURNS			No.	,	YDS .	Avg	Louis	TD.
Scoring		TD	Ru	PA	RET	K-PAT	FG	S	PTS								LONG	
AKERS		0	0	0	0	48/48		0	102	MAHE Wynn TM			30		667 863	22.2	64	
			7	4	0	40/40	10/23			WYNN TM			18	-	362	20.1	34	
WESTBROOK		11						0	66	PERRY			3		57	19.0	24	
R. Brown		9	1	8	0			0	54	G. Lewis			2		46	23.0	28	
SMITH		5	0	5	0			0	32	Moats			2		43	21.5	23	
STALLWORTH		5	0	5	0			0	30	SCHOBEL			2		13	6.5	11	
BUCKHALTER		3	2	1	0			0	18	SHEPPARD			1		16	16.0	16	
МсПавв		3	3	0	0			0	18	EAGLES			58		204	20.8	64	
Baskett		2	0	2	0			0	12	OPPONENTS			71	10	647	23.2	41	. 0
G. LEWIS		2	0	2	0			0	12	France Commo			30.0		20.20		40.40	FA:
SCHOBEL		2	0	2	0			0	12	FIELD GOALS	1-1		20-29		30-39		40-49	50+
Avant		1	0	1	0			0	6	AKERS		/0	9/10		3/5		6/8	0/0
S. Brown		1	0	0	1			0	6	EAGLES		/0	9/10		3/5		6/8	0/0
T. COLE		1	0	0	1			0	6	OPPONENTS	0	/0	4/4	4	11/11		9/10	2/3
M. LEWIS		1	0	0	1			0	6	6. J. T. C. L. C. L.	-1				1/			
PATTERSON		1	Ō	Ō	1			0	6	Sacks: T. Cole 8, J. T								
SHEPPARD		1	ŏ	ő	1			ő	6	McCoy 2, Considine				wkins	1, Gaithe	er 1, Ho	od 1, McD	ougle 1,
TAPEH		1	ŏ	ĭ	ō			ő	6	Jones 0.5, Team 40,	Oppone	ents 28						
EAGLES		49	13	31	5	48/48	18/23	ŏ	398	Avenc.(/20)(/0N 2	276)(24	C SUNI)	(400)	76)(4	76)0(2)	C 200	2)(270 20	(c)(//2C
OPPONENTS		36	12	17	7	34/34		ŏ	328	AKERS: (42G) (49N,3	C) ((4.04 C) ((4.04	ひ,つりぼ)	(400)(2	C)(4	( 22N)	)U,280	J)(3/U,25	0)(420,
					•	,	,	-	2-3	38G)(36N)(28G,250	a)(48)	v)(25G,	450,21	41)رن	U,∠3N/ <b>U</b>	PPUN	EN13:(54)	)(טככ)(נ

2-Pt. Conversions: Smith, Eagles 1-1, Opponents 0-1

 $\begin{array}{l} \textbf{Akers:} (42G) (49N,37G) (21G,39N) (40G) (27G) (47G) () (25G,28G) (37G,25G) (42G,38G) (36N) (28G,25G) () (48N) (25G,45G,21G) (41G,23N) \textbf{Opponents:} (34G) (35G) (48G) (23G,54G,46G,54N) (39G) (39G,31G) (30G,44G,62G) (40G,27G) (48N,32G) (36G) (44G) (45G) (31G,45G,32G,35G) (47G,23G,24G) () (45G) \\ \end{array}$ 

PASSING	ATT	CMP	YDS	CMP%	YDS/ATT	TD	TD%	INT	INT%	LONG S	ACK/LOST	RATING
МсПавв	316	180	2647	57.0	8.38	18	5.7	6	1.9	87т	21/140	95.5
GARCIA	188	116	1309	61.7	6.96	10	5.3	2	1.1	65	6/40	95.8
FEELEY	38	26	342	68.4	9.00	3	7.9	0	0.0	89т	1/10	122.9
AKERS	1	1	11	100.0	11.00	0	0.0	0	0.0	11	0/0	112.5
Baskett	1	0	0	0.0	0.00	0	0.0	1 1	100.0	0	0/0	0.0
EAGLES	544	323	4309	59.4	7.92	31	5.7	9	1.7	89т	28/190	96.7
OPPONENTS	525	309	3367	58.9	6.41	17	3.2	19	3.6	75	40/300	73.6

### 2006 DEFENSIVE & SPECIAL TEAMS STATISTICS

	7	TACKLE:	S	For	Qua	RTERE	BACK			
PLAYER	TOTAL	Solo	Asst	Loss	SACKS	Hur	INT	KD	FF	FR
TROTTER, LB	161	97	64	4	0	2	1	2	1	0
Dawkins, FS	155	111	44	5	1	7	4	13	5	0
Considine, S	107	66	41	3	1.5	1	1	5	1	
Jones, LB	93	50	43	3	0.5	2	0	3	0	0
Lewis, SS	87	53	34	3	2	5	2	5	1	0
Cole, DE	84	48	36	6	8	12	1	1	1	1
PATTERSON, DT	82	39	43	3	1.5	4	0	0	0	0 0
McCoy, LB	81	48	33	5	2	1	0	2	3	0
Barber, LB	60	39	21	2	0	7	0	4	2	
Brown, CB	59	46	13	3	0	1	1	5	0	0
GAITHER, LB	58	36	22	0	1	3	1	1	0	0
Walker, DT	56	25	31	2	6	4	1	1	1	0
Thomas, DE	47	21	26	0	6	10	0	4	1	0 2
Howard, DE	43	24	19	5	5	7	0	3	2	2
Hanson, CB	34	23	11	0	0	2	0	12	0	0
Sheppard, CB	31	24	7	0	0	0	6	9	0	1
MIKELL, S	26	17	9	2	0	4	0	1	0	0
Hood, CB	18	13	5	0	1	0	0	2	0	
McDougle, DE	17	11	6	0	1	1	0	0	0	0
RAYBURN, DT	13	10	3	1	0	0	0	0	0	
BUNKLEY, DT	13	8	5	0	0	1	0	1	0	0
RAMSEY, DT	9	2	7	0	0	1	1	0	0	0
James, CB	7	6	1	0	0	0	0	2	0	0
Wynn, CB	7	2	5	0	0	0	0	0	0	0
Kearse, DE	5	4	1	0	3.5	3	0	0	1	0
Daniels, LB	5	3	2	0	0	1	0	0	0	0
TOTALS	1358	826	532	47	40	79	19	76	19	8

### **QUARTERBACK SACKS (40)**

T.Cole (8) - 2 at Hou., 2 vs. NYG, 1 at SF, 1 vs. Dal., 0.5 vs. Jax., 1.5 vs. Ten.

J.Thomas (6) - 1 at Hou., 1 vs. NYG, 1 vs.
Dal., 1 at Was., 2 vs. Atl.

Walker (6) - 1 vs. NYG, 3 vs. Dal., 1 at TB, 1

at Dal

Howard (5) - 1 at SF, 2 vs. Dal., 1 vs. Ten., 1 at Dal.

Kearse (3.5) - 1 at Hou., 2.5 vs. NYG

M.Lewis (2) - 1 at Hou., 1 at SF M.McCoy (2) - 2 vs. Atl. Considine (1.5) - 0.5 vs. Ten., 1 vs. Atl. Patterson (1.5) - 1.5 vs. NYG Dawkins (1) - 1 at Was. Gaither (1) - 1 at NYG

Hood (1) - 1 at Dal. McDougle (1) - 1 at TB Jones (0.5) - 0.5 vs. Jax.

### INTERCEPTIONS (19)

Sheppard (6) - 2-102 vs. Dal., 1-29 at NO, 1-25 at Ind., 1-0 vs. Car., 1-1 at Dal. Dawkins (4) - 1-0 vs. Dal., 1-38 vs. Car., 1-0 at NYG, 1-0 at Dal.

M. Lewis (2) - 1-21 vs. GB, 1-84 at Was. Brown (1) - 1-70 vs. Was.

T. Cole (1) - 1 -19 at NYG Considine (1) - 1-12 vs. Atl. Gaither (1) - 1-16 at Was. Ramsey (1) - 1-(-12) vs. GB Trotter (1) - 1-17 vs. NYG Walker (1) - 1-6 at NO

### **TOUCHDOWNS (5)**

Brown (1) - vs. Was. (70-yd. INT return - QB Mark Brunell) M. Lewis (1) - at NYG (19-yd. INT return - QB Eli Manning)

M. Lewis (1) - at Was. (84-yd. INT return - QB Jason Campbell)

Patterson (1) - at SF (98-yd. fumble return)

Sheppard (1) - vs. Dal. (102-yd. INT return - QB Drew Bledsoe)

### SINGLE-GAME BESTS

Tackles: 16 (3 times) twice by Brian Dawkins vs. Jax., at NYG & Jeremiah Trotter at NO

Solo Tackles: 11 (twice) both by Brian Dawkins vs. NYG & at NYG

Tackles for Loss: 3 by Darren Howard vs. Dal.

Sacks: 3 by Darwin Walker vs. Dal.

Passes Defensed: 4 by Joselio Hanson vs. Atl. Interceptions: 2 by Lito Sheppard vs. Dal. Forced Fumbles: 2 by Brian Dawkins at NYG Fumble Recoveries: 2 by Mike Patterson at SF Special Teams Tackles: 6 by Quintin Mikell vs. Car.

					SP	ECIAL	TEAMS
	TKLS	BLK	1st	FF	FR	BP	PTS
MIKELL	35	88	21	1	0	1	337
CONSIDINE	26	69	4	0	0	2	265
Short	15	62	18	0	0	0	188
GAITHER	30	52	14	0	0	0	185
Hanson	12	32	17	0	0	2	139
McCoy	18	29	8	1	0	0	135
Roper	10	42	9	0	0	0	132
G.LEWIS	8	13	20	0	0	1	107
AKERS	2	0	0	0	0	0	107
Moats	14	13	8	0	0	1	105
JONES	6	34	1	0	0	0	94
J. THOMAS	5	49	2	0	0	0	94
M.LEWIS	11	38	2	0	0	0	92
Johnson	1	2	0	0	0	2	89
Bartrum	9	27	10	0	0	0	82
Wynn	10	2	9	0	0	6	81
Avant	6	14	5	0	0	0	74
SCHOBEL	0	63	0	0	0	0	74
Barber	5	34	4	0	1	0	73
N.Cole	1	59	0	0	0	0	67
Мане	11	7	3	0	0	6	66
Тарен	8	15	3	0	1	0	65
DANIELS	9	18	4	0	0	0	61
Runyan	0	50	0	0	0	0	52
Andrews	0	52	0	0	0	0	52
HERREMANS	0	52	0	0	0	0	52
Baskett	5	21	4	0	0	0	50
JACKSON	0	39	0	0	0	0	39
W.Thomas	0	33	0	0	0	0	33
SMITH	0	30	0	0	0	0	30
McDougle	1	15	0	0	0	0	29
DORENBOS	2	14	1	0	0	0	28
Hood	2	12	4	0	1	0	24
PATTERSON	0	22	0	0	0	0	23
T.COLE	1	1	1	0	0	0	17
Fox	2	3	2	0	0	0	16
PERRY	3	1	6	0	0	0	14
JAMES	0	8	0	0	0	0	14
Brown	0	9	0	0	0	0	14
Young	0	27	0	0	0	0	13
Howard	0	4	0	0	0	0	9
RAMSEY	0	10	0	0	0	0	8
RAYBURN	0	8	0	0	0	0	7
WALKER	0	2	0	0	0	0	2
DAWKINS	0	0	0	0	0	0	1
KEARSE	0	0	0	0	0	0	1
BUNKLEY	0	8	0	0	0	0	0
TOTALS	268	1183	180	2	3	21	3240

Special Teams Key: tkls (total tackles), blk (blocks), 1st (first man downfield in coverage), ff (forced fumbles), fr (fumbles recovered), bp (big plays), pts (production points as graded by coaching staff)

# **GAME-BY-GAME TEAM STATS**

OFF	OFFENSE	Ĺ	First D	First Downs		3rd [	3rd Down	4th Down	nwc	Total		Rushing	_			Passing	C)			Pen	Penalties	Fun	Fumbles	Touc	Touchdowns		Field Goals		Punting	
		toT	Киѕћ	Pass	Pen	vnoO	IJĄ	vnoO	11A	Plays	.sbY	.mA	.sbY	19N	уда.	Gross	.ttA	GmoO	TNI	.oN	.sbY	.oN	Lost	Кush	Pass	Ret	Asde	.oN	.gvA	Poss.
9/10 at H	at Houston	24	7	7 17	0	8	13	0	0	99	441	30		311	1 3	Ö			4	5			0	0	8	0	1	3	35	32:51
9/17 NY (	NY GIANTS	23	8	3 15	0	9	14	0	2	9/	451	30			1 6		0 45			10	99	1	-		2	0	1	2	44.2	33:05
9/24 at S	at San Francisco	16	4	1 12	0	2	12	0	0	54	416	18							0	6			1		2	-	1	4		24:39
10/2 GRE	GREEN BAY	23	6	11	Э	4	11	0	-	63	398	27							7 0	2	53			2	7	0		2	46.2	27:17
10/8 DAL	DALLAS	16	3	3 12	_	2	12	0	0	54	383	18	52	331	3 23	3 354		3 18	0	3			2		2	1		80	40.8	23:01
10/15 at N	at New Orleans	20	5	5 12	3	3	10	0	0	54	325	19		226		1 247			9	8	67			_	2	0	1	9	43.2	25:57
10/22 at Ta	at Tampa Bay	22	6	13	0	2	11	0	0	63	206	27	208	298		4 302	2 35	5 22	2 3	7	92	5 2	1	0	3	0	0 0	3	44.0	28:59
10/29 JAC	JACKSONVILLE	14	4	1 9	1	4	14	0	1	28	227	20	85	142	4 19	161		18	8 0	8			0	0	0	0	2 2	7	44.0	23:09
11/12 WAS	WASHINGTON	17	۷ ,	10	0	9	15	1	1	19	400	34	145	255	1 2	257	7 26	5 12	2 0	7			0	0	2	1	2 2	5	37.4	30:58
	TENNESSEE	22	6		_	10	23	-	8	91	390	30			0 0					8					-	0	2 2			
11/26 atln	at Indianapolis	20	6 (	9 10	1	5	10	-	1	26	300				Ì	161			3 1	3				-	2	0			44.0	29:42
12/4 CAF	CAROLINA	18	3 5	5 12	_	7	17	0	0	29	402	27	86	304	1 8	312		9 21	1 0	80				0	က	0	2 2	7	42.9	32:23
12/10 at M	at Washington	14		5 8	1	4	10	0	0	45	263	22	66	164		164									2	-		2	44.6	22:14
12/17 at N	at NY Giants	21	10	11	0	4	10	-	1	09	382	30	191	221	2 16	5 237			9	12		3 1	1	Э	-	-	0		45.3	31:49
12/25 at D	at Dallas	20	10	01 0	0	6	16	1	-	29	426	42	204	222	2 16	5 238		3 15	5 1	9	45	1	0	-	-	0	3	3	41.3	37:06
12/31 ATL	ATLANTA	21	2	2 15	4	4	11	0	0	53	393	17	43		0 0		98 0		3 0	11	108	3 1		0	က	0		2	43.2	24:42
Totals	als	311	106	3 189	16	88	209	5	11	988	6,103	416 1,	,984 4,		28 190	0 4,309	9 544	(*)	3	112	983	3 26	15	13	31		18 23	78	42.6	28:38
1/7 NY (	NY GIANTS																													
DEF	DEFENSE		First D	First Downs		3rd [	3rd Down	4th Down	uwc	Total		Rushing	3			Passing	g			Pen	Penalties	Fun	Fumbles	Touc	Touchdowns	$\overline{}$	Field Goals		Punting	
		toΤ	Киѕћ	Pass	Pen	vnoO	∄A	vnoO	ĦА	Plays	.sbY	.#A	Yds.	19N	Sacks Yds.	Gross	SOID.	Comp	TNI	.oN	.sbY	.oN	Lost	Киѕћ	Pass	Ret	Made Att.	.oN	.gvA	Poss.
9/10 at H	at Houston	19	7	7 9	3	3	11	1	2	52	241	20	70	171	5 37	7 208		7 18	8 0	3	20	1	0	0	1	0	1	5	44.6	27:09
9/17 NY	NY GIANTS	24	9	5 18	1	9	15	0	-	77	404	26		318		3 371			1	6				0	3	1		8	43.5	38:47
9/24 at S	at San Francisco	23	3 8	3 13	2	7	18	1	1	77	392	28	123	569	3 24	4 293	3 46		0 2			1 3	2		-	0	1	7	42.6	35:27
10/2 GRE	GREEN BAY	20	8	3 9	3	4	14	0	1	75	318	28	66	219	0 0	0 219		7 24	4		62			0	0	0	3	5	46.6	32:43
10/8 DAL	DALLAS	23	11	11	1	7	18	-	2	84	320	39		174	7 49	9 223			3	7		9	2	2	0	1		9		
10/15 at N	at New Orleans	22	9	3 14	2	8	16	0	0	99	373	30	86	275	0 0	0 275	5 38	8 27	7 2	7	64	1	0	0	3	0	2 2	5	47.0	34:03
10/22 at Ta	at Tampa Bay	14	, 6	3 6	2	5	14	1	1	28	196		111		2 19	104		5 13	3 0	2		5 1	0	0	0	2	3	9	40.2	31:01
10/29 JAC	JACKSONVILLE	16	13	3 3	0	4	14	2	3	64	285	46	209		1 11	1 87	7 17	7 10	0	5	44	1 2	1	_	0	0	2 2	5	39.8	36:51
11/12 WA8	WASHINGTON	15	5 7	7 6	2	3	13	1	2	63	278	31	146	132		132			5	8		1	0	0	0	0	1 2	9	39.7	29:31
11/19 TEN	TENNESSEE	13	8	3 4	_	4	13	0	1	22	293	32	209		3 17	7 101		2 8	8	2	15		1	_	1	2	1	7	41.4	23:38
11/26 at In	at Indianapolis	27	15	5 10	2	7	10	0	0	61	420		237	183		0 183			1	4		0 0	0	4	-	-		2	48.5	30:18
12/4 CAF	CAROLINA	18	3	3 10	2	4	13	0	0	09	377	23	108		0 0		9 37		2 2	7	67			0	3	0	1	7	47.0	27:37
12/10 at M	at Washington	20	6	9 10	_	7	16	0	0	70	415	40	210	205	2 17	7 222		8 16	6 2	1				0	-	0	4	3	48.0	37:46
12/17 at N	at NY Giants	22	9	3 11	5	2	9	2	2	63	358	22	88	270	1 12	2 282		0 28	8	2	55	5 2	2	2	0	0	3	2	36.5	28:1
12/25 at D	at Dallas	16	5	5 7	4	5	11	1	3	51	201	19	83	118	3 24	142		9 14	4	2	10		1	0	1	0	0 0	3	43.7	22:54
12/31 ATL	ATLANTA	21	9	3 13	2	7	17	0	2	74	378	34	159	219	5 37	7 256	6 35	5 23	3	6	66	9 0	0	0	2	0	1	5	34.4	35:18
Totals	als	313	126	5 154	33	83	222	10	21 1,	1,054	5,249	489 2,	2,182 3,	290	40 300	3,367	7 525	309	9 19	96	807	7 25	10	12	17	7	26 28	82	43.5	31:22
1/7 NY (	NY GIANTS																													
				J																						1				
		İ	l		l	l	l	l													l	l	l		l	l				

### 2006 PHILADELPHIA EAGLES MISCELLANEOUS STATISTICS

DRIVE ENGINEERING	Drives	Driv	es End	ded By-						Poir	nts Pts./Qu	arterback	
Quarterback	Started	TD	FG	MFG	Punt	Down	INT	Fum	Sfty	Clock	Yielded	Drive	Drive Efficiency
D.McNABB	. 109	26	11	2	47	4	6	7	0	6	215	1.97	33.9
J.GARCIA	. 63	15	7	2	26	2	3	3	0	5	127	2.02	34.9
A.FEELEY	. 11	3	0	1	5	0	0	2	0	0	21	1.91	27.3
PHILADELPHIA	. 183	44	18	5	78	6	9	12	0	11	363	1.98	33.9
Opponents	. 186	30	26	2	81	9	19	9	0	10	286	1.54	30.1

KICKOFF ANALYS	IS			Avg				KR	KR	Start	KR	KR
Kicker	Total	Onside	Squib	Start	EZ	TB	KR	Yds	Avg	In20	x50	TD
D.AKERS	83	1	0	26.0	27	11	71	1647	23.2	7	0	0
Opponents	73	2	1	26.4	19	13	58	1204	20.8	9	5	0

### FIRST DOWN TENDENCIES

	Rushin	ıg		Passing			Overall			Times G	ained				
Team	Plays	Yards	Avg.	Plays	Yards	Avg.	Plays	Yards	Avg.	<4	4-10	11-20	21-30	31-40	41+
PHILADELPHIA	215	1031	4.80	225	2069	9.20	440	3100	7.05	220	139	47	16	6	12
Opponents	241	1128	4.68	216	1327	6.14	457	2455	5.37	233	149	56	9	3	7

### YARDS GAINED ANALYSIS

	1st D	own		2nd l	Down		3rd Down		4th [	Down-		Sease	on		By Half-		Neg. Play	s			Big Pla	ys
Team	Att	Yds	Avg	Att	Yds	Avg	Att Yds	Avg	Att	Yds	Avg	Att	Yds	Avg	1 <sup>st</sup>	2 <sup>nd</sup>	Rush	Yds	Sack	Yds	+10	+20
PHILADELPHIA	440	3100	7.05	328	1786	5.45	209 1198	5.73	11	19	1.73	988	6103	6.18	3132	2971	38	-59	28	-190	217	74
Opponents	457	2455	5.37	354	1726	4.86	222 1000	4.50	21	68	3.24	1054	5249	4.98	2562	2687	52	-107	40	-300	197	49

### THIRD and FOURTH DOWN EFFICIENCY ANALYSIS

	3rd Do	wn and-											4" Down a	ınd		3 <sup>14</sup> (	& 4"' Down
Team	1	2	3	4	5	6	7	8	9	10	+10	Total	1	<4	>6	Total	Total
PHILADELPHIA	16-24	10-21	7-16	7-14	6-16	7-14	9-16	6-13	1-6	8-25	11-44	88-209	1-3	5-8	0-2	5-11	93-220
	66.7	47.6	43.8	50.0	37.5	50.0	56.3	46.2	16.7	32.0	25.0	42.1	33.3	62.5	0.0	45.5	42.3
Opponents	19-30	14-21	7-14	5-11	7-16	9-27	5-16	4-14	2-8	3-21	8-44	83-222	3-6	8-14	1-6	10-21	93-243
	63.3	66.7	50.0	45.5	43.8	33.3	31.3	28.6	25.0	14.3	18.2	37.4	50.0	57.1	16.7	47.6	38.3

### **TURNOVER ANALYSIS**

PHILADELPHIA's 24 turnovers have led to 69 Opponent points: 9 TD, 2 FG; 21.0% of Opponents' total points (328). OPPONENTS' 29 turnovers have led to 104 Philadelphia points: 14 TD, 2 FG; 26.1% of Philadelphia's total points (398).

### **AVERAGE STARTING FIELD POSITION**

	Phila.	Opponent
Drives Started	183	186
Cumulative Starting Yardlines	5497	5339
Average Field Position	30.0	28.7
Drives Started In Plus Territory	22	15
Drives Started Inside Own 20/At Own 20	41/27	34/26

RED ZONE SCORING	Phila.	Opponent
Times Penetrated Opponent 20	46	43
Total Scores	36	35
Touchdowns (Rush-Pass)	26 (10-16)	21 (11-10)
Field Goals-Attempts	10-12	`14-1 <u>4</u>
Turnovers-Downs-Punts-Clock	3-1-0-4	3-4-0-1
Scores From Outside the 20 (TD-FG)	26 (18-8)	20 (9-11)
Overall Scoring Percentage	78.3	81.4
TD Percentage	56.5	48.8

### **GOAL-TO-GO SITUATIONS**

Team	Total	TD	FG	MFG	Dwn	Fbl	INT	Clk	TD%	Scor%
PHILADELPHIA	. 26	19	1	1	0	2	1	2	73.1	76.9
Opponents	23	10	7	0	3	1	2	0	43.5	73.9

PENALTY BREAKDOWN	Phila.	Opponent
Total Penalties	112	96
Yards Lost	983	807
Offensive Penalties	51	65
Yards Lost	333	500
Defensive Penalties	44	22
Yards Lost	495	213
Special Teams Penalties	17	9
Yards Lost	155	94
1 <sup>st</sup> Downs by Penalty	17	34

### TIME SPENT IN THE LEAD

	Phila.	Opponent	Hea
Through 16 Games (971:49 minutes)	430:04	360:045	181:41
Percentage of Time in the Lead	44.3	37.1	18.7

# REPLAY CHALLENGES

	Phila	. Off.	Phila.	Def.	SpTn	าร	Total	
	Chlg	Ovtn	Chlg	Ovtn	Chlg	Ovtn	Chlg	Ovtn
By Eagles	1	0	3	1	0	0	4	1
By Opponent	4	1	2	1	0	0	6	2
By Official	1	0	3	1	0	0	4	1

### FIRST DOWNS EARNED

Player	Rush	Pass	Rec.	_	Total
D.McNABB	14	113	-	_	127
B.WESTBROOK	60	-	30	_	90
J.GARCIA	8	61	-	_	69
R.BROWN	1	-	34	_	35
D.STALLWORTH	-	-	30	_	30
L.SMITH	-	-	29	_	29
C.BUCKHALTER	16	-	11	_	27
G.LEWIS	-	-	20	_	20
H.BASKETT	-	-	17	_	17
A.FEELEY	-	15	-	_	15
M.SCHOBEL	-	-	9	_	9
J.AVANT	-	-	5	_	5
R.MOATS	5	-	0	_	5
T.TAPEH	2	-	3	_	5
R.MAHE	-	-	1	_	1

### TRUE QUARTERBACK RUSHING

Player	Att. Yds A	Avg.	Kneeldowns	Adjusted	Spiked Pass
D.McNABB	32 212 6.	.6	7-(-7)	25-219-8.8	2
J.GARCIA	25 87 3.	.5	7-(-7)	18-94-5.2	0
A.FEELEY	1 3 3	.0	0-0	1-3-3.0	0

<b>EXPANDED PU</b>	NTIN	G		No.	Return	Avg.	Long	Pct. Not	Net						Insid	de Own	25	Opp Terr.	Adju	sted 50	& Out
Player	Punts	Yards	Avg.	Ret.	Yards	Return	Return	Returned	Avg.	In20	In10	TB	FC	60+	No.	Yds.	Avg.	No.Yards	No.	Yds.	Avg.
D.JOHNSON	78	3326	42.6	41	380	9.3	90t	47.4	34.9	21	6	11	13	1	21	930	44.3	20-716	58	2610	45.0
Opponents	82	3566	43.5	36	339	9.4	23	56.1	37.2	25	9	9	20	3	17	794	46.7	21-770	61	2796	45.8

# **BIG PLAYS**

(Rushes of 10-or-more yards; Pass completions of 20-yards or more; Returns of 30-yards or more)

	<u>R</u>	<u>P</u>	Rt	<u>EAGLES</u>	<u>R</u>	<u>P</u>	<u>Rt</u>	<u>OPPONENTS</u>
9/10 at Houston	10	22 42t 23		Donovan McNabb to Donte Stallworth Donovan McNabb to Donte Stallworth Donovan McNabb to Donte Stallworth Donovan McNabb Donovan McNabb to Donte Stallworth	12	26 25t 22 44		David Carr to Jeb Putzier David Carr to Eric Moulds David Carr to Andre Johnson David Carr to Andre Johnson Vernand Morency
	17 13 20	31t		Brian Westbrook Donovan McNabb to Brian Westbrook Brian Westbrook Correll Buckhalter	11 16			Wali Lundy David Carr
9/17 NY GIANTS	12t	30 24 25 33 20 20t		Donovan McNabb to L.J. Smith Donovan McNabb to L.J. Smith Brian Westbrook Donovan McNabb to Hank Baskett Donovan McNabb to Donte Stallworth Donovan McNabb to L.J. Smith Donovan McNabb to Donte Stallworth Donovan McNabb to Donte Stallworth Donovan McNabb to Donte Stallworth Brian Westbrook	12	37t 20 23 22t 22 31t	31	Chad Morton (KOR) Eli Manning to Amani Toomer Brandon Jacobs Eli Manning to Plaxico Burress Eli Manning to Plaxico Burress Eli Manning to Amani Toomer Eli Manning to Tim Carter Eli Manning to Plaxico Burress
9/24 at San Francisco	10	23t 50		Donovan McNabb to Reggie Brown Donovan McNabb to Reggie Brown	22			Alex Smith
3/24 at Garri rancisco	74.	24 27 20		Donovan McNabb to Reggie Brown Donovan McNabb to Brian Westbrook Donovan McNabb to Reggie Brown	15	20 75		Alex Smith to Antonio Bryant Frank Gore Alex Smith to Bryan Gilmore
	71t 11	26 60	98t	Brian Westbrook Donovan McNabb to Correll Buckhalter Brian Westbrook Mike Patterson (fumble return) Donovan McNabb to Matt Schobel	13	26		Michael Robinson Alex Smith to Eric Johnson
10/2 GREEN BAY		26 28 21 22	34	Donovan McNabb to Donte Stallworth Donovan McNabb to Correll Buckhalter Donovan McNabb to L.J. Smith Dexter Wynn (KOR) Donovan McNabb to Hank Baskett	10	22 20 30 26		Brett Favre to Greg Jennings Brett Favre to Greg Jennings Vernand Morency Brett Favre to Greg Jennings Brett Favre to Donald Driver
	14 12 16 15t	31 45t 30t 23		Donovan McNabb to Reggie Brown Donovan McNabb Donovan McNabb Donovan McNabb to Greg Lewis Donovan McNabb to Greg Lewis Correll Buckhalter Donovan McNabb to Reggie Brown Donovan McNabb		21		Brett Favre to Koren Robinson
10/8 DALLAS	11	24 60 87t 24 40t	102t	Donovan McNabb to Brian Westbrook Donovan McNabb to L.J. Smith Donovan McNabb to Hank Baskett Donovan McNabb to Greg Lewis Donovan McNabb to Reggie Brown Correll Buckhalter Lito Sheppard (INT-D.Bledsoe)	10 11 11	22 24	67t	Tyson Thompson (KOR) Julius Jones DeMarcus Ware (fumble-D.McNabb) Julius Jones Drew Bledsoe Tyson Thompson (KOR) Drew Bledsoe to Julius Jones Drew Bledsoe to Terrell Owens
10/15 at New Orleans	13	60t 40 29		Brian Westbrook Donovan McNabb to Reggie Brown Donovan McNabb to Matt Schobel Donovan McNabb to L.J. Smith	10 12 11	48t 20	31	Aaron Stecker (KOR) Deuce McAllister Deuce McAllister Deuce McAllister Drew Brees to Joe Horn Drew Brees to Joe Horn
10/22 at Tampa Bay	22 11 20 37 23 11 12	41 29 20		Donovan McNabb to Reggie Brown Brian Westbrook Correll Buckhalter Donovan McNabb Donovan McNabb to Brian Westbrook Donovan McNabb to Reggie Brown Donovan McNabb Brian Westbrook Brian Westbrook Brian Westbrook Donovan McNabb to Brian Westbrook Donovan McNabb to Brian Westbrook	10 11 12	26	66t	Michael Pittman Ronde Barber (INT-D.McNabb) Bruce Gradkowski to Paris Warren Carnell Williams Ronde Barber (INT-D.McNabb) Carnell Williams Michael Pittman (KOR)

# **BIG PLAYS**

(Rushes of 10-or-more yards; Pass completions of 20-yards or more; Returns of 30-yards or more)

	<u>R</u>	<u>P</u>	<u>Rt</u>	<u>EAGLES</u>	<u>R</u>	<u>P</u>	<u>Rt</u>	<u>OPPONENTS</u>
10/29 JACKSONVILLE	15 12	26 29		Donovan McNabb Donovan McNabb to Brian Westbrook Donovan McNabb Donovan McNabb to Donte Stallworth	13 15t 10 14 16 11	24	30	Daid Garrard Fred Taylor Fred Taylor Fred Taylor Fred Taylor Fred Taylor Maurice Jones-Drew (KOR) Maurice Jones-Drew David Garrard to Matt Jones Maurice Jones-Drew
11/12 WASHINGTON	11 18 12 12	84t 55t	36	Donovan McNabb Brian Westbrook Donovan McNabb to Donte Stallworth Brian Westbrook Donovan McNabb to Correll Buckhalter Brian Westbrook Reno Mahe (KOR) Reno Mahe (KOR) Sheldon Brown (INT-M.Brunell) Donovan McNabb to Donte Stallworth Brian Westbrook	13 12 20 10 20 12	43		Maurice Jones-Drew Maurice Jones-Drew Antwaan Randle El Clinton Portis Mark Brunell to Brandon Lloyd Ladell Betts T.J. Duckett
11/19 TENNESSEE	11 10 27	40 22 23	32	Brian Westbrook Donovan McNabb to Donte Stallworth Jeff Garcia to Reggie Brown Correll Buckhalter Reno Mahe (KOR) Brian Westbrook Brian Westbrook Jeff Garcia to L.J. Smith	43 11 20 12 70t	28	90t	Travis Henry Vince Young Vince Young Vince Young Travis Henry Pacman Jones (punt return) Vince Young to Ahmard Hall
11/26 at Indianapolis	10 21 13 16 11 16	20	49	Brian Westbrook Reno Mahe (KOR) Brian Westbrook Correll Buckhalter Brian Westbrook Brian Westbrook Brian Westbrook Brian Westbrook	15t 11 15 10t 13 15t 13 14	38	41	Joseph Addai Peyton Manning to Reggie Wayne Joseph Addai Joseph Addai Joseph Addai Dominic Rhodes Joseph Addai Terrence Wilkins (KOR) Dominic Rhodes Joseph Addai Joseph Addai Joseph Addai
12/4 CAROLINA	20 12 10	22 51 30t 29 40t	38	Jeff Garcia to Hank Baskett Jeff Garcia to Donte Stallworth Jeff Garcia to Donte Stallworth Brian Westbrook Jeff Garcia to Brian Westbrook Jeff Garcia to Reggie Brown Brian Dawkins (INT-J.Delhomme) Brian Westbrook Jeff Garcia	20 10	41 27 38 35t	33	Jake Delhomme to DeAngelo Williams Jake Delhomme to Keyshawn Johnson Jake Delhomme to Steve Smith Jake Delhomme to DeAngelo Williams Nick Goings (KOR) DeAngelo Williams Jake Delhomme Jake Delhomme to DeAngelo Williams Steve Smith
12/10 at Washington	10 16 19 12	60	84t	M.Lewis (INT-J.Campbell) Jeff Garcia to Reggie Brown Jeff Garcia Brian Westbrook Jeff Garcia to Brian Westbrook Brian Westbrook Brian Westbrook	19 13 20 17 12 14 11 10	20 34t 40	31	Ladell Betts Ladell Betts Rock Cartwright (KOR) Ladell Betts Ladell Betts Ladell Betts Ladell Betts Ladell Betts Ladell Betts Ladell Betts Jason Campbell Jason Campbell to Chris Cooley Jason Campbell to Antwaan Randle El Antwaan Randle El to Brandon Lloyd Jason Campbell
12/17 at NY Giants	11 10 11 15 28t 10	20 28 27	64	Jeff Garcia to Reggie Brown Correll Buckhalter Correll Buckhalter Correll Buckhalter Jeff Garcia to Reggie Brown Brian Westbrook Reno Mahe (KOR) Brian Westbrook Jeff Garcia Jeff Garcia to L.J. Smith	11 11 14 12	29 52		Chad Morton (punt return) Tiki Barber Tiki Barber Tiki Barber Brandon Jacobs Eli Manning to Plaxico Burress Eli Manning to Plaxico Burress Will Demps (29) / R.W. McQuarters (INT - J.Garcia)

# **BIG PLAYS**

(Rushes of 10-or-more yards; Pass completions of 20-yards or more; Returns of 30-yards or more)

		<u>R</u>	<u>P</u>	<u>Rt</u>	<u>EAGLES</u>	<u>R</u>	<u>P</u>	<u>Rt</u>	<u>OPPONENTS</u>
12/25	at Dallas	16			Brian Westbrook			37	Anthony Henry (INT - J.Garcia)
			25t		Jeff Garcia to Matt Schobel	16			Tony Romo
			35		Jeff Garcia to Donte Stallworth	12			Tony Romo
			65		Jeff Garcia to L.J. Smith	14			Tony Romo
		14			Brian Westbrook				
		11			Jeff Garcia				
		15			Correll Buckhalter				
		12			Jeff Garcia				
12/31	ATLANTA		29		Jeff Garcia to Brian Westbrook	14			Michael Vick
			28		A.J. Feeley to Hank Baskett		22		Michael Vick to Alge Crumpler
		13			Ryan Moats		28		Matt Schaub to Roddy White
		11			Reno Mahe		28		Matt Schaub to Dwayne Blakley
			27		A.J. Feeley to Greg Lewis	18			Jerious Norwood
			89t		A.J. Feeley to Hank Baskett	18			Jerious Norwood
						19			Matt Schaub
							47		Matt Schaub to Roddy White
1/7	NY GIANTS								

### **TEAM TOTALS**

**Won in Overtime** 

By Eagles: 10/24/2004 Eagles win at Cleveland, 34-31 By Opponent: 9/17/2006 Giants win at Philadelphia, 30-24

Won by Scoring in the Last Two Minutes of Regulation

By Eagles: 9/25/2005 Eagles win vs. Oakland, 23-20 (last score at 0:09)
By Opponent: 10/22/2006 Buccaneers win at Tampa Bay, 23-21 (last score at 0:00)

Tied Game by Scoring in the Last Two Minutes of Regulation

By Eagles: 12/11/2005 Eagles loss vs. NY Giants, 26-23 ot (tied game at 1:52)
By Opponent: 10/15/2006 Giants win at Philadelphia, 30-24 ot (tied game at 0:10)

Won on National Television

By Eagles: 12/25/2006 Eagles win at Dallas, 23-7
By Opponent: 11/26/2006 Colts win at Indianapolis, 45-21

Won in Prime Time

By Eagles: 12/4/2006 Eagles win vs. Carolina, 27-24 By Opponent: 11/26/2006 Colts win at Indianapolis, 45-21

Shutout

By Eagles: 12/1/1996 Win vs. Giants at Philadephia, 24-0 By Opponent: 12/5/2005 Seahawks win at Philadelphia, 42-0

Won by 20-or-more Points

By Eagles: 11/12/2006 Eagles win vs. Washington, 27-3
By Opponent: 11/26/2006 Colts win at Indianapolis, 45-21

Won After Trailing by 20-or-More Points

By Eagles: 10/3/1993 Eagles win at NY Jets, 35-30 (Jets ahead 21-0 in 2nd quarter)

By Opponent: 9/12/1999 Cardinals win at Philadelphia, 25-24 (Eagles ahead 21-0 in 1st quarter)

Held a 28-or-More Point Lead

By Eagles: 9/24/2006 Eagles win at San Francisco, 38-24 (28) By Opponent: 12/5/2005 Seahawks win at Philadelphia, 42-0 (42)

Held a 21-or-More Point Lead

By Eagles: 11/12/2006 Eagles win vs. Washington, 27-3 (24) By Opponent: 11/26/2006 Colts win at Indianapolis, 45-21 (24)

Held a 14-or-More Point Lead

By Eagles: 12/25/2006 Eagles win at Dallas, 23-7 (16)
By Opponent: 11/26/2006 Colts win at Indianapolis, 45-21 (24)

Scored 20-or-More Points in a Quarter

By Eagles: 12/17/2006 Eagles win at NY Giants, 36-22 (22 point, 4th Q)
By Opponent: 12/5/2005 Seahawks win at Philadelphia, 42-0 (21 point, 2nd Q)

Scored 20-or-More Points in a Half

By Eagles: 12/17/2006 Eagles win at NY Giants, 36-22 (22 point, 2nd half)
By Opponent: 11/26/2006 Colts win at Indianapolis, 45-21 (21 point, 2nd half)

Held Opponent without a Touchdown

By Eagles: 11/12/2006 Eagles win vs. Washington, 27-3 (1 FG)
By Opponent: 10/29/2006 Jaguars win at Philadelphia, 13-6 (2 FGs)

### **Touchdowns Scored by Offense and Defense**

By Eagles: 12/17/2006 Eagles win at NY Giants, 36-22 (4 offense, 1 defense) By Opponent: 11/26/2006 Colts win at Indianapolis, 45-21 (5 offense, 1 defense)

### Touchdowns Scored by Offense, Defense and Special Teams

By Eagles: 12/24/1994 Eagles loss at Cincinnati, 33-30 (1 offense, 1 defense, 1 special teams)
By Opponent: 11/19/2006 Titans win at Philadelphia, 31-13 (2 offense, 1 defense, 1 special teams)

### **Touchdown Scored on First Drive**

By Eagles: 12/25/2006 Eagles win at Dallas, 23-7
By Opponent: 12/17/2006 Giants loss at New York, 36-22

Safety Scored

By Eagles: 12/7/2003 Cowboys center Matt Lehr errant snap goes out of end zone at Philadelphia By Opponent: 1/19/2002 Sean Landeta runs out of the back of the end zone at Chicago [playoffs]

9/9/1996 Rodney Peete sacked in end zone by Reggie White and Santana Dotson at Green Bay

### **Successful Two Point Conversion**

By Eagles: 12/17/2006 L.J. Smith pass from Jeff Garcia at NY Giants
By Opponent: 10/17/2004 Keary Colbert pass from Jake Delhomme vs. Carolina

### **Failed Two Point Conversion Attempt**

By Eagles: 10/2/2005 Koy Detmer incomplete pass at Kansas City (bad snap on PAT)

By Opponent: 12/17/2006 Tiki Barber rush attempt at NY Giants

### **Fumble Recovered for Touchdown**

By Eagles: 9/24/2006 Mike Patterson recovered a Frank Gore fumble (forced by Brian Dawkins) and returned it 98 yards at San Francisco
By Opponent: 11/26/2006 Kelvin Hayden recovered a Jeff Garcia fumble (forced by Robert Mathis) and returned it 26 yards at Indianapolis

### Touchdown off of Fake Field Goal

By Eagles: 12/24/1989 Cris Carter 22-yard pass from Roger Ruzek vs. Phoenix

By Opponent: 12/20/1998 Holder Eric Bjornson 7-yard run at Dallas

### Touchdown off of Fake Punt

By Eagles: 9/29/2002 Brian Dawkins 57 yard pass from Brian Mitchell vs. Houston

By Opponent: (could not find an instance when it occurred)

No Turnovers

By Eagles: 12/4/2006 Eagles win vs. Carolina, 27-24
By Opponent: 10/22/2006 Buccaneers win at Tampa Bay, 23-21

### **Touchdown Drive of 10-or-More Plays**

By Eagles: 12/25/2006 Eagles win at Dallas, 23-7 (12 plays; Correll Buckhalter run)

By Opponent: 12/31/2006 Falcons loss at Philadelphia, 24-17 (14 plays; Matt Schaub pass to Alge Crumpler)

### **Touchdown Drive of 80-or-More Yards**

By Eagles: 12/31/2006 Eagles win vs. Atlanta, 24-17 (89 yards; A.J. Feeley pass to Hank Baskett)
By Opponent: 12/31/2006 Falcons loss at Philadelphia, 24-17 (80 yards; Matt Schaub pass to Alge Crumpler)

### **Touchdown Drive of Five-or-More Minutes**

By Eagles: 12/31/2006 Eagles win vs. Atlanta, 24-17 (5:19; A.J. Feeley pass to Matt Schobel)
By Opponent: 12/31/2006 Falcons loss at Philadelphia, 24-17 (7:34; Matt Schaub pass to Alge Crumpler)

### **OFFENSIVE TOTALS**

### 500-or-More Total Net Yards of Offense

By Eagles: 10/22/2006 Eagles loss at Tampa Bay, 23-21 (506; 208 rushing, 298 passing)
By Opponent: 10/30/2005 Eagles loss at Denver, 49-21 (564; 255 rushing, 309 passing)

### 400-or-More Total Net Yards of Offense

By Eagles: 12/25/2006 Eagles win at Dallas, 23-7 (426; 204 rushing, 222 passing)

By Opponent: 12/10/2006 Redskins loss at Washington, 21-19 (415; 210 rushing, 205 passing)

### 300-or More Net Yards Rushing by Team

By Eagles: 9/3/2000 Éagles win at Dallas, 41-14 (306)
By Opponent: 9/25/1960 Browns win at Philadephia, 41-24 (329)

### 200-or-More Net Yards Rushing by Team

By Eagles: 12/25/2006 Eagles win at Dallas, 23-7 (204)

By Opponent: 12/10/2006 Redskins loss at Washington, 21-19 (210)

### Individual 200-Yard Rushing Game

By Eagles: 9/3/2000 Duce Staley (26-201-1TD) at Dallas
By Opponent: 12/28/2002 Tiki Barber (32-203-0TDs) at New York

### **Individual 150-Yard Rushing Game**

By Eagles: 10/20/2002 Duce Staley (24-152-0TDs) vs. Tampa Bay By Opponent: 12/10/2006 Ladell Betts (33-171-0TDs) at Washington

### Individual 100-Yard Rushing Game

By Eagles: 12/25/2006 Brian Westbrook (26-122-0TDs) at Indianapolis By Opponent: 12/10/2006 Ladell Betts (33-171-0TDs) at Washington

### Two 100-Yard Rushers in the Same Game

By Eagles: 10/28/2002 Duce Staley (24-126-0TDs) & Donovan McNabb (8-107-1TD) vs. NY Giants By Opponent: 10/30/2005 Mike Anderson (21-126-1TD) and Tatum Bell (14-107-2TDs) at Denver

### **Consecutive 100-Yard Rushing Games**

By Eagles: 1/1/2/06 - 11/26/06 Brian Westbrook (22-113-0TDs) vs. Washington; Westbrook (22-102-0TDs) vs. Tennessee; Westbrook (20-124-1TD) at Indianapolis

By Opponent: 1/1/9/06 - 11/26/06 Travis Henry (18-143-1TD) vs. Tennessee; Joseph Addai (24-171-4TDs) at Indianapolis

### Combined 200-Yard Rushing by Two Players

By Eagles: 10/28/2002 237 by Duce Staley (24-126-0TDs) & Donovan McNabb (8-107-1TD) vs. NY Giants

By Opponent: 12/10/2006 Ladell Betts (33-171-0TDs) & Jason campbell (4-38-0TDs) at Washington

### Individual with 30-or-More Carries

By Eagles: 11/17/2002 Duce Staley (31-135-0TDs) vs. Arizona
By Opponent: 12/10/2006 Ladell Betts (33-171-0TDs) at Washington

### Individual with 25-or-More Carries

By Eagles: 12/25/2006 Brian Westbrook (26-122-0TDs) at Indianapolis By Opponent: 12/10/2006 Ladell Betts (33-171-0TDs) at Washington

### Rushing Play of 80-or-More Yards

By Eagles: 10/1/2000 85t by Brian Mitchell vs. Atlanta By Opponent: 9/30/2001 80 by Troy Hambrick vs. Dallas

### Rushing Play of 60-or-More Yards

By Eagles: 9/24/2006 71t by Brian Westbrook at San Francisco
By Opponent: 11/19/2006 70t by Travis Henry vs. Tennessee

### Rushing Play of 40-or-More Yards

By Eagles: 9/24/2006 71t by Brian Westbrook at San Francisco
By Opponent: 11/19/2006 70t by Travis Henry vs. Tennessee

### Individual with Two-or-More Rushing Touchdowns

By Eagles: 12/17/2006 Brian Westbrook (19-97-2Tds) at NY Giants By Opponent: 11/26/2006 Joseph Addai (24-171-4TDs) at Indianapolis

400 Net Yards Passing by Team

By Eagles: 9/18/2005 Eagles win vs. San Francisco, 42-3 (443) By Opponent: 10/9/1966 Cowboys win at Dallas, 56-7 (440)

300 Net Yards Passing by Team

By Eagles: 12/31/2006 Eagles win vs. Atlanta, 24-17 (350)
By Opponent: 9/17/2006 Giants win at Philadelphia, 30-24 ot (318)

Individual with 50-or-More Pass Attempts

By Eagles: 10/23/2005 Donovan McNabb (54-35-287-2-1TD) vs. San Diego By Opponent: 10/5/2003 Patrick Ramsey (50-25-271-2-1TD) vs. Washington

Individual with 40-or-More Pass Attempts

By Eagles: 11/19/2006 Jef Garcia (48-26-189-0-1TD) vs. Tennessee By Opponent: 12/17/2006 Eli Manning (40-28-282-2-0TDs) at NY Giants

Individual with 30-or-More Pass Completions

By Eagles: 10/23/2005 Donovan McNabb (54-35-287-2-1TD) vs. San Diego By Opponent: 9/17/2006 Eli Manning (43-31-371-1-3TDs) vs. NY Giants

Individual with 25-or-More Pass Completions

By Eagles: 11/19/2006 Jef Garcia (48-26-189-0-1TD) vs. Tennessee By Opponent: 12/17/2006 Eli Manning (40-28-282-2-0TDs) at NY Giants

No Sacks Allowed

By Eagles: 12/31/2006 Eagles win vs. Atlanta, 24-17 (3 atempts - Jeff Garcia; 33 attempts - A.J. Feeley)

By Opponent: 12/4/2006 Pathers loss at Philadelphia, 27-24 (37 attempts - Jake Delhomme)

Individual 300-Yard Passing Game

By Eagles: 12/31/2006 A.J. Feeley (33-22-321-0-3TDs) vs. Atlanta By Opponent: 9/17/2006 Eli Manning (43-31-371-1-3TDs) vs. NY Giants

**Consecutive 300-Yard Passing Games** 

By Eagles: 9/10/06 - 9/17/ Donovan McNabb (35-24-314-1-3TDs) at Houston; McNabb (45-27-350-0-2TDs) vs. NY Giants

By Opponent: 12/2/90-12/9/90 Jim Kelly (32-19-334-1-3TDs) at Buffalo; Dan Marino (54-27-365-0-2TDs) at Miami

Individual with Four-or-More Touchdown Passes

By Eagles: 9/18/2005 Donovan McNabb (29-23-342-0-5TDs) vs. San Francisco

By Opponent: 10/30/2005 Jake Plummer (35-2-309-0-4TDs) at Denver

Individual with Three-or-More Touchdown Passes

By Eagles: 12/31/2006 A.J. Feeley (33-22-321-0-3TDs) vs. Atlanta
By Opponent: 12/4/2006 Jake Delhomme (37-22-269-2-3TDs) vs. Carolina

Individual with 10-or-more Receptions

By Eagles: 11/19/2006 Brian Westbrook (12-46-0TDs) vs. Tennessee By Opponent: 9/17/2006 Amani Toomer (12-137-2TDs) vs. NY Giants

Individual with 150-Yard Receiving Game

By Eagles: 12/31/2006 Hank Baskett (7-177-1TD) vs. Atlanta

By Opponent: 11/25/2002 Terrell Owens (13-166-2TDs) at San Francisco

Individual with 100-Yard Receiving Game

By Eagles: 12/31/2006 Hank Baskett (7-177-1TD) vs. Atlanta
By Opponent: 12/17/2006 Plaxico Burress (6-120-0TDs) at NY Giants

Two 100-Yard Receivers in the Same Game

By Eagles: 9/18/2005 Terrell Owens (5-143-2TDs) & L.J. Smith (9-119-1TD) vs. San Francisco
By Opponent: 9/17/2006 Amani Toomer (12-137-2TDs) & Plaxico Burress (6-114-1TD) vs. NY Giants

**Consecutive 100-Yard Receiving Games** 

By Eagles: 10/15/06 - 10/22/06 Reggie Brown (6-121-1TD) at New Orleans; Brian Westbrook (7-113-1TD) at Tampa Bay

By Opponent: 9/10/06 - 9/17/06 Andre Johnson (6-101-0TDs) at Houston;

Amani Toomer (12-137-2TDs) & Plaxico Burress (6-114-1TD) vs. NY Giants

Pass Play of 80-or-More Yards

By Eagles: 12/31/2006 87t, A.J. Feeley to Hank Baskett vs. Atlanta

By Opponent: 11/21/1999 80t, Peyton Manning to Terrance Wilkins vs. Indianapolis

Pass Play of 60-or-More Yards

By Eagles: 12/31/2006 87t, A.J. Feeley to Hank Baskett vs. Atlanta
By Opponent: 9/24/2006 75, Alex Smith to Bryan Gilmore at San Francisco

Pass Play of 40-or-More Yards

By Eagles: 12/31/2006 87t, A.J. Feeley to Hank Baskett vs. Atlanta By Opponent: 12/31/2006 47, Matt Schaub to Roddy White vs. Atlanta

Individual with Three-or-More Touchdown Receptions

By Eagles: 12/5/2004 Brian Westbrook (11-156-3TDs) vs. Green Bay By Opponent: 10/3/1993 Johnny Mitchell (7-146-3TDs) at NY Jets

Individual with Two-or-More Touchdown Receptions

By Eagles: 10/2/2006 Greg Lewis (2-75-2TDs) vs. Green Bay By Opponent: 10/15/2006 Joe Horn (6-100-2TDs) at New Orleans

Led Team in Both Rushing and Receiving Yards in the Same Game

By Eagles: 11/26/2006 Brian Westbrook (20-124-1TD rushing, 7-46-0TDs receiving) at Indianapolis By Opponent: 12/4/2006 DeAngelo Hall (17-74-0TDs rushing, 7-101-1TD receiving) vs. Carolina

100-Yard Rusher & Receiver in the Same Game

By Eagles: 11/12/2006 Brian Westbrook (22-113-0TDs) & Donte Stallworth (6-139-1TD) vs. Washington By Opponent: 12/11/2005 Tiki Barber (32-124-0TDs) & Jeremy Shockey (10-107-0TDs) vs. NY Giants

100-Yard Rusher, 100-Yard Receiver & 300-Yard Passer in the Same Game

By Eagles: 10/22/2006 Brian Westbrook (13-101-0TDs rushing, 7-113-1TD receiving) & Donovan McNabb (35-22-302-3-3TDs) at Tampa Bay By Opponent: 12/11/2005 Tiki Barber (32-124-0TDs), Jeremy Shockey (10-107-0TDs) & Eli Manning (44-28-312-3-1TD) vs. NY Giants

Individual with at Least One Rushing and One Receiving Touchdown in the Same Game

By Eagles: 10/15/2006 Reggie Brown (1-15-1TD rushing, 6-121-1TD receiving) at New Orleans By Opponent: 11/7/2004 Hines Ward (1-16-1TD rushing, 2-32-1TD receiving) at Pittsburgh

Individual with at Least One Rushing Touchdown and One Touchdown Pass in the Same Game

By Eagles: 10/8/2006 Donovan McNabb (33-18-354-0-2TDs passing, 1-1-1TD rushing) vs. Dallas By Opponent: 12/11/2005 Eli Manning (44-28-312-3-1TD passing, 4-8-1TD rushing) vs. NY Giants

### **DEFENSIVE TOTALS**

### Held Opponent Under 200 Yards Total Offense

By Eagles: 10/22/2006 Eagles loss at Tampa Bay, 23-21 (196; 111 rushing, 85 passing)
By Opponent: 12/24/2005 Cardinals win at Arizona, 27-21 (189; 43 rushing, 146 passing)

### Held Opponent Under 300 Yards Total Offense

By Eagles: 12/25/2006 Eagles win at Dallas, 23-7 (201; 83 rushing, 118 passing)

By Opponent: 12/10/2006 Redskins loss at Washington, 21-19 (263; 99 rushing, 164 passing)

### Held Opponent Under 50 Yards Rushing

By Eagles: 10/23/2005 Eagles win vs. San Diego, 20-17 (21)
By Opponent: 12/31/2006 Falcons loss at Philadelphia, 24-17 (43)

### **Held Opponent Under 75 Yards Rushing**

By Eagles: 9/10/2006 Eagles win at Houston, 24-10 (70)
By Opponent: 12/31/2006 Falcons loss at Philadelphia, 24-17 (43)

### Held Opponent Under 100 Yards Rushing

By Eagles: 12/25/2006 Eagles win at Dallas, 23-7 (83)
By Opponent: 12/31/2006 Falcons loss at Philadelphia, 24-17 (43)

### Held Opponent Under 100 Net Yards Passing

By Eagles: 11/19/2006 Eagles loss vs. Tennessee, 31-13 (84) By Opponent: 12/18/2005 Rams loss at St. Louis, 17-16 (76)

### **Held Opponent Under 150 Net Yards Passing**

By Eagles: 12/25/2006 Eagles win at Dallas, 23-7 (118) By Opponent: 12/24/2005 Cardinals win at Arizona, 27-21 (146)

### Held Opponent Under 200 Net Yards Passing

By Eagles: 12/25/2006 Eagles win at Dallas, 23-7 (118)

By Opponent: 12/10/2006 Redskins loss at Washington, 21-19 (164)

### Interception Return for a Touchdown

By Eagles: 12/17/2006 Trent Cole, 19 yards (QB Eli Manning) at NY Giants

By Opponent: 10/22/2006 Ronde Barber, 66 yards (QB Donovan McNabb) at Tampa Bay

### Individual with Three-or-More Interceptions

By Eagles: 10/23/1966 Joe Scarpati (1-Earl Morrall, 2-Gary Wood) at NY Giants
By Opponent: 1/18/2004 Ricky Manning Jr. (3-Donovan McNabb) vs. Carolina [playoffs]

10/6/1985 David Waymer (1-Randall Cunningham, 2-Ron Jaworski) at New Orleans

### Individual with Two-or-More Interceptions

By Eagles: 10/8/2006 Lito Sheppard (2-Drew Bledsoe) vs. Dallas
By Opponent: 10/22/2006 Ronde Barber (2-Donovan McNabb) at Tampa Bay

### Seven-or-More Sacks by Team

By Eagles: 10/8/2006 Eagles win vs. Dallas, 38-24 (7)

By Opponent: 1/11/2004 Packers loss at Philadephia, 20-17 ot (8) [playoffs]

9/14/2003 Patriots win at Philadelphia, 31-10 (8)

### Six-or-More Sacks by Team

By Eagles: 10/8/2006 Eagles win vs. Dallas, 38-24 (7)
By Opponent: 12/11/2005 Giants win at Philadephia, 26-23 ot (6)

Five-or-More Sacks by Team

By Eagles: 12/31/2006 Eagles win vs. Atlanta, 24-17 (5)
By Opponent: 12/11/2005 Giants win at Philadephia, 26-23 ot (6)

Individual with Three-or More Sacks

By Eagles: 10/8/2006 Darwin Walker (3.0 of Drew Bledsoe) vs. Dallas
By Opponent: 10/26/2003 John Abraham (3.5 of Donovan McNabb) vs. NY Jets

**Individual with Two-or More Sacks** 

By Eagles: 12/31/2006 Juqua Thomas (2.0 of Michael Vick) & Matt McCoy (2.0 of Matt Schaub) vs. Atlanta

By Opponent: 11/26/2006 Robert Mathis (1.0 of Jeff Garcia, 1.0 of A.J. Feeley) at Indianapolis

### SPECIAL TEAMS TOTALS

**Kickoff Return for a Touchdown** 

By Eagles: 11/4/2001 Brian Mitchell, 94 yards at Arizona By Opponent: 10/2/2005 Dante Hall, 96 yards at Kansas City

Kickoff Return for a Touchdown to Start a Game

By Eagles: 11/4/2001 Brian Mitchell, 94 yards at Arizona By Opponent: 10/12/2003 Randal Williams, 37 yards at Dallas

**Punt Return for a Touchdown** 

By Eagles: 12/21/2003 Brian Westbrook, 81 yards vs. San Francisco
By Opponent: 11/19/2006 Pacman Jones, 70 yards vs. Tennessee

**Blocked Punt Recovered for Touchdown** 

By Eagles: 11/22/1992 Ken Rose returned Sean Landeta's blocked punt (blocked by Rose) 3 yards at NY Giants
By Opponent: 11/10/1996 Gabe Northern returned Tom Hutton's blocked punt (blocked by Northern) 18 yards vs. Buffalo

**Blocked Punt** 

By Eagles: 11/28/2004 Jevon Kearse blocked Jeff Feagles' punt at NY Giants
By Opponent: 11/20/2005 David Tyree blocked Reggie Hodges' punt at NY Giants

**Blocked PAT** 

By Eagles: 10/30/1988 Reggie White blocked a PAT attempt by Greg Davis vs. Atlanta By Opponent: 12/19/2004 Greg Ellis blocked a PAT attempt by David Akers vs. Dallas

Missed (not blocked) PAT

By Eagles: 9/25/2005 Mark Simoneau vs. Oakland By Opponent: 11/30/2003 John Kasay at Carolina

**Blocked Field Goal** 

By Eagles: 10/23/2005 Quintin Mikell blocked a 40-yard attempt by Nate Kaeding vs. San Diego By Opponent: 10/2/2005 Eric Hicks blocked a 40-yard attempt by Todd France at Kansas City

Individual with Five-or More Field Goals

By Eagles: 11/18/2001 David Akers (5-5) at Dallas
By Opponent: 12/3/2000 Al Del Greco (5-5) vs. Tennessee

Individual with Four-or More Field Goals

By Eagles: 11/27/2005 David Akers (4-4) vs. Green Bay
By Opponent: 12/10/2006 Shaun Suisham (4-4) at Washington

Individual with Three-or More Field Goals

By Eagles: 12/25/2006 David Akers (3-3) at Dallas By Opponent: 12/17/2006 Jay Feeley (3-3) at NY Giants

Successful Onsides Kick

By Eagles: 10/17/2004 David Akers kick recovered by Eagles Jeremiah Trotter vs. Carolina (3rd Q)
By Opponent: 12/31/2006 Michael Koenen kick recovered by Falcons Adam Jennings vs. Atlanta (3rd Q)

**Failed Onsides Kick Attempt** 

By Eagles: 10/29/2006 David Akers kick recovered by Jaguars Daryl Smith at Philadelphia (4th Q)
By Opponent: 12/31/2006 Michael Koenen kick recovered by Falcons Adam Jennings vs. Atlanta (3rd Q)

# PHILADELPHIA EAGLES POST SEASON RECORD BREAKDOWN

Day	Date	Playoff	Opponent	Re	sult	Site	Attendance
Sunday	12/21/1947	NFL Divisional	Pittsburgh Steelers	W	21-0	Pittsburgh	35,729
Sunday	12/28/1947	NFL Championship	Chicago Cardinals	L	21-28	Chicago	30,759
Sunday	12/19/1948	NFL Championship	Chicago Cardinals	W	7-0	Philadelphia	36,309
Sunday	12/18/1949	NFL Championship	Los Angeles Rams	W	14-0	Los Angeles	27,980
Monday	12/26/1960	NFL Championship	Green Bay Packers	W	17-13	Philadelphia	67,325
Sunday	12/24/1978	NFC Wild Card	Atlanta Falcons	L	13-14	Atlanta	49,447
Sunday	12/23/1979	NFC Wild Card	Chicago Bears	W	27-17	Philadelphia	69,397
Saturday	12/29/1979	NFC Divisional	Tampa Bay Buccaneers	L	17-24	Tampa Bay	71,402
Saturday	1/3/1981	NFC Divisional	Minnesota Vikings	W	31-16	Philadelphia	68,434
Sunday	1/11/1981	NFC Championship	Dallas Cowboys	W	20-7	Philadelphia	70,696
Sunday	1/25/1981	Super Bowl 15	Oakland Raiders	L	10-27	New Orleans	75,500
Sunday	12/27/1981	NFC Wild Card	New York Giants	L	21-27	Philadelphia	71,611
Saturday	12/31/1988	NFC Divisional	Chicago Bears	L	12-20	Chicago	65,534
Sunday	12/31/1989	NFC Wild Card	Los Angeles Rams	L	7-21	Philadelphia	57,869
Sunday	1/5/1991	NFC Wild Card	Washington Redskins	L	6-20	Philadelphia	65,287
Sunday	1/3/1993	NFC Wild Card	New Orleans Saints	W	36-20	New Orleans	68,893
Sunday	1/10/1993	NFC Divisional	Dallas Cowboys	L	10-34	Dallas	63,721
Saturday	12/30/1995	NFC Wild Card	Detroit Lions	W	58-37	Philadelphia	66,099
Sunday	1/7/1996	NFC Divisional	Dallas Cowboys	L	11-30	Dallas	64,371
Sunday	12/29/1996	NFC Wild Card	San Francisco 49ers	L	0-14	San Francisco	56,460
Sunday	12/31/2000	NFC Wild Card	Tampa Bay Buccaneers	W	21-3	Philadelphia	65,813
Sunday	1/7/2001	NFC Divisional	New York Giants	L	10-20	New York	78,765
Saturday	1/12/2002	NFC Wild Card	Tampa Bay Buccaneers	W	31-9	Philadelphia	65,847
Saturday	1/19/2002	NFC Divisional	Chicago Bears	W	33-17	Chicago	66,944
Sunday	1/27/2002	NFC Championship	St. Louis Rams	L	24-29	St. Louis	66,502
Saturday	1/11/2003	NFC Divisional	Atlanta Falcons	W	20-6	Philadelphia	66,452
Sunday	1/19/2003	NFC Championship	Tampa Bay Buccaneers	L	10-27	Philadelphia	66,713
Sunday	1/11/2004	NFC Divisional	Green Bay Packers	W	20-17 ot	Philadelphia	67,707
Sunday	1/18/2004	NFC Championship	Carolina Panthers	L	3-17	Philadelphia	67,862
Sunday	1/16/2005	NFC Divisional	Minnesota Vikings	W	27-14	Philadelphia	67,722
Sunday	1/23/2005	NFC Championship	Atlanta Falcons	W	27-10	Philadelphia	67,717
Sunday	2/6/2005	Super Bowl 39	New England Patriots	L	21-24	Jacksonville	78,125
Sunday	1/7/2007	NFC Wild Card	New York Giants			Philadelphia	

Overall	16-16
In NFC Wild Card Games	5-5
In NFC Divisional Playoff Game	5-5
In NFL Divisional Playoff Game:	1-0
In NFC Championship Games	2-3
IN NFL Championship Games	3-1
In Super Bowl	0-2
vs. NFC Clubs	15-14
vs. NFC East Clubs	2-6
vs. NFC North Clubs	2-0
vs. NFC South Clubs	2-2
vs. NFC Central Clubs	7-2
vs. NFC West Clubs	2-4
vs. AFC Clubs	1-2
vs. AFC East Clubs	0-1
vs. AFC North Clubs	0-0
vs. AFC South Clubs	0-0
vs. AFC Central Clubs	1-0
vs. AFC West Clubs	0-1
at Home	12-5
at Veterans Stadium	7-4
at Lincoln Financial Field	3-1
on the Road	
	4-11
at Atlanta	0-1
at Atlanta at Chicago	0-1 1-2
at Atlanta at Chicago at Dallas	0-1 1-2 0-2
at Atlanta at Chicago at Dallas at Jacksonville	0-1 1-2 0-2 0-1
at Atlanta at Chicago at Dallas at Jacksonville at Los Angeles	0-1 1-2 0-2 0-1 1-0
at Atlanta at Chicago at Dallas at Jacksonville at Los Angeles at New Orleans	0-1 1-2 0-2 0-1 1-0 1-1
at Atlanta at Chicago at Dallas at Jacksonville at Los Angeles at New Orleans at New York	0-1 1-2 0-2 0-1 1-0 1-1
at Atlanta at Chicago at Dallas at Jacksonville at Los Angeles at New Orleans at New York at Pittsburgh	0-1 1-2 0-2 0-1 1-0 1-1
at Atlanta at Chicago at Dallas at Jacksonville at Los Angeles at New Orleans at New York at Pittsburgh at San Francisco	0-1 1-2 0-2 0-1 1-0 1-1
at Atlanta at Chicago at Dallas at Jacksonville at Los Angeles at New Orleans at New York at Pittsburgh at San Francisco at St. Louis	0-1 1-2 0-2 0-1 1-0 1-1 0-1 1-0
at Atlanta at Chicago at Dallas at Jacksonville at Los Angeles at New Orleans at New York at Pittsburgh at San Francisco at St. Louis at Tampa Bay	0-1 1-2 0-2 0-1 1-0 1-1 0-1 0-1 0-1
at Atlanta at Chicago at Dallas at Jacksonville at Los Angeles at New Orleans at New York at Pittsburgh at San Francisco at St. Louis at Tampa Bay Outdoors	0-1 1-2 0-2 0-1 1-0 1-1 0-1 1-0 0-1 0-1 15-14
at Atlanta at Chicago at Dallas at Jacksonville at Los Angeles at New Orleans at New York at Pittsburgh at San Francisco at St. Louis at Tampa Bay Outdoors In Domed Stadiums	0-1 1-2 0-2 0-1 1-0 1-1 0-1 0-1 0-1 0-1 15-14
at Atlanta at Chicago at Dallas at Jacksonville at Los Angeles at New Orleans at New York at Pittsburgh at San Francisco at St. Louis at Tampa Bay Outdoors In Domed Stadiums On Artificial Turf	0-1 1-2 0-2 0-1 1-0 1-1 0-1 0-1 0-1 0-1 15-14 1-2
at Atlanta at Chicago at Dallas at Jacksonville at Los Angeles at New Orleans at New York at Pittsburgh at San Francisco at St. Louis at Tampa Bay Outdoors In Domed Stadiums On Artificial Turf On Grass	0-1 1-2 0-2 0-1 1-0 1-1 0-1 0-1 15-14 1-2 8-9 8-7
at Atlanta at Chicago at Dallas at Jacksonville at Los Angeles at New Orleans at New York at Pittsburgh at San Francisco at St. Louis at Tampa Bay Outdoors In Domed Stadiums On Artificial Turf On Grass In December	0-1 1-2 0-2 0-1 1-0 1-1 0-1 0-1 0-1 15-14 1-2 8-9 8-7
at Atlanta at Chicago at Dallas at Jacksonville at Los Angeles at New Orleans at New York at Pittsburgh at San Francisco at St. Louis at Tampa Bay Outdoors In Domed Stadiums On Artificial Turf On Grass In December In January	0-1 1-2 0-2 0-1 1-0 1-1 0-1 0-1 0-1 15-14 1-2 8-9 8-7 7-7 9-8
at Atlanta at Chicago at Dallas at Jacksonville at Los Angeles at New Orleans at New York at Pittsburgh at San Francisco at St. Louis at Tampa Bay Outdoors In Domed Stadiums On Artificial Turf On Grass In December In January In February	0-1 1-2 0-2 0-1 1-0 1-1 0-1 0-1 15-14 1-2 8-9 8-7
at Atlanta at Chicago at Dallas at Jacksonville at Los Angeles at New Orleans at New York at Pittsburgh at San Francisco at St. Louis at Tampa Bay Outdoors In Domed Stadiums On Artificial Turf On Grass In December In January	0-1 1-2 0-2 0-1 1-0 1-1 0-1 0-1 0-1 15-14 1-2 8-9 8-7 7-7 9-8
at Atlanta at Chicago at Dallas at Jacksonville at Los Angeles at New Orleans at New York at Pittsburgh at San Francisco at St. Louis at Tampa Bay Outdoors In Domed Stadiums On Artificial Turf On Grass In December In January In February	0-1 1-2 0-2 0-1 1-0 1-1 0-1 0-1 0-1 15-14 1-2 8-9 8-7 7-7 9-8

Filliadelpfila	
In Overtime Games	1-0
Outcome 3 pts. or less	1-2
Outcome 7 pts. or less	3-6
Outcome 10 pts. or less	4-8
When an Individual Eagle:	
With 100-yard Rushing	4-0
With 100-yard Receiving	1-3
With 300-yard Passing	0-2
When Individual Opponent:	
With 100-yard Rushing	2-6
With 100-yard Receiving	3-3
With 300-yard Passing	1-0
By Ownership:	
Jeffrey Lurie (1995-current)	8-7
Leonard Tose (1969-85)	3-4
Alexis Thompson (1941-48)	2-1
James P. Clark (1949-62)	2-0
Norman Braman (1985-94)	1-4
Bert Bell/Lud Wray (1933-41)	0-0
Jerry Wolman (1963-69)	0-0
By Head Coach:	7.5
Andy Reid	7-5
Dick Vermeil	3-4
Greasy Neale Rich Kotite	3-1
	1-1
Ray Rhodes Buck Shaw	1-2 1-0
	0-3
Buddy Ryan  By Starting QB:	0-3
Donovan McNabb	7-5
Ron Jaworski	7-5 3-4
Tommy Thompson	3-4
Randall Cunningham	3-1 1-4
Rodney Peete	1-4
Norm Van Brocklin	1-0
Ty Detmer	0-1
Jeff Garcia	0-0
oon oarola	0-0

# PHILADELPHIA EAGLES POSTSEASON GAME-BY-GAME STATISTICS

	Poss.	a c	na na	na na	30:45	31:23	39:15	35:59	28:51	32:14	33:38	31:25	34:38	24:14	34:53	23:51	30:23	24:30	29:27	32:28	29:49	33:15	28:23	ſ		Poss.	a c	na	na	na 29:15	28:37	36:31	24:01	29:49	27:16	27:22	30:23	35:17	25:22	29:45	25:07	29:37	23:53	30:33	30:53	32:20	32:25	31:37
H	.gvA	an z	87.0	39.5	33.7	6.5	33.8	34.3	12.4	13.0	36.3	51.2	12.8	11.4	35.8	11.8	37.7	39.3	11.4	13.1	86.8	5.73	12.8	F	$^{+}$	.gvA	an o	37.4	38.1	15.2	39.0	9.70	33.7	12.0	13.0	37.0	86.9	12.8	37.4	37.2	10.5	11.6	88.2	38.2	26.3	88.3	34.8	12.1
Punting		na 8		9 9	6	4 0	4	4 6	7 4	2 4	9 3	20 1	4 4	8 4	2 2	8 4	0 4		2 7	7 4		, .		Gitai	Funing		na 8		6	9 6	9	5 4	0 ~	8 4	2 4	2 3	6 6	4	5 2	+ 9	9 4			ω rc	7 2	8 3	4 70 1	7
Field Goals		na na		1 na	0 2	2 2	1 2	2 7	0	4 5	2 2	2 2	3 4	1	0 0	1 2	L 4	1	1 3	2 3	- c	7 6	0 0	2000	id Goals	Made Att.	na na	0 1	0 na	0 2	-	- 0	0 0	2 3	2 4	0 1	2 2	2 2	0 0	0	1 0	3 6		2 3 4	2 2	0 0	0 1	-
Fie	19A	a c	0 0	- 0	0	0 0	0	0 0	0	0	0 0	2	0 8	0	0 0	0	- 0	0	- 0	0	0 +	- 0	0	ů	2	Ret	an t	0	0	0 0	0	0 0	0 0	0 +	- 0	0	0 0	0	0 0	0	0 0	0		0 0	<del>-</del> ⟨	0 0	0 0	0
chdowns	SSS	na 1	- 0		+	8 8	-	0 -	-	1	0 0	2 .	3	0	0 2	-	7 7	-	- 0	2	0	v 6	က	de	- cridowri	Pass	an c	0	0		0		- 0	e e	· -	2	2 +	- 2	4 -	-	0 0	0	0 +	0	- 0	7 -	- 0 1	.71
Tou	ysny		4 - 1	o -	-	0 0	9	0 5	2	-	- 0		7 0	1	0 -	0		2	0 -	0	0		0	F	DOO!	Rush	an c	0	0	0 -	2	7 7		0 0	۰ -	-	0 +	- 2	- 0	4 -	0 0	0	- 0	0 0	- 0	o -		
Fumbles	.oV	na na	4 -	4 κ	3	4 0	- ·	~ -	. 2	,	9 2	-	4 -	1 (	7 7	3	- 0	-	0 0	ε .	- 0	2 0	. 2	0014	Saguini	.oN	na c	3 ,	1	- 6	-	0 6	о IO	0 +		,	2 +	, 2		0	2 6	, -	· - ‹	7 7	0 (	0 -		-
-	.sbY	กล	17	04 0	09	46	30	45	23	2	35	37	80	21	20	50	69	15	92	25	34	20	35	ŀ.		.sbY	na 97	33	25	27	32	105	40	37	2	2	23	30	65	38 88	62	28	ر د	38	16	35	108	47
Penalties	.oV	na 7	. 6	9 0	5	4 %	4	9 2	4	1	4 4	4 (	9 8	3	2 3	9	9	2	വ	8	4 <	4 9	3	Citorod	Leualies	.oN	na 10	4	4	4 0	4	6 4	വ	2 2	· -	1	8 4	5	7	- 4	7	4	- 0	0 6	ကဖ	2 6	1 2 1	į.
F	TNI	na °	2 7		0	- 0	2	2 6	0	3		0	0 0	1	∞ ←	1		-	0 +	0	4 0	0	3		l	TNI	an c	-	2	0 0	2	- ч	o –	0 +	- 6	2	۰ ۳	0	9 +	- 0	0 0	0 4	<b>е</b>	0 0		0	2 + 0	Э
	dwog	na 27	2	മ	19	15	17	9	13	12	24	19	17	14	19	20	16 26	18	20 28	21	17	18	30		Γ	Comp	an S	3	10	19	13	7	12	13	12	18	15	15	27	14	17	22	= 8	23 23	20	15 9	24	3
	.HA	na 44													33	41	25 40	30	30	39	36	27	51			.IIA	na 14	11	27	35	30	30	32	21	23	33	33	25	52	21	31	36	22	39	33	28 14	47	જ
assing	Gross	na	7	204	190	204	190	91	154	185	238	219	270	189	161	181	194	171	243	248	188	183	357	giodo	assing	Gross	a n	na	108	178	142	132	127	261	185	281	206	200	350	161	171	202	88	288	259	101	316	236
ľ	.sbY	na 7	na -	0 1	26	70 70 70 70 70 70 70 70 70 70 70 70 70 7	7	4 0	21	8	27	9 !	45	36	13	41	ω κ	22	20	49	36	13 0	33	ľ	_	.sbY	a c	na	10	0 26	0	0 6	30	- 4	- ∞	16	0 ^	14	٤ ،	0	22	^	16	27	0	6 0	33	1
	Sacks		1-1	0 2	4 3	2 3	9 2	7 2	3 9	7 1	1 2	1 1	3 2	3 5	2 3	9 (	3 3	3	2 2	8 6	2 2	- 2	4		Γ	Sacks	e 4	5 na	3 1	3 0	1	0 0	. t	1 2	1	5 2	0 4	3 2	2 2		4 +	- 1	2 4	. 3	0 -	- 0	8 8 8	7 6
	19N	na 207	3	19.	16	176	178	77	133	17.	21.	213	118	15	212	14(	186	146	22.	199	15,	17 17	32			təM	č	**	8	178	14.	133	1 1	26(	171	26	206	186	35(	16,	146	196	2 3	26.	258	10.	288	217
ing	.sbY	na	225	99	53	139	126	263	93	164	95	136	189	74	126	46	148 87	110	91	164	137	156	45		Ď.	.sbY	282	96	21	53	66	186	3000	117	164	114	93	160	72	118	50	63	111	93	49	210 155	96	112
Rushing	.iiA	na e	27	28	32	37	45	40	29	33	28	28	43	22	33	14	31	22	26	25	26	8 8	17	Gidaid	ISDN -	.11A	a c	34	24	32	53	13	22	34	33	36	32	38	16	3 8	19	24	23	24	32	40	21 26	97
-	.sbY	na 357	332	342	217	315	305	340	226	341	306	349	452	227	283	186	334	256	318	363	289	326	369	Ι,	=	.sbY	336	131	119	217	241	318	202	377	341	409	360	346	422	279	199	258	184	354	308	381 256	385	331
Tota	Plays	a c	ā	na 48	20	63	82	7 49	56	22	65	64	69	58	62	61	57 73	22	58	72	67	98	72	F cto F	20 -	Plays	a c	na	na	70	09	70	22	56	57	71	99	65	70	29	54	61	47	99	99	54	71	29
UM	ħ∀	na c	g g	0 0	0	0 8	1 -	0 0	2	2	0 2	- 1	E -	-		2	0 0	2	- 2	2	0 0	) <del>-</del>	0		LIM	ĦА	a c	na	na	0 3	0	8 0	0 0	0 0	-	1	0 0	0	0 +	-	2 0	0	0 1		0 +	0	u e o	5
4th Do	vnoO	a a	g g	0	0	0 -	-	0 0	2	1	0 0	0	0 0	1	0 +	-	0 +	-		2	- 0	0	0	44	4 III 4	vnoO	e e	na	na	0	0	e -	- 0	0 0	-	1	0 0	0	0 +	- 0	0 0	0	000	0	0	0 0	6 6 6	0
wn	ħ∀	na	a e	na 11	18	13	18	13	1	13	16	4 :	1 4	14	18	15	13	12	14	17	13	- 4	16	-	LM	ĦА	a c	na	na	17	14	13	5 4	13	13	16	16	12	1 5	1 4	13	12	1 4 1	15	15	13	17	12
3rd Dc		a a	g g	a 4	8	0 4	6	L 9	2 2	4	9 +	9	2 -	3	0 0	2	c 4	2	4 0	4	2	4 4 0 V	6	č	old Dic	vnoO		na na	na	7 4	4	= =	4 4	9 2	4	2	2 4	7	υ <		e c	2 2	1 02		9 0	4	- 2 -	4
	uəd					~ -			[]	آيا							0 0	ا		0 8					L	Pen	n na					_[`			_ ا		]		ٔ ا							0 1		
First Downs	Pass							5 4		9	8 8		12	8	13	7	8 21	J)	10			4 0		Common	Suwis	Pass	na ~	3	9	10	7		9		9	12			20		7			13			4 4	
First	успар	na 10	12	5 5	4	ø 4	12	13	0 80	8	9 9	10	7	4	8 8	3	7	7	4 4	9	Φ 4	ဂတ	4	10.1	I SIL	Rush	na 7	3	0	4 4	7	12	വറ	9	0 80	9	e e	10	3 5	0	2	. 6	000	9 4	7	n eo	9	٥
	toΤ	na 22	16	17	15	15	24	19	19	14	14	19	19	13	16	11	17	16	15	19	18	2 2	24		ſ	tоТ	na 10	9	7	15	15	17	‡ ==	17	1 4	19	72	20	26	17	11	16	9 9	19	15	16	21	7
Points		21	7	17	13	27	31	20	21	12	7	36	10	11	21	10	33	24	20	20	3	27	21	oticio	SILIS		0 %	0	0	13	17	24	7	27	20	21	20	34	37	14	3	9	19	9	27	17	14	54
	PLYF	9 9	2 2	2 2	WC	O CO	00	SB	WC	СD	WC	WC	WC	CD	WC	CD	WC	ပ္ပ	8 8	CD	ည င	3 8	SB			PLYF	9 9	CC	CC	WC LC	WC	8 8	3 8	SB	00	WC	WC WC	CD	WC	WC S	WC	WC C	8 8	3 8	20 5	SC	00 00	SB
	¥	∢ ⊲	( I	∢ I	٧	I <	I	I <	ı	٧	I	∢ .	∢ I	∢	< I	∢	I <	∢	ΙI	Ι:	<b>=</b>	c I	z		Ī	H/A	< ∢	I	∢ :	Ι ∢	I	< □	ΙI	< 1	<	I	Ι ⊲	< ∢	I <	<	I <	ı	< <	< I:	ı ı	гI	тт:	z
	W/L	> -	3	≥ ≥	_	≥ ¬	×	≥ -	_	٦		γ.	۸ ≽	_	≽ ا	٦	≥ ≥	_	≽ ⊣	γ.	≼ اـ	≥ ≥	_		Ī	W/L	≥ -	W	M	≥ _	8	_ ≥	≩ ≩	_ _	ـ ا	٦	≼ ا		≽ -	ب ا	≥ -	≽ ا	: ≥ -	- ≥	7	۱ ۱	≥ ≥ -	٦
OFFENSE	ment	ers	inals	S ers	suc	s	gs	Sooys	S S	S	kins	s	soos;	soos	10	ts	Buccaneers Bears	s	ons aneers	ers	hers	gs suc	ots	DEFENSE	DEFENSE	nent	lers	inals	S	ers	s	ş	ys ooys	ers	s s	s	kins	oys	900	3000		Buccaneers	s	suc	aneers	ers ners	suc	ots
	Opponent	Steelers	Cardinals	Rams	Falcons	Bucs	Vikings	Cowboys	Giants	Bears	Rams	Saints	Cowboys	Cowboys	49ers Bucs	Giants	Buccar Bears	Rams	Falcons Buccanee	Packers	Panthers	VIKINGS	Patric		ŀ	Opponen	Steelers	Cardinals	Rams	Packers	Bears	Bucs	Cowboys	Raide	Bears	Rams	Redskin	Cowboys	Lions	49ers	Bucs	Buccar	Bears	Falcons	Buccaneer	Packers Panthers	Vikings Falcons	Tall.
	Date	12/21/47	12/19/48	12/18/49	12/24/78	12/23/79	1/3/81	1/11/81	12/27/81	12/31/88	12/31/89	1/3/93	1/10/93	1/7/96	12/29/96	1/2/01	1/12/02 1/19/02	1/27/02	1/11/03	01/11/04	01/18/04	1/23/05	02/06/05			Date	12/21/47	12/19/48	12/18/49	12/26/60	12/23/79	12/29/79	1/11/81	1/25/81	12/31/88	12/31/89	12/31/90	1/10/93	12/30/95	12/29/96	12/31/00	1/12/02	1/19/02	1/11/03	1/18/03	01/18/04	01/16/05	02/06/05

					C/	ARE	ER F	POST SI	EASON	STA	TIS	TICS								
		PLAYO	FF SCO	RING C	AREER				PLAYOFF SO	CORING	AS AN	N EAGLE				2006	POST	-SEAS	ON	
	Seasons	Ru	Pass	Rt	Sfty	2pt	Pts.	Seasons	Ru	Pass	Rt	Sfty	2pt	Pts.	Ru	Pass	Rt	Sfty	2pt	Pts.
Buckhalter, Correll	(2001-06)	1	0	0	0	0	6	(2001-06)	1	0	0	0	0	6	0	0	0	0	0	0
Garcia, Jeff	(1999-2006)	1	0	0	0	0	6	2006	0	0	0	0	0	0	0	0	0	0	0	0
Lewis, Greg	(2003-06)	0	1	0	0	0	6	(2003-06)	0	1	0	0	0	6	0	0	0	0	0	0
McNabb, Donovan	(1999-2006)	3	0	0	0	0	18	(1999-2006)	3	0	0	0	0	18	0	0	0	0	0	0
Smith, L.J.	(2003-06)	0	1	0	0	0	6	(2003-06)	0	1	0	0	0	6	0	0	0	0	0	0
Westbrook, Brian	(2002-06)	0	2	0	0	0	12	(2002-06)	0	2	0	0	0	12	0	0	0	0	0	0
	PI	AYOFF	KICK S	CORIN	G CARE	ER		Р	LAYOFF KICK	SCOR	ING AS	AN EAC	SLE			2006	POST	-SEAS	ON	
	Seasons	XP	XPA	FG	FGA	LG	Pts.	Seasons	XP	XPA	FG	FGA	LG	Pts.	XP	XPA	FG	FGA	LG	Pts.
Akers, David	(1998-2006)	28	28	17	21	46	79	(1999-2006)	28	28	17	21	46	79	0	0	0	0	0	0
		PLAYO	FF RUS	HING C	AREER				PLAYOFF R	USHING	S AS AN	N EAGLE				2006	POST	-SEAS	ON	
	Seasons		Att.	Yds.	Avg.	LG	TD	Seasons -		Att.	Yds.	Avg.	LG	TD		Att.	Yds.	Avg.	LG	TD
Buckhalter, Correll	(2001-06)		38	170	4.5	31	1	(2001-06)		38	170	4.5	31	1		0	0	####	0	0
Garcia, Jeff	(1999-2006)		9	63	7.0	14t	1	2006		0	0	####	0	0		0	0	####	8	0
Lewis, Greg	(2003-06)		1	10	10.0	10	0	(2003-06)		1	10	10.0	10	0		0	0	####	0	0
McNabb, Donovan	(1999-2006)		63	362	5.7	41	3	(1999-06)		63	362	5.7	41	3		0	0	####	0	0
Westbrook, Brian	(2002-06)		46	215	4.7	36	0	(2002-06)		46	215	4.7	36	0		0	0	####	0	0
		PLAYOF						_	PLAYOFF RE									-SEAS		
	Seasons			Yds.		LG	TD	Seasons				Avg.	LG	TD			Yds.		LG	TD
			7	57	8.1	23	0	(2001-06)		7	57	8.1	23	0		0	0	####	0	0
Buckhalter, Correll	(2001-06)																			0
Buckhalter, Correll  Lewis, Greg	(2001-06)		8	182	22.8	52	1	(2003-06)		8	182	22.8	52	1		0		####	0	
-	(2003-06)		8	182	8.0	8	0	(2003-06)		1	8	8.0	8	0		0	0	####	0	0
Lewis, Greg	(2003-06)		8 1 2	182 8 11	8.0 5.5	8					8		8			0	0		0	
Lewis, Greg Mahe, Reno	(2003-06)		8	182	8.0	8	0	(2003-06)		1	8	8.0	8	0 0 1		0	0	####	0	0
Lewis, Greg  Mahe, Reno Schobel, Matt	(2003-06) (2003-06) (2003-06)		8 1 2	182 8 11	8.0 5.5	8	0	(2003-06)		1	8	8.0	8	0		0	0 0	####	0	0

					C/	ARE	ER F	POST SEASON	STA	TIS	ГICS								
		PLAY	OFF PA	SSING C	AREER			PLAYOFF	PASSIN	G AS AN	I EAGLE				2006	POST	-SEAS	ON	
	Seasons	Att	Cmlp	Yds	LG	TD	INT	Seasons At	Cmlp	Yds	LG	TD	INT	Att	Cmlp	Yds	LG	TD	INT
Garcia, Jeff	(1999-2006)	117	71	757	76t	4	5	2006	0	0	0	0	0	0	0	0	0	0	0
McNabb, Donovan	(1999-2006)	419	249	2630	52	18	12	(1999-2006) 419	249	2630	52	18	12	0	0	0	0	0	0
		PLAY	OFF PUI	NTING C	AREER			PLAYOFF	PUNTIN	G AS AN	I EAGLE				2006	POST	SEAS(	ON	
	Seasons	No.	Yds.	Avg.	ТВ	IN	LG	Seasons No.	Yds.	Avg.	ТВ	IN	LG	No.	Yds.	Avg.	ТВ	IN	LG
Johnson, Dirk	(2002-06)	22	890	40.5	1	5	54	(2004-06) 22	890	40.5	1	5	54	0	0	####	0	0	0
																	0510		
		AYOFF		Yds.	IS CARE	ER LG	TD	PLAYOFF INTI		Yds.		GLE LG	TD			POST		LG	TD
Daukina Brian	Seasons						0	Seasons (4000 2000)					0		0	Yds.	####		
Dawkins, Brian  Trotter, Jeremiah	(1996-2006)		<u>4</u> 1	75 35	18.8 35.0	35 35	0	(1996-2006) (1998-2001, 2004-06)	<u>4</u> 1	75 35	18.8 35.0	35 35	0		0		<del>""""</del> ####	0	0
Trotter, Jeremian	(1998-2006)			- 33	33.0	33	0	(1998-2001, 2004-00)		33	33.0	33	0				<del>####</del>		
		PLAY	OFF SA	CKS C	AREER			PLAYOFF	SACKS	AS AN	EAGLE				2006	POST	-SEAS	ON	
	Seasons			No.		Yds.		Seasons		No.		Yds.				No.		Yds.	
Barber, Shawn	(1998-2006)			1.0		0		(2002, 2006)		0.0		0				0.0		0	
Dawkins, Brian	(1996-2006)			1.0		12		(1996-2006)		1.0		12				0.0		0	
Dawkins, Brian  Kearse, Jevon	(1996-2006)			4.0		12 39		(1996-2006) (2004-06)		1.0 2.0		12 25				0.0		0	
	,							,											
Kearse, Jevon	(1999-2006)			4.0		39		(2004-06)		2.0		25				0.0		0	
Kearse, Jevon Trotter, Jeremiah	(1999-2006) (1998-2006)			4.0 1.5		39 5.5		(2004-06) (1998-2001, 2004-06)		2.0		25 5.5				0.0		0	
Kearse, Jevon Trotter, Jeremiah	(1999-2006) (1998-2006) (2000-2006)	YOFF K		4.0 1.5 1.0	RNS CAF	39 5.5 11		(2004-06) (1998-2001, 2004-06)		2.0 1.5 1.0		25 5.5 11				0.0 0.0 0.0		0 0 0	
Kearse, Jevon Trotter, Jeremiah	(1999-2006) (1998-2006) (2000-2006) PLA' Seasons	YOFF K	No.	4.0 1.5 1.0 FRETURY	Avg.	39 5.5 11 REER LG	TD	(2004-06) (1998-2001, 2004-06) (2000-2006) PLAYOFF KICK Seasons	No.	2.0 1.5 1.0 TURNS /	Avg.	25 5.5 11 AGLE LG	TD		No.	0.0 0.0 0.0 Vds.	Avg.	0 0 0	TD
Kearse, Jevon Trotter, Jeremiah Walker, Darwin Hood, Roderick	(1999-2006) (1998-2006) (2000-2006) PLA' Seasons (2003-06)	YOFF K	<b>No.</b>	4.0 1.5 1.0 FRETUR Yds.	<b>Avg.</b> 21.7	39 5.5 11 REER LG 32	0	(2004-06) (1998-2001, 2004-06) (2000-2006) PLAYOFF KICK Seasons (2003-06)	<b>No.</b>	2.0 1.5 1.0 TURNS A Yds.	<b>Avg.</b> 21.7	25 5.5 11 AGLE LG 32	0		<b>No.</b>	0.0 0.0 0.0 0.0 <b>POST</b> <b>Yds.</b>	Avg.	0 0 0 0 <b>DN</b> <b>LG</b>	0
Kearse, Jevon Trotter, Jeremiah Walker, Darwin	(1999-2006) (1998-2006) (2000-2006) PLA' Seasons	YOFF K	No.	4.0 1.5 1.0 FRETURY	Avg.	39 5.5 11 REER LG		(2004-06) (1998-2001, 2004-06) (2000-2006) PLAYOFF KICK Seasons	No.	2.0 1.5 1.0 TURNS /	Avg.	25 5.5 11 AGLE LG			No.	0.0 0.0 0.0 0.0 <b>POST</b> <b>Yds.</b>	Avg.	0 0 0	
Kearse, Jevon Trotter, Jeremiah Walker, Darwin Hood, Roderick	(1999-2006) (1998-2006) (2000-2006) PLA' Seasons (2003-06) (2000-06)		No. 3 1	4.0 1.5 1.0 FRETUR Yds. 65	<b>Avg.</b> 21.7 9.0	39 5.5 11 REER LG 32 9	0	(2004-06) (1998-2001, 2004-06) (2000-2006) PLAYOFF KICK Seasons (2003-06) (2000-06)	No. 3	2.0 1.5 1.0 Yds. 65	<b>Avg.</b> 21.7 9.0	25 5.5 11 AGLE LG 32 9	0		<b>No.</b> 0	0.0 0.0 0.0 POST Yds. 0	Avg. #### ####	0 0 0 <b>DN</b> <b>LG</b> 0	0
Kearse, Jevon Trotter, Jeremiah Walker, Darwin Hood, Roderick	(1999-2006) (1998-2006) (2000-2006) PLA Seasons (2003-06) (2000-06)	AYOFF	No. 3	4.0 1.5 1.0 7 RETURN 65 9	Avg. 21.7 9.0	39 5.5 11 REER LG 32 9	0	(2004-06) (1998-2001, 2004-06) (2000-2006) PLAYOFF KICK Seasons (2003-06) (2000-06)	No. 3 1	2.0 1.5 1.0 Yds. 65 9	21.7 9.0	25 5.5 11 AGLE LG 32 9	0	No	0 0 2006	0.0 0.0 0.0 POST: Yds. 0	Avg. #### ####	0 0 0 0 <b>DN</b> <b>LG</b> 0	0 0
Kearse, Jevon Trotter, Jeremiah Walker, Darwin  Hood, Roderick Walker, Darwin	(1999-2006) (1998-2006) (2000-2006) PLA' Seasons (2003-06) (2000-06)	AYOFF No.	No. 3 1	4.0 1.5 1.0 FRETUR Yds. 65 9	21.7 9.0 S CARE Avg.	39 5.5 11 REER LG 32 9	0 0 TD	(2004-06) (1998-2001, 2004-06) (2000-2006)  PLAYOFF KICK Seasons (2003-06) (2000-06)  PLAYOFF PUR Seasons No	No. 3 1	2.0 1.5 1.0 TURNS / Yds. 65 9 RNS AS Yds.	21.7 9.0 3 AN EAG Avg.	25 5.5 11 AGLE LG 32 9	0	No.	0 0 2006	0.0 0.0 0.0 POST Yds. 0 0	Avg. #### #### -SEASO Avg.	0 0 0 0 <b>DN</b> <b>LG</b> 0	0 0 TD
Kearse, Jevon Trotter, Jeremiah Walker, Darwin Hood, Roderick	(1999-2006) (1998-2006) (2000-2006) PLA Seasons (2003-06) (2000-06)	AYOFF	No. 3 1 PUNT F	4.0 1.5 1.0 7 RETURN 65 9	Avg. 21.7 9.0	39 5.5 11 REER LG 32 9	0	(2004-06) (1998-2001, 2004-06) (2000-2006) PLAYOFF KICK Seasons (2003-06) (2000-06)	No. 3 1 IT RETU	2.0 1.5 1.0 Yds. 65 9	21.7 9.0	25 5.5 11 AGLE LG 32 9	0 0 <b>TD</b>		No. 0 0 2006 FC	0.0 0.0 0.0 POST Yds. 0 0	Avg. #### ####	0 0 0 0 <b>DN</b> <b>LG</b> 0	0 0

# Post-Season Records of Individual Active Players (includes all games their team played regardless of whether individual was active or not)

		2006	2005	2004	2002	2002	2001	2000	1000	1998	1007	1996	1995	1004	1993
14-10	Bartrum, Mike	Phi (0-0)	2005		<b>2003</b> Phi (1-1)	2002 Phi (1-1)	Phi (2-1)	Phi (1-1)	1999	NE (0-1)	<b>1997</b> NE (1-1)	NE (2-1)	GB (2-1)	1994	KC (2-1)
10-6	Runyan, Jon	Phi (0-0)			Phi (1-1)	Phi (1-1)		Phi (1-1)	Ten (3-1)	INL (U-1)	INL (1-1)	INL (2-1)	GB (2-1)		NC (2-1)
7-6	Dawkins, Brian	Phi (0-0)			Phi (1-1)	Phi (1-1)	1	Phi (1-1)	1611 (3-1)			Phi (0-1)			
7-5	Akers, David	Phi (0-0)			Phi (1-1)	Phi (1-1)	_ `	Phi (1-1)				1 111 (0-1)			
7-5	Kearse, Jevon	Phi (0-0)		Phi (2-1)	Ten (1-1)	Ten (1-1)	1 111 (2 1)		Ten (3-1)						
7-5	McNabb, Donovan	Phi (0-0)			Phi (1-1)		Phi (2-1)	Phi (1-1)	10.1 (0 1)						
7-5	Thomas, William	Phi (0-0)			Phi (1-1)	Phi (1-1)		Phi (1-1)							
7-5	Walker, Darwin	Phi (0-0)			Phi (1-1)			Phi (1-1)							
6-4	Buckhalter, Correll	Phi (0-0)			Phi (1-1)	Phi (1-1)	Phi (2-1)	()							
5-3	Trotter, Jeremiah	Phi (0-0)		Phi (2-1)	( /	( /	Phi (2-1)	Phi (1-1)							
4-3	Brown, Sheldon	Phi (0-0)			Phi (1-1)	Phi (1-1)	, ,								
4-3	Feeley, A.J.	Phi (0-0)			Phi (1-1)	Phi (1-1)	Phi (2-1)								
4-3	Jones, Dhani	Phi (0-0)		Phi (2-1)		NYG (0-1)		NYG (2-1)							
4-3	Lewis, Michael	Phi (0-0)		Phi (2-1)	Phi (1-1)	Phi (1-1)									
4-3	Sheppard, Lito	Phi (0-0)		Phi (2-1)	Phi (1-1)	Phi (1-1)									
4-3	Westbrook, Brian	Phi (0-0)		Phi (2-1)	Phi (1-1)	Phi (1-1)									
3-2	Hood, Roderick	Phi (0-0)		Phi (2-1)	Phi (1-1)										
3-2	Jackson, Jamaal	Phi (0-0)		Phi (2-1)	Phi (1-1)										
3-2	Johnson, Dirk	Phi (0-0)		Phi (2-1)	Phi (1-1)										
3-2	Lewis, Greg	Phi (0-0)			Phi (1-1)										
3-2	Mahe, Reno	Phi (0-0)		Phi (2-1)	Phi (1-1)										
3-2	McDougle, Jerome	Phi (0-0)			Phi (1-1)										
3-2	Mikell, Quintin	Phi (0-0)		Phi (2-1)	Phi (1-1)										
3-2	Rayburn, Sam	Phi (0-0)			Phi (1-1)										
3-2	Smith, L.J.	Phi (0-0)		Phi (2-1)	Phi (1-1)										
2-3	Barber, Shawn	Phi (0-0)				Phi (1-1)			Was (1-1)						
2-2	Thomas, Juqua	Phi (0-0)		DI: (0.4)	Ten (1-1)	Ten (1-1)									
2-1	Andrews, Shawn	Phi (0-0)		Phi (2-1)											
2-1 2-1	Perry, Bruce	Phi (0-0)	-	Phi (2-1)											
1-2	Tapeh, Thomas Garcia, Jeff	Phi (0-0) Phi (0-0)		Phi (2-1)		SF (1-1)	SF (0-1)								
1-1	Howard, Darren	Phi (0-0)				01 (1 1)	01 (0 1)	NO (1-1)							
0-2	James, Willam	Phi (0-0)	NYG (0-1)			NYG (0-1)		(1 1)							
0-1	Schobel, Matt		Cin (0-1)			(0.1)									
0-0	Avant, Jason	Phi (0-0)	( /												
0-0	Baskett, Hank	Phi (0-0)													
0-0	Bloom, Jeremy	Phi (0-0)													
0-0	Brown, Reggie	Phi (0-0)													
0-0	Bunkley, Brodrick	Phi (0-0)													
0-0	Cole, Nick	Phi (0-0)													
0-0	Cole, Trent	Phi (0-0)													
0-0	Considine, Sean	Phi (0-0)													
0-0	Daniels, Torrance	Phi (0-0)													
0-0	Davis, Jason	Phi (0-0)													
0-0	Dorenbos, Jon	Phi (0-0)			<u></u>										
0-0	Gaither, Omar	Phi (0-0)													
0-0	Gocong, Chris	Phi (0-0)													
0-0	Hanson, Joselio	Phi (0-0)													
0-0	Herremans, Todd	Phi (0-0) Phi (0-0)													
0-0	Jean-Gilles, Max Justice, Winston	Phi (0-0)													
0-0	McCot, Matt	Phi (0-0)													
0-0	McCoy, Pat	Phi (0-0)													
0-0	Moats, Ryan	Phi (0-0)													
0-0	Patterson, Mike	Phi (0-0)	<u> </u>												
0-0	Ramsey, LaJuan	Phi (0-0)													
0-0	Rodgers, Stefan	Phi (0-0)													
0-0	Roper, Dedrick	Phi (0-0)													
0-0	Stallworth, Donte	Phi (0-0)													
0-0	Young, Scott	Phi (0-0)													

# POST SEASON ACCOMPLISHMENTS

		Season		ard Rd.	Division			ionship		Bowl		sing		hing		iving		downs		
By The #s		Starts	Games		Games		Games		Games	Starts	300-yd	TD	100-yd	TD	100-yd	TD	Multi		Sacks	INTs
Akers, David	12	0	2	0	5	0	4	0	1	0								0		
Andrews, Shawn	0	0	0	0	0	0	0	0	0	0										
Avant, Jason	0	0	0	0	0	0	0	0	0	0			0	0	0	0	0	0		
Barber, Shawn	5	5	1	1	3	3	1	1	0	0									1.0	0
Baskett, Hank	0	0	0	0	0	0	0	0	0	0			0	0	0	0	0	0		
Brown, Reggie	0	0	0	0	0	0	0	0	0	0			0	0	0	0	0	0		
Brown, Sheldon	7	4	0	0	3	2	3	1	1	1								0	0.0	0
Buckhalter, Correll	5	0	1	0	2	0	2	0	0	0			0	1	0	0	0	1		
Bunkley, Brodrick	0	0	0	0	0	0	0	0	0	0									0.0	0
Cole, Nick	0	0	0	0	0	0	0	0	0	0										
Cole, Trent	0	0	0	0	0	0	0	0	0	0									0.0	0
Considine, Sean	0	0	0	0	0	0	0	0	0	0									0.0	0
Daniels, Torrance	0	0	0	0	0	0	0	0	0	0									0.0	0
Dawkins, Brian	13	13	3	3	5	5	4	4	1	1								0	1.0	4
Dorenbos, Jon	0	0	0	0	0	0	0	0	0	0										
Feeley, A.J.	0	0	0	0	0	0	0	0	0	0	0	0	0	0			0	0		
Gaither, Omar	0	0	0	0	0	0	0	0	0	0									0.0	0
Garcia, Jeff	3	3	2	2	1	1	0	0	0	0	1	4	0	1			1	5		
Hanson, Joselio	0	0	0	0	0	0	0	0	0	0									0.0	0
Herremans, Todd	0	0	0	0	0	0	0	0	0	0										
Hood, Roderick	5	1	0	0	2	1	2	0	1	0								0	0.0	0
Howard, Darren	2	2	1	1	1	1	0	0	0	0									0.0	0
Jackson, Jamaal	0	0	0	0	0	0	0	0	0	0										
James, Willam	1	1	1	1	0	0	0	0	0	0									0.0	0
Jean, Gilles, Max	0	0	0	0	0	0	0	0	0	0										
Johnson, Dirk	5	0	0	0	2	0	2	0	1	0								0		
Jones, Dhani	4	3	1	1	1	0	1	1	1	1										
Justice, Winston	0	0	0	0	0	0	0	0	0	0										
Lewis, Greg	5	1	0	0	2	1	2	0	1	0			0	0	0	1	0	1		
Lewis, Michael	7	5	0	0	3	2	3	2	1	1								0	0.0	0
Mahe, Reno	5	1	0	0	2	0	2	1	1	0			0	0	0	0	0	0		
McCoy, Matt	0	0	0	0	0	0	0	0	0	0									0.0	0
McCoy, Pat	0	0	0	0	0	0	0	0	0	0										
McDougle, Jerome	5	0	0	0	2	0	2	0	1	0								0	0.0	0
Mikell, Quintin	5	0	0	0	2	0	2	0	1	0								0	0.0	0
Moats, Ryan	0	0	0	0	0	0	0	0	0	0			0	0	0	0	0	0		
Patterson, Mike	0	0	0	0	0	0	0	0	0	0									0.0	0
Perry, Bruce	0	0	0	0	0	0	0	0	0	0			0	0	0	0	0	0		
Ramsey, LaJuan	0	0	0	0	0	0	0	0	0	0									0.0	0
Rayburn, Sam	5	0	0	0	2	0	2	0	1	0								0	0.0	0
Roper, Dedrick	0	0	0	0	0	0	0	0	0	0									0.0	0
Runyan, Jon	16	16	3	3	6	6	5	5	2	2										
Schobel, Matt	1	0	1	0	0	0	0	0	0	0			0	0	0	0	0	0		
Sheppard, Lito	5	3	0	0	2	1	2	1	1	1								0	0.0	0
Smith, L.J.	5	2	0	0	2	1	2	0	1	1			0	0	0	1	0	1		
Stallworth, Donte	0	0	0	0	0	0	0	0	0	0			0	0	0	0	0	0		
Tapeh, Thomas	0	0	0	0	0	0	0	0	0	0			0	0	0	0	0	0		_
Thomas, Juqua	2	0	1	0	1 -	0	0	0	0	0									0.0	0
Thomas, William	12	12	2	2	5	5	4	4	1	1								_		
Trotter, Jeremiah	8	8	2	2	3	3	2	2	1	1								0	1.5	1
Walker, Darwin	10	7	1	0	4	3	4	3	1	1			_	_	_	_	_	0	1.0	0
Westbrook, Brian	5	4	0	0	2	2	2	1	1	1			0	0	0	2	0	2		
Young, Scott	0	0	0	0	0	0	0	0	0	0	_	4	^	^	^			10	4.5	_
TEAM	158	91	22	16	63	37	53	26	20	12	1	4	0	2	0	4	1	10	4.5	5
Bartrum, Mike	17	0	4	0	6	0	5	0	2	0			0	0	0	0	0	0		
Bloom, Jeremy	0	0	0	0	0	0	0	0	0	0										
Davis, Jason	0	0	0	0	0	0	0	0	0	0										
Gocong, Chris	0	0	0	0	0	0	0	0	0	0										
Kearse, Jevon	12	10	2	2	5	4	3	2	2	2								0	4.0	0
McNabb, Donovan	12	12	2	2	5	5	4	4	1	1	1	18	1	3			8	21		
Rodgers, Stefan	0	0	0	0	0	0	0	0	0	0										